SPEECH PERCEPTION AS A COGNITIVE PROCESS:

THE INTERACTIVE ACTIVATION MODEL

Jeffrey L. Elman James L. McClelland



INSTITUTE FOR COGNITIVE SCIENCE

UNIVERSITY OF CALIFORNIA, SAN DIEGO

LA JOLLA, CALIFORNIA 92093

This research was conducted under Contract N00014-82-C-0374, NR 667-483 with the Personnel and Training Research Programs of the Office of Naval Research. Additional support came from grants from the National Science Foundation to Jeffrey L. Elman (BNS 79-01670) and to James L. McClelland (BNS 79-24062); an N.I.H. Career Development Award to James L. McClelland (MH 00385-02); and a grant from the Systems Development Foundation to the Institute for Cognitive Science at U.C.S.D. This support is gratefully acknowledged.

The views and conclusions contained in this document are those of the author and should not be interpreted as necessarily representing the official policies, either expressed or implied, of the sponsoring agencies. Approved for public release, distribution unlimited. Reproduction in whole or in part is permitted for any purpose of the United States Government.

UNCLASSIFIED

SECURITY CLASSIFICATION OF THIS PAGE (When Data Entered)

REPORT DOCUMENTATION PAGE		READ INSTRUCTIONS
1. REPORT NUMBER	2. GOVT ACCESSION NO.	BEFORE COMPLETING FORM 3. RECIPIENT'S CATALOG NUMBER
ONR-1		
4. TITLE (and Subtitle)	• <u>+</u> • • • • • • • • • • • • • • • • • • •	5. TYPE OF REPORT & PERIOD COVERED
Speech Perception as a Cognitive Process: The Interactive Activation Model		Technical Report
		6. PERFORMING ORG. REPORT NUMBER
		ICS - 8302
		8. CONTRACT OR GRANT NUMBER(8)
Jeffrey L. Elman, James L. McClelland		M00014-82-C-0374
9. PERFORMING ORGANIZATION NAME AND ADDRESS Center for Research in Language		10. PROGRAM ELEMENT, PROJECT, TASK AREA & WORK UNIT NUMBERS
University of California, San Diego		
La Jolla, California 92093		NR 667-483
11. CONTROLLING OFFICE NAME AND ADDRESS Personnel and Training Research Programs Office of Naval Research (Code 458) Arlington, Virginia 22217		12. REPORT DATE
		April, 1983
		13. NUMBER OF PAGES 47
14. MONITORING AGENCY NAME & ADDRESS(if different from Controlling Office)		15. SECURITY CLASS. (of this report)
		Unclassified
		154. DECLASSIFICATION/DOWNGRADING SCHEDULE
		SCHEDULE
16. DISTRIBUTION STATEMENT (of this Report)		
Approved for public release; distribution unlimited.		
17. DISTRIBUTION STATEMENT (of the abstract entered in Block 20, if different from Report)		
		·
18. SUPPLEMENTARY NOTES		
Additional support came from grants from the National Science Foundation to Jeffrey L. Elman (BNS 79-01670) and to James C. McClelland (BNS 79-24062); an N.I.H. Career Development Award to James L. McClelland (MH00385-02); and		
a grant from the Systems Development Foundation to the I.C.S. at U.C.S.D. 19. KEY WORDS (Continue on reverse side if necessary and identify by block number)		
Interactive activation models; neural models; speech perception; speech recognition; natural language understanding; TRACE model; COHORT model.		
20. ABSTRACT (Continue on reverse side if necessary and identify by block number)		
OVER		
EODM		

UNCLASSIFIED SECURITY CLASSIFICATION OF THIS PAGE (When Data Entered)

UNCLASSIFIED

SECURITY CLASSIFICATION OF THIS PAGE (When Data Entered)

ABSTRACT

In this paper we describe several attempts to model speech perception in terms of a processing system in which knowledge and processing is distributed over large numbers of highly interactive -- but computationally primitive -- elements, all working in parallel to jointly determine the result of the perceptual process. We begin by discussing the properties of speech which we feel demand a parallel interactive processing system, and then review previous attempts to model speech perception, both psycholinguistic and machine-based. We then present the results of a computer simulation of one version of an interactive activation model of speech, based loosely on Marslen-Wilson's COHORT model. One virtue of the model are that it is capable of word recognition and phonemic restoration without depending on preliminary segmentation of the input into phonemes. However, this version of the model has several deficiencies -- among them are excessive sensitivity to speech rate and excessive dependence on accurate information about the beginnings of words. To address some of these deficiencies, we describe an alternative called the TRACE model. In this version of the model, interactive activation processes take place within a structure which serves as a dynamic working memory. This structure permits the model to capture contextual influences in which the perception of a portion of the input stream is influenced by what follows it as well as what preceeds it in the speech signal.

S/N 0102- LF- 014- 6601

UNCLASSIFIED SECURITY CLASSIFICATION OF THIS PAGE(When Date Entered)

Speech Perception as a Cognitive Process: The Interactive Activation Model

Jeffrey L. Elman James L. McClelland University of California, San Diego

This report will appear in N. Lass (Ed.), Speech and Language, Vol. 10. Vol. 10. New York: Academic Press. Approved for public release; distribution unlimited.

Approved for public release; distribution unlimited.

This research was conducted under Contract N00014-82-C-0374, NR 667-483 with the Personnel and Training Research Programs of the Office of Naval Research. Additional support came from grants from the National Science Foundation to Jeffrey L. Elman (BNS 79-01670) and to James L. McClelland (BNS 79-24062); an N.I.H. Career Development Award to James L. McClelland (MH 00385-02); and a grant from the Systems Development Foundation to the Institute for Cognitive Sciences at U.C.S.D. This support is gratefully acknowledged. Requests for reprints should be sent to Jeffrey L. Elman, Department of Linguistics C-008; University of California, San Diego; La Jolla, California 92093.

Eiman & McClelland

INTRODUCTION: Interactive Activation Models

Interactive activation in speech perception February 21, 1983 Elman & McClelland

Researchers who have attempted to understand higher-level mental processes have often assumed that an appropriate analogy to the organization of these processes in the human mind was the high-speed digital computer. However, it is a striking fact that computers are virtually incapable of handling the routine mental feats of perception, language comprehension, and memory retrieval which we as humans take so much for granted. This difficulty is especially apparent in the case of machine-based speech recognition systems.

Recently a new way of thinking about the kind of processing system in which these processes take place has begun to attract the attention of a number of Investigators. Instead of thinking of the cognitive system as a single high-speed processor capable of arbitrarily complex sequences of operations, scientists in many branches of cognitive science are beginning to think in terms of alternative approaches. Although the details vary from model to model, these models usually assume that information processing takes place in a system containing very large numbers of highly interconnected units, each of about the order of complexity of a neuron. That is, each unit accumulates excitatory and inhibitory inputs from other units and sends such signals to others on the basis of a fairly simple (though usually non-linear) function of its inputs, and adjusts its interconnections with other units to be more or less responsive to particular inputs in the future. Such models may be called interactive activation models because processing takes place in them through the interaction of large numbers of units of varying degrees of activation. In such a system, a representation is a pattern of activity distributed over the units in the system and the pattern of strengths of the interconnections between the units. Processing amounts to the unfolding of such a representation in time through excitatory and inhibitory interactions and changes in the strengths of the interconnections. The interactive activation model of reading (McClelland and Rumelhart, 1981; Rumelhart and McClelland, 1982) is one example of this approach; a thorough survey of recent developments in this field is available in Hinton and Anderson (1981).

In this chapter we will discuss research currently in progress in our laboratory at the University of California, San Diego. The goal of this work is to model speech perception as an interactive activation process. Research over the past several decades has made it abundantly clear that the speech signal is extremely complex and rich in detail. It is also clear from perceptual studies that human listeners appear able to deal with this complexity and to attend to the detail in

ways which are difficult to account for using traditional approaches. It is our belief that interactive activation models may provide exactly the sort of computational framework which is needed to perceive speech. While we make no claims about the neural basis for our model, we do feel that the model is far more consistent with what is known about the functional neurophysiology of the human brain than is the van Neumann machine.

The chapter is organized in the following manner. We begin by reviewing relevant facts about speech acoustics and speech perception. Our purpose is to demonstrate the nature of the problem. We then consider several previous attempts to model the perception of speech, and argue that these attempts-when they are considered in any detail--fail to account for the observed phenomena. Next we turn to our modeling efforts. We describe an early version of the model, and present the results of several studies involving a computer simulation of the model. Then, we consider shortcomings of this version of the model. Finally, we describe an alternative formulation which is currently being developed.

THE PROBLEM OF SPEECH PERCEPTION

There has been a great deal of research on the perception of speech over the past several decades. This research has succeeded in demonstrating the magnitude of the problem facing any attempt to model the process by which humans perceive speech. At the same time, important cues about the nature of the process have been revealed. In this section we review these two aspects of what has been learned about the problem.

Why Speech Perception is Difficult

* The segmentation problem. There has been considerable debate about what the 'units' of speech perception are. Various researchers have advanced arguments in favor of diphones (Klatt, 1980), phonemes (Pisoni, 1981), demisyllables (Fujimura & Lovins, 1978), context-sensitive allophones (Wickelgren, 1969), syllables (Studdert-Kennedy, 1976), among others, as basic units in perception. Regardless of which of these proposals one favors, it nonetheless seems clear that at various levels of processing there exist *some* kind(s) of unit which have been extracted from the speech signal. (This conclusion appears necessary if one assumes a generative capacity in speech perception.) It is therefore usually assumed that an important and appropriate task for speech analysis is somehow to segment the speech input--to draw lines separating the units.

The problem is that whatever the units of perception are, their boundaries are rarely evident in the signal (Zue & Schwartz, 1980). The information which specifies a particular phoneme is "encoded" in a stretch of speech much larger than that which we would normally say actually represents the phoneme (Liberman, Cooper, Shankweiler, & Studdert-Kennedy, 1967). It may be impossible to say where one phoneme (or demisyllable, or word, etc.) ends and the next begins.

As a consequence, most systems begin to process an utterance by attempting what is usually an extremely errorful task. These errors give rise to further errors at later stages. A number of strategies have evolved with the sole purpose of recovering from initial mistakes in segmentation (e.g., the "segment lattice" approach adopted by BBN's HWIM system, Bolt, Beranek, & Newman, 1976).

We also feel that there are units of speech perception. However, it is our belief that an adequate model of speech perception will be able to accomplish the apparently paradoxical task of retrieving these units without ever explicitly segmenting the input.

Coarticulatory effects. The production of a given sound is greatly affected by the sounds which surround it. This phenomenon is termed coarticulation. As an example, consider the manner in which the velar stop [g] is produced in the words

gap vs. geese. In the latter word, the place of oral closure is moved forward along the velum in anticipation of the front vowel [i]. Similar effects have been noted for anticipatory rounding (compare the [s] in *stew* with the [s] in *steal*), for nasalization (e.g., the [a] in *can't* vs. *cat*), and for velarization (e.g., the [n] in *tank* vs. *tenth*), to name but a few. Coarticulation can also result in the addition of sounds (consider the intrusive [t] in the pronunciation of *tense* as [tents].

We have already noted how coarticulation may make it difficult to locate boundaries between segments. Another problem arises as well. This high degree of context-dependence renders the acoustic correlates of speech sounds highly variable. Remarkably, listeners rarely misperceive speech in the way we might expect from this variability. Instead they seem able to adjust their perceptions to compensate for context. Thus, researchers have routinely found that listeners compensate for coarticulatory effects. A few examples of this phenomenon follow:

* There is a tendency in the production of vowels for speakers to "undershoot" the target formant frequencies for the vowel (Lindblom, 1963). Thus, the possibility arises that the same formant pattern may signal one vowel in the context of a bilabial consonant and another vowel in the context of a palatal. Listeners have been found to adjust their perceptions accordingly such that their perception correlates with an extrapolated formant target, rather than the formant values actually attained (Lindblom & Studdert-Kennedy, 1967). Oddly, it has been reported that vowels in such contexts are perceived even more accurately than vowels in isolation (Strange, Verbrugge, & Shankweiler, 1976; Verbrugge, Shankweiler, & Fowler, 1976).

* The distinction between [s] and [š] is based in part on the frequency spectrum of the frication (Harris, 1958; Strevens, 1960), such that when energy is concentrated in regions about 4kHz an [s] is heard. When there is considerable energy below this boundary, an [š] is heard. However, it is possible for the spectra of both these fricatives to be lowered due to coarticulation with a following rounded vowel. When this occurs, the perceptual boundary appears to shift. Thus, the same spectrum will be perceived as an [s] in one case, and as an [š] in the other, depending on which vowel follows (Mann & Repp, 1980). A preceding vowel has a similar though smaller effect (Hasegawa, 1976)

* Ohman (1966) has demonstrated instances of vowel coarticulation across a consonant. (That is, where the formant trajectories of the first vowel in a VCV sequence are affected by the non-adjacent second vowel, despite the intervention of a consonant.) In a series of experiments in which such stimuli were cross-spliced, Martin and Bunnell (1981) were able to show that listeners are sensitive to such distal coarticulatory effects.

* Repp and Mann (1981a, 1981b) have reported generally higher F3 and F4 onset frequencies for stops following [s] as compared with stops which follow [š]. Parallel perceptual studies revealed that listeners' perceptions varied in a way which was consistent with such coarticulatory influences.

* The identical burst of noise can cue perception of stops at different places of articulation. A noise burst centered at 1440 Hz followed by steady state formants appropriate to the vowels [i], [a], or [u] will be perceived as [p], [k], or [p], respectively (Liberman, Delattre, & Cooper, 1952). Presumably this reflects the manner in which the vocal tract resonances which give rise to the stop burst are affected during production by the following vowel (Zue, 1976).

* The formant transitions of stop consonants vary with preceding liquids ([r] and [I]) in a way which is compensated for by listeners' perceptions (Mann, 1980). Given a sound which is intermediate between [g] and [d], listeners are more likely to report hearing a [g] when it is preceded by [I] than by [r].

In the above examples, it is hard to be sure what the nature of the relation is between production and perception. Are listeners accommodating their perception to production dependencies? Or do speakers modify production to take into account peculariaties of the perceptual system? Whatever the answer, both the production and the perception of speech involve complex interactions, and these interactions tend to be mirrored in the other modality.

Feature dependencies. We have just seen that the manner in which a feature or segment is interpreted frequently depends on the sounds which surround it; this is what Jakobson (1968) would have called a *syntagmatic* relation. Another factor which must be taken into consideration in analyzing features is what other features co-occur in the same segment. Features may be realized in different ways, depending on what other features are present.

If a speaker is asked to produce two vowels with equal duration, amplitude, and fundamental frequency (FO), and one has a low tongue position (such as [a]) and the other has a high tongue position (e.g., [i]) the [a] will generally be longer, louder, and have a lower FO than the [i] (Peterson & Barney, 1952). This production dependency is mirrored by listeners' perceptual behavior. Despite physical differences in duration, amplitude, and and FO, the vowels produced in the above manner are perceived as identical with regard to these dimensions (Chuang & Wang, 1978). Another example of such an effect may be found in the relationship between the place of articulation and voicing of a stop. The perceptual threshold for voicing shifts along the VOT continuum as a function of place, mirroring a change which occurs in production.

In both these examples, the interaction is between feature and intrasegmental context, rather than between feature and trans-segmental context.

Trading relations. A single articulatory event may give rise to multiple acoustic cues. This is the case with voicing in initial stops. In articulatory terms, voicing is indicated by the magnitude of (VOT). VOT refers to the temporal offset between onset of glottal pulsing and the release of the stop. This apparently simple event has complex acoustic consequences. Among other cues, the following

provide evidence for the VOT: (1) presence or absence of first formant (F1 cutback), (2) voiced transition duration, (3) onset frequency of F1, (4) amplitude of burst, and (5) F0 onset contour. Lisker (1957, 1978) has provided an even more extensive catalogue of cues which are available for determing the voicing of stops in intervocalic position.

In cases such as the above, where multiple cues are associated with a phonetic distinction, these cues exhibit what have been called "trading relations" (see Repp, 1981, for review). Presence of one of the cues in greater strength may compensate for absence or weakness of another cue. Such perceptual dependencies have been noted for the cues which signal place and manner of articulation in stops (Miller & Eimas, 1977; Oden & Massaro, 1978; Massaro & Oden, 1980a,b; Alfonso, 1981), voicing in fricatives (Derr & Massaro, 1980; Massaro & Cohen, 1976); the fricative/affricate distinction (Repp, Liberman, Eccardt, & Pesetsky, 1978), among many others.

As is the case with contextually governed dependencies, the net effect of trading relations is that the value of a given cue can not be known absolutely. The listener must integrate across all the cues which are available to signal a phonetic distinction; the significance of any given cue interacts with the other cues which are present.

Rate dependencies. The rate of speech normally may vary over the duration of a single utterance, as well as across utterances. The changes in rate affect the dynamics of the speech signal in a complex manner. In general, speech is compressed at higher rates of speech, but some segments (vowels, for example) are compressed relatively more than others (stops). Furthermore, the boundaries between phonetic distinctions may change as a function of rate (see Miller, 1981 for an excellent review of this literature).

One of the cues which distinguishes the stop in [ba] from the glide in [wa] is the duration of the consonantal transition. At a medium rate of speech a transition of less than approximately 50 ms. causes listeners to perceive stops. (Liberman, Delattre, Gerstman, & Cooper, 1956). Longer durations signal glides (but at very long durations the transitions indicate a vowel). The location of this boundary is affected by rate changes; it shifts to shorter values at faster rates (Minifie, Kuhl, & Stecher, 1976; Miller & Liberman, 1979).

A large number of other important distinctions are affected by the rate of speech. These include voicing (Summerfield, 1974), vowel quality (Lindblom & Studdert-Kennedy, 1967; Verbrugge & Shankweiler, 1977), fricative vs. affricate (although these findings are somewhat paradoxical, Dorman, Raphael, & Liberman, 1976).

Phonological effects. In addition to the above sources of variability in the speech signal, consider the following phenomena.

In English, voiceless stop consonants are produced with aspiration in syllable-initial position (as in $[p^n]$) but not when they follow an [s] (as in [sp]). In many environments, a sequence of an alveolar stop followed by a palatal glide is replaced by an alveolar palatal affricate, so that *did you* is pronounced as [dIJu]. Also in many dialects of American (but not British) English, voiceless alveolar stops are 'flapped' intervocalically following a stressed vowel (*pretty* being pronounced as [prIDi]). Some phonological processes may delete segments or even entire syllables; vowels in unstressed syllables may thus be either "reduced" or deleted altogether, as in *policeman* [plismən].

The above examples illustrate *phonological processes*. These operate when certain sounds appear in specific environments. In many respects, they look like the contextually-governed and coarticulatory effects described above (and at times the distinction is in fact not clear). Phonological changes are relatively high-level. That is, they are often (although not always) under speaker control. The pronunciation of *pretty* as [prIDi] is typical of rapid conversational speech, but if a speaker is asked to pronounce the word very slowly emphasizing the separate syllables, he or she will say [prI-t^hi]. Many times these processes are entirely optional; this is generally the case with deletion rules. Other phonological rules (e.g., allophonic rules) are usually obligatory. This is true of syllable-initial voiceless stop aspiration.

Phonological rules vary across languages and even across dialects and speech styles of the same language. They represent an important source of knowledge listeners have about their language. It is clear that the successful perception of speech relies heavily on phonological knowledge.

* * * * *

These are but a few of the difficulties which are presented to speech perceivers. It should be evident that the task of the listener is far from trivial. There are several points which are worth making explicit before proceeding.

First, the observations above lead us to the following generalization. There are an extremely large number of factors which converge during the production of speech. These factors interact in complex ways. Any given sound can be considered to lie at the nexus of these factors, and to reflect their interaction. The process of perception must somehow be adapted to unraveling these interactions.

Second, as variable as the speech signal is, that variability is lawful. Some models of speech perception and most speech recognition systems tend to view the speech signal as a highly degraded input with a low signal/noise ratio. This is an unfortunate conclusion. The variability is more properly regarded as the result of the parallel transmission of information. This parallel transmission provides a high degree of redundancy. The signal is accordingly complex, but--if it is

analyzed correctly--it is also extremely robust. This leads to the next conclusion.

Third, rather than searching for acoustic invariance (either through reanalysis of the signal or proliferation of context-sensitive units) we might do better to look for ways in which to take advantage of the rule-governed variability. We maintain that the difficulty which speech perception presents is not how to reconstruct an impoverished signal; it is how to cope with the tremendous amount of information which is available, but which is (to use the term proposed by Liberman et al., 1967) highly encoded. The problem is lack of a suitable computational framework.

Clues About the Nature of the Process

The facts reviewed above provide important constraints on models of speech perception. That is, any successful model will need to account of those phenomena in an explicit way. In addition, the following additional facts should be accounted for in any model of speech perception.

High-level knowledge interacts with low-level decisions. Decisions about the acoustic/phonetic identify of segments are usually considered to be lowlevel. Decisions about questions such as "What word am I hearing?" or "What clause does this word belong to?" or "What are the pragmatic properties of this utterance?" are thought of as high-level. In many other models of speech perception, these decisions are answered at separate stages in the process, and these stages interact minimally and often only indirectly; at best, the interactions are bottom-up. Acoustic/phonetic decisions may supply information for determining word identity, but word identification has little to do with acoustic/phonetic processing.

We know now, however, that speech perception involves extensive interactions between levels of processing, and that top-down effects are as significant as bottom-up effects.

For instance, Ganong (1980) has demonstrated that the lexical identity of a stimulus can affect the decision about whether a stop consonant is voiced or voiceless. Ganong found that, given a continuum of stimuli which ranged perceptually from gift to kift, the voiced/voiceless boundary of his subjects was displaced toward the voiced end, compared with similar decisions involving stimuli along a giss - kiss continuum. The low-level decision regarding voicing thus interacted with the high-level lexical decision.

In a similar vein, Isenberg, Walker, Ryder, & Schweickert (1980) found that the perception of a consonant as being a stop or a fricative interacted with pragmatic aspects of the sentence in which it occurred. In one of the experiments reported by Isenberg et al., subjects heard two sentence frames: / like _____ joke and I like _____drive. The target slot contained a stimulus which was drawn from a

8

to - the continuum (actually realized as $[t\bar{\vartheta}] - [\delta\bar{\vartheta}]$, with successive attenuation of the amplitude of the burst + aspiration interval cueing the stop/fricative distinction). For both frames to as well as the result in grammatical sentences. However, joke is more often used as a noun, whereas drive occurs more often as a verb. Listeners tended to hear the consonant in the way which favored the pragmatically plausible interpretation of the utterance. This was reflected as a shift in the phoneme boundary toward the [t] end of the continuum for the *l like* ______ joke items, and toward the [ð] end for the *l like* ______drive items.

The role of phonological knowledge in perception has been illustrated in an experiment by Massaro and Cohen (1980). Listeners were asked to identify sounds from a [li]-[ri] continuum (where stimuli differed as to the onset frequency of F3). The syllables were placed after each of four different consonants; some of the resulting sequences were phonotactically permissible in English but others were not. Massaro and Cohen found that the boundary between [l] and [r] varied as a function of the preceding consonant. Listeners tended to perceive [1], for example, when it was preceeded by an [s], since [#sl] is a legal sequence in English but [#sr] is not. On the other hand, [r] was favored over [l] when it followed [t] since English permits [#tr] but not [#tl].

Syntactic decisions also interact with acoustic/phonetic processes. Cooper and his colleagues (Cooper, 1980; Cooper, Paccia, & Lapointe, 1978; Cooper & Paccia-Cooper, 1980) have reported a number of instances in which rather subtle aspects of the speech signal appear to be affected by syntactic properties of the utterance. These include adjustments in the fundamental frequency, duration, and the blocking of phonological rules across certain syntactic boundaries. While these studies are concerned primarily with aspects of production, we might surmise from previous cases where perception mirrors production that listeners take advantage of such cues in perceiving speech.

Not only the accuracy, but also the speed of making low-level decisions about speech, is influenced by higher-level factors. Experimental support for this view is provided by data reported by Marslen-Wilson and Welsh (1978). In their study subjects were asked to shadow various types of sentences. Some of the utterances consisted of syntactically and semantically well-formed sentences. Other utterances were syntactically correct but semantically anomolous. A third class of utterances was both syntactically and semantically ungrammatical. Marslen-Wilson and Welsh found that shadowing latencies varied with the type of utterance. Subjects shadowed the syntactically and semantically well-formed prose most quickly. Syntactically correct but meaningless utterances were shadowed less well. Random sequences of words were shadowed most poorly of all. These results indicate that even when acoustic/phonetic analysis is possible in the absence of higher-level information, this analysis--at least as required for purposes of shadowing--seems to be aided by syntactic and semantic support.

A final example of how high-level knowledge interacts with low-level decisions comes from a study by Elman, Diehl, & Buchwald (1977). This study illustrates how phonetic categorization depends on language context ("What

language am I listening to?"). Elman et al. constructed stimulus tapes which contained a number of naturally produced one-syllable items which followed a precursor sentence. Among the items were the nonsense syllables [ba] or [pa], chosen so that several syllables had stop VOT values ranging from 0 ms. to 40 ms. (in addition to others with more extreme values).

Two tapes were prepared and presented to subjects who were bilingual in Spanish and English. On one of the tapes, the precursor sentence was "Write the word..."; the the other tape contained the Spanish translation of the same sentence. Both tapes contained the same [ba] and [pa] nonsense stimuli. Subjects listened to both tapes; for the Spanish tape in which all experimental materials and instructions were in Spanish; the English tape was heard in an English context.

The result was that subjects' perceptions of the same [ba]/[pa] stimuli varied as a function of context. In the Spanish condition, the phoneme boundary was located in a region appropriate to Spanish (i.e., near 0 ms.) while in the English condition the boundary was correct for English (near 30 ms.).

One of the useful lessons of this experiment comes from a comparison of the results with previous attempts to induce perceptual shifts in bilinguals. Earlier studies had failed to obtain such language-dependent shifts in phoneme boundary (even though bilinguals have been found to exhibit such shifts in production). Elman et al. suggested that the previous failures were due to inadequate procedures for establishing language context. These included a mismatch between context (natural speech) and experimental stimuli (synthetic speech). Contextual variables may be potent forces in perception, but the conditions under which the interactions occur may also be very precisely and narrowly defined.

Reliance on lexical constraints. Even in the absence of syntactic or semantic structure, lexical constraints exert a powerful influence on perception; words are more perceptible than nonwords (Rubin, Turvey, & VanGelder, 1976). Indeed, this word advantage is so strong that listeners may even perceive missing phonemes as present, provided the result yields a real word (Warren, 1970; Samuel, 1979). Samuel (1980) has shown that if a missing phoneme could be restored in several ways (e.g., *le_ion* could be restored either as *legion* or *lesion*), then restoration does not occur.

Speech perception occurs rapidly and in one pass. In our view, an extremely important fact about human speech perception is that it occurs in one pass and in real time. Marslen-Wilson (1975) has shown that speakers are able to shadow (repeat) prose at very short latencies (e.g., 250 ms., roughly equal to a one syllable delay). In many cases, listeners are able to recognize and begin producing a word before it has been completed. This is especially true once a portion of a word has been heard which is sufficient to uniquely determine the identity of the word. This ability of humans to process in real time stands in stark contrast to machine-based recognition systems.

Context effects get stronger toward the ends of words. Word endings appear to be more susceptible to top-down effects than word endings. Put differently, listeners appear to rely on the acoustic input less and less as more of a word is heard.

Marslen-Wilson and Welsh (1978) found that when subjects were asked to shadow prose in which errors occurred at various locations in words, the subjects tended to restore (i.e., correct) the error more often when the error occurred in the third syllable of a word (53%) than in the first syllable (45%). Cole, Jakimik, & Cooper (1978) have reported similar findings. On the other hand, if the task is changed to *error detection*, as in a study by Cole and Jakimik (1978), and we measure reaction time, we find that subjects detect errors faster in final syllables than in initial syllables.

Both sets of results are compatible with the assumption that word perception involves a narrowing of possible candidates, As the beginning of a word is heard, there may be many possibilities as to what could follow. Lack of a lexical bias would lead subjects to repeat what they hear exactly. They would also be slower in detecting errors, since they would not yet know what word was intended. As more of the word is heard, the candidates for word recognition are narrowed. In many cases, a single possibility will emerge before the end of the word has been presented. This knowledge interacts with the perceptual process so that less bottom-up information is required to confirm that the expected word was heard. In some cases, even errors may be missed. At the same time, when errors are detected, detection latency will be relatively fast. This is because the listener now knows what the intended word was.

PREVIOUS MODELS OF SPEECH PERCEPTION

One can distinguish two general classes of models of speech perception which have been proposed. On the one hand we find models which claim to have some psycholinguistic validity, but which are rarely specified in detail. And on the other hand are machine-based speech understanding systems; these are necessarily more explicit but do not usually claim to be psychological valid.

Psycholinguistic models. Most of the psycholinguistic models lack the kind of detail which would make it possible to test them empirically. It would be difficult, for example, to develop a computer simulation in order to see how the models would work given real speech input.

Some of the models do attempt to provide answers to the problems mentioned in the previous section. Massaro and his colleagues (Massaro & Oden, 1980a, 1980b; Oden & Massaro, 1978; Massaro & Cohen, 1977) have recognized the significance of interactions between features in speech perception. They propose that, while acoustic cues are perceived independently from one another, these cues are integrated and matched against a *propositional prototype* for each speech sound. The matching procedure involves the use of *fuzzy logic* (Zadeh, 1972). In this way their model expresses the generalization that features frequently exhibit "trading relations" with one another. The model is one of the few to be formulated in quantitative terms, and provides a good fit to the data Massaro and his co-workers have collected. However, while we value the descriptive contribution of this approach, it fails to provide an adequate statement of the mechanisms required for perception to occur.

Cole and Jakimik (1978, 1980) have also addressed many of the same concerns which have been identified here. Among other problems, they note the difficulty of segmentation, the fact that perception is sensitive to the position within a word, and that context plays an important role in speech perception. Unfortunately, their observations--while insightful and well-substantiated--have not yet led to what might be considered a real model of how the speech perceiver solves these problems.

The approach with which we find ourselves in greatest sympathy is that taken by Marslen-Wilson (Marslen-Wilson, 1975, 1980; Marslen-Wilson & Tyler, 1975; Marslen-Wilson & Welsh, 1978). Marslen-Wilson has described a model which is similar in spirit to Morton's (1979) *logogen* model and which emphasizes the parallel and interactive nature of speech perception.

In Marslen-Wilson's model, words are represented by active entities which look much like logogens. Each word element is a type of evidence-gathering entity; it searches the input for indications that it is present. These elements differ from logogens in that they are able to respond actively to mismatches in the signal. Thus, while a large class of word elements might become active at the beginning of an input, as that input continues many of the words will be

disconfirmed and will remove themselves from the pool of word candidates. Eventually only a single word will remain. At this point the word is perceived. Marslen-Wilson's basic approach is attractive because it accounts for many aspects of speech perception which suggest that processing is carried out in parallel. While the model is vague or fails to address a number of important issues, it is attractive enough so that we have used it as the basis for our initial attempt to build an interactive model of speech perception. We will have more to say about this model presently.

A number of other speech perception models have been proposed, including those of Pisoni & Sawusch (1975), Cooper (1979), Liberman, Cooper, Harris, & MacNeilage (1962), and Halle & Stevens (1964), and many of these proposals provide partial solutions to the problem. For instance, while there are serious difficulties with a strong formulation of the Motor Theory of Speech Perception (Liberman et al., 1962), this theory has focused attention on an important fact. Many of the phenomena which are observed in an acoustic analysis of speech appear to be puzzling or arbitrary until one understands their articulatory foundation. There is good reason to believe that speech perception involves--if not necessarily (MacNeilage, Rootes, & Chase, 1967) at least preferably--implicit knowledge of the mapping between articulation and sound. It may well be, as some have suggested (Studdert-Kennedy, 1982) that speech perception is best understood as *event perception*, that event being speech production.

Despite insights such as these, we feel that previous models of speech perception have serious deficiencies.

First, these models are almost never formulated with sufficient detail that one can make testable predictions from them. Second, many of them simply fail to address certain critical problems. For example, few models provide any account for how the units of speech (be they phonemes, morphemes, or words) are identified given input in which unit boundaries are almost never present. Nor do most models explain how listeners are able to unravel the encoding caused by coarticulation.

While we find the greatest agreement with Marslen-Wilson's approach, there are a number of significant questions his model leaves unanswered. (1) How do the word elements know when they match the input? The failure of many machine-based speech recognition systems indicates this is far from trivial problem. (2) Do word elements have internal structure? Do they encode phonemes and morphemes? (3) How is serial order (of words, phonemes, morphemes, etc.) represented? (4) How do we recognize nonwords? Must we posit a separate mechanism, or is there some way in which the same mechanism can be used to perceive both words and nonwords? (5) How is multi-word input perceived? What happens when the input may be parsed in several ways, either as one long word or several smaller words (e.g., *sell ya light* vs. *cellulite*)? These are all important questions which are not addressed.

Machine-based models. It might seem unfair to evaluate machine-based speech recognition systems as models of speech perception, since most of them do not purport to be such. But as Norman (1980) has remarked in this context, "nothing succeeds like success." The perceived success of several of the speech understanding systems to grow out of the ARPA Speech Understanding Research project (see Klatt, 1977, for review), has had a profound influence on the field of human speech perception. As a result, several recent models have been proposed (e.g., Klatt, 1980; Newell, 1980) which do claim to model human speech perception, and whose use of pre-compiled knowledge and table look-up is explicitly justified by the success of the machine-based models. For these reasons, we think the machine-based systems must be considered seriously as models of human speech perception.

The two best known attempts at machine recognition of speech are HEAR-SAY and HARPY.

HEARSAY (Erman & Lesser, 1980; Carnegie-Mellon, 1977) was the more explicitly psychologically-oriented of the two systems. HEARSAY proposed several computationally distinct knowledge sources, each of which could operate on the same structured data base representing hypotheses about the contents of a temporal window of speech. Each knowledge source was supposed to work in parallel with the others, taking information from a central "blackboard" as it became available, suggesting new hypotheses, and revising the strengths of others suggested by other processing levels.

Although conceptually attractive, HEARSAY was not a computationally successful model (in the sense of satisfying the ARPA SUR project goals, Klatt, 1977), and there are probably a number of reasons for this. One central reason appeared to be the sheer amount of knowledge that had to be brought to bear in comprehension of utterances--even of utterances taken from a very highly constrained domain such as the specification of chess moves. Knowledge about what acoustic properties signaled which phonemes, which phonemes might occur together and how those co-occurrances condition the acoustic properties, knowledge of which sequences of speech sounds made legal words in the restricted language of the system, knowledge about syntactic and semantic constraints, and knowledge about what it made sense to say in a particular context had to be accessible. The machinery available to HEARSAY (and by machinery we mean the entire computational approach, not simply the hardware available) was simply not sufficient to bring all of these considerations to bear in the comprehension process in anything close to real time.

Three other problems may have been the fact that the analysis of the acoustic input rarely resulted in unambiguous identification of phonemes; the difficulties in choosing between which hypotheses would most profitably be pursued first (the "focus of attention" problem); and the fact that the program was committed to the notion that the speech input had to be segmented into separate phonemes for identification. This was a very errorful process. We will argue that this step may be unnecessary in a sufficiently parallel mechanism.

Elman & McClelland 15

The difficulties faced by the HEARSAY project with the massive parallel computation that was required for successful speech processing were avoided by the HARPY system (Lowerre & Reddy, 1980; Carnegie-Mellon, 1977). HARPY's main advantage over HEARSAY was that the various constraints used by HEAR-SAY in the process of interpreting an utterance were pre-compiled into HARPY's computational structure, which was an integrated network. This meant that the extreme slowness of HEARSAY's processing could be overcome; but at the expense, it turned out, of an extremely long compilation time (over 12 hours of time on a DEC-10 computer). This trick of compiling in the knowledge, together with HARPY's incorporation of a more sophisticated acoustic analysis, and an efficient graph-searching technique for pruning the network ("beam search"), made it possible for this system to achieve the engineering goals established for it.

However, HARPY leaves us at a dead end. Its knowledge is frozen into its structure and there is no natural way for knowledge to be added or modified. It is extremely unlikely that the simplified transition network formalism underlying HARPY can actually provide an adequate formal representation of the structure of language or the flexibility of its potential use in real contexts.

* * * * *

Both the psycholinguistic and the machine models share certain fundamental assumptions about how the processing of speech is best carried out. These assumptions derive, we feel, from the belief that the van Neumann digital computer is the appropriate metaphor for information processing in the brain. This metaphor suggests that processing is carried out as a series of operations, one operation at a time; that these operations occur at high speeds; and that knowledge is stored in random locations (as in Random Access Memory) and must be retrieved through some search procedure. These properties give rise to a characteristic processing strategy consisting of iterated hypothesize-and-test loops. (It is curious that even in the case of HEARSAY, which came closest to escaping the van Neumann architecture, the designers were unwilling to abandon this fundamental strategy.)

Yet we note again how poorly this metaphor has served in developing a model for human speech perception. Let us now consider an alternative.

THE INTERACTIVE ACTIVATION MODEL OF SPEECH PERCEPTION

The Philosophy Underlying the Present Model

In contrast to HARPY and HEARSAY, we do not believe that it is reasonable to work toward a computational system which can actually process speech in real time or anything close to it. The necessary parallel computational hardware simply does not exist for this task. Rather, we believe that it will be more profitable to work on the development of parallel computational mechanisms which seem in principle to be capable of the actual task of speech perception, given sufficient elaboration in the right kind of hardware, and to explore them by running necessarily slow simulations of massively parallel systems on the available computational tools. Once we understand these computational mechanisms, they can be embodied in dedicated hardware specially designed and implemented through very large scale integration (VLSI).

Again in contrast to HARPY and HEARSAY, we wish to develop a model which is consistent with what we know about the psychology and physiology of speech perception. Of course this is sensible from a point of view of theoretical psychology. We believe it is also sensible from the point of view of designing an adequate computational mechanism. The only existing computational mechanism that can perceive speech is the human nervous system. Whatever we know about the human nervous system, both at the physiological and psychological levels, provides us with useful clues to the structure and the types of operations of one computational mechanism which is successful at speech perception.

We have already reviewed the psychological constraints, in considering reasons why the problem of speech perception is difficult and in exploring possible clues about how it occurs. In addition, there are a few things to be said about the physiological constraints.

What is known about the physiology is very little indeed, but we do know the following. The lowest level of analysis of the auditory signal is apparently a coding of the frequency spectrum present in the input. There is also evidence of some single-unit detectors in lower-order mammals for transitions in frequency either upward or downward, and some single-units respond to frequency transitions away from a particular target frequency (Whitfield & Evans, 1965). Whether such single units actually correspond to functional detectors for these properties is of course highly debatable, but the sparse evidence is at least consistent with the notion that there are detectors for properties of the acoustic signal beginning at the lowest level with detectors for the particular frequencies present in the signal. Detectors may well be distributed over large populations of actual neurons, of course.

More fundamentally, we know that the brain is a highly interconnected system. The number of neurons in the cortex (conservatively, 10 billion) is not nearly as impressive as the number of synapses--perhaps as many as 10^{14} . The

connectivity of cortical cells is such that a change of state in one area is likely to influence neurons over a very wide region.

We know also that neuronal conductivity is relatively slow, compared with digital computers. Instruction cycle times of digital computers are measured on the order of nanoseconds; neuronal transmission times are measured on the order of milliseconds. Where does the power of the human brain come from, then? We suggest it derives from at least these two factors: the interconnectedness of the system, and the ability to access memories by content. Content addressable memory means that information can be accessed directly instead of accessed through a sequential scan of randomly ordered items.

This leads us toward a model which is explicitly designed to deal with all of the constraints outlined above. We have adopted the following "design principles:"

- The model should be capable of producing behavior which is as similar as possible to human speech perception. We consider experimental data to be very important in providing constraints and clues as to the model's design. The model should not only perform as well as humans, but as poorly in those areas where humans fail.
- The model should be constructed using structures and processes which are plausible given what we know about the human nervous system. We do not claim that the model is an image of those neuronal systems which are actually used in humans to perceive speech, since we know next to nothing about these mechanisms. But we have found that mechanisms which are inspired by the structure of the nervous system offer considerable promise for providing the kind of parallel information processing which seems to be necessary.
- The model should not be constrained by the requirement that computer simulations run in real time. Parallel processes can be simulated on a serial digital machine, but not at anything approaching real-time rates. The goal of real time operation at this point would be counter-productive and would lead to undesirable compromises.

The COHORT Model

Our initial attempt to construct a model which met these requirements was called the COHORT model, and it was an attempt to implement the model of that name proposed by Marslen-Wilson and Welsh (1978). Of course, in implementing the model many details had to be worked out which were not specified in the original, so the originators of the basic concept cannot be held responsible for all of the model's shortcomings. COHORT was designed to perceive word input, with the input specified in terms of time- and strength-varying distinctive features. It

is based on a lexicon of the 3846 most common words (occurring 10 or more times per million) from the Kucera & Francis corpus (Kucera & Francis, 1967).

Each of the features, phonemes, and words is represented by a *node*. Nodes have roughly the same computational power as is traditionally ascribed to a neuron. Each node has...

- ...an associated *level of activation* which varies over time. These levels may range from some minimum value usually near -.2 or -.3 to a maximum, usually set at +1.0;
- ...a threshold (equal to 0); when a node's activation level exceeds this threshold it enters what is called the active state and begins to signal its activation value to other units;
- ...its own (sub-threshold) resting level of activation to which it returns in the absence of any external inputs.

Each node may be linked to other nodes in a non-random manner. These connections may be either excitatory or inhibitory. When a node becomes active, it excites those nodes to which it has excitatory connections, and inhibits nodes to which it has inhibitory connections by an amount proportional to how strongly its activation exceeds threshold. These connections have associated weightings, such that some inputs may have relatively greater impact on a node than others.

A node's current activation level reflects several factors: (1) the node's initial resting level; (2) the spatial and temporal summation of previous inputs (excitatory and inhibitory); and (3) the node's rate of decay.

A fragment of the system just described is illustrated in Figure 1. At the lowest level we see the nodes for the acoustic/phonetic features. COHORT makes use of a set of 22 nodes for 11 bipolar features which are modifications of the Jakobsonian distinctive features (Jakobson, Fant, & Halle, 1952). These nodes are activated directly by the input to the model (described below). The features were chosen for the initial working model for several reasons. They have proven useful in the description of certain linguistic phenomena (such as sound change) which suggests they have some psychological reality; the Jakobsonian features are defined in (sometimes vague) acoustic terms; and recent work by Blumstein and Stevens (1980; Stevens & Blumstein, 1981) appears to confirm that some of the features might serve as models for more precise acoustic templates.

At the next higher level are the nodes for phonemes. COHORT has nodes for 37 different phonemes, including an abstract unit which marks the end of words. All phonemes except the end of work marker receive excitatory inputs from those features which signal their presence. Thus, the node for /p/ is activated by input from the nodes *GRAVE*, *COMPACT*, *CONSONANTAL*, *ORAL*, *VOICELESS*, etc.

Elman & McClelland 19

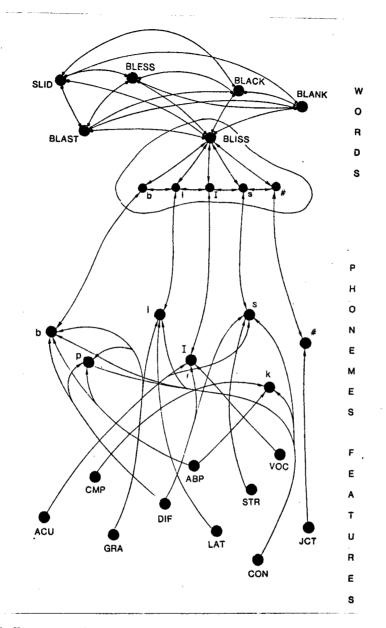


Figure 1. Fragment of the COHORT system. Nodes exist for features, phonemes, and words. The word nodes have a complex schema associated with them, shown here only for the word *bliss*. Connections between nodes are indicated by arcs; excitatory connections terminate in arrows and inhibitory connections terminate in filled circles.

÷.

3

Before describing the word nodes, a comment is in order regarding the features and phonemes which were used in COHORT. These choices represent initial simplifications of very complicated theoretical issues, which we have chosen not to broach at the outset. Our goal has been to treat the model as a starting place for examining a number of computational issues which face the development of adequate models of speech perception, and it is our belief that many of these issues are independent of the exact nature of the assumptions we make about the features. The Jakobsonian feature set was a convenient starting point from this point of view, but it should be clear that the features in later versions of the model will need substantial revision. The same caveat is true regarding the phonemes. It is even conceivable that some other type of unit will ultimately prove better. Again, to some degree, the precise nature of the unit (phoneme, demisyllable, context-sensitive allophone, transeme, etc.) is dissociable from the structure in which it is embedded.

It might be argued that other choices of units would simplify the problem of speech perception considerably and make it unnecessary to invoke the complex computational mechanisms we will be discussing below. Indeed, some of the units which have been proposed as alternatives to phonemes have been suggested as answers to the problem of context-sensitive variation. That is, they encode--frozen into their definition--variations which are due to context. For example, context-sensitive allophones (Wickelgren, 1969) attempt to capture differences the the realizations of particular phonemes in different contexts by imagining that there is a different unit for each different context. We think this merely postpones a problem which is pervasive throughout speech perception. In point of fact, none of these alternatives is able to truly solve the variability which extends over broad contexts, or which is due to speaker differences, or to changes in rate of articulation. For this reason we decided to begin with units (phonemes) which are frankly context-insensitive, and to see if their variability in the speech stream could be dealt with through the processing structures.

Let us turn now to the word nodes. Words present a special problem for COHORT. This is because words contain internal structure. In the current version of the system, this structure is limited to phonemes, but it is quite likely that word structure also contains information about morphemes and possibly syllable boundaries. To account for the fact that words are made up of ordered sequences of phonemes, it seems reasonable to assume that the perceiver's knowledge of words specifies this sequence.

Word nodes are thus complex structures. A node network which depicts a word structure is shown for the word *bliss* in Figure 1. The schema consists of several nodes, one for each of the phonemes in the word, and one for the word itself. The former are called token nodes, since there is one for each occurrance of each phoneme in the word. The latter is simply called the word node. At the end of each word there is a special token node corresponding to a word boundary.

Token nodes have several types of connections. *Token-word* connections permit tokens to excite their word node as they become active (pass threshold). *Word-token* links allow the word node to excite its constituent tokens. This serves both to reinforce tokens which may have already received bottom-up input, as well as to prime tokens that have not yet been "heard." *Phoneme-token* connections provide bottom-up activation for tokens from phonemes. Finally, *token-token* connections let active tokens prime successive tokens and keep previous tokens active after their bottom-up input has disappeared. Because listeners have some expectation that new input will match word beginnings, the first token node of each word has a slightly higher resting level than the other tokens. (In some simulations, we have also set the second token node to an intermediate level, lower than the first and higher than the remaining tokens). Once the first token passes threshold, it excites the next token in the word. This priming, combined with the order in which the input actually occurs, is what permits the system to respond differently to the word *pot* than to *top*.

In addition to internal connections with their token nodes, word nodes have inhibitory connections with all other word nodes. This inhibition reflects competition between word candidates. Words which match the input will compete with other words which do not, and will drive their activation levels down.

Word recognition in COHORT

To further illustrate how COHORT works, we will describe what is involved in recognizing the word *slender*.

COHORT does not currently have the capability for extracting features from real speech, so we must provide it with a hand-constructed approximation of those features which would be present in the word *slender*. Also, since the model is simulated on a digital computer, time is represented as a series of discrete samples. During each sampling period COHORT receives a list of those features which might be present during that portion of the word. These features have time-varying strengths. To simulate one aspect of coarticulation, the features overlap and rise and fall in strength.

At the beginning of the simulation, all nodes in the system are at their resting levels. During the first few sampling periods the feature nodes receive activation from the input, but their activation levels remain below threshold. Eventually, however, some feature nodes become active and begin to excite all the phonemes which contain them. In the present example, activation of the features for /s/ results in excitation of the phonemes /z/, /f/, and /v/ as well as /s/. This is because these other phonemes closely resemble /s/ and contain many of the same features. The /s/, however, is most strongly activated.

The next thing that happens is that active phonemes excite their corresponding token nodes in all the words that contain those phonemes. Initial token nodes (such as the /s/ in *slender*) are more likely to pass threshold than

word-internal nodes (such as the /s/ in *twist*) since these nodes have higher resting levels. When the token nodes become active, they begin to activate word nodes and also their successor token nodes. Of course, while all this happens, input continues to provide bottom-up excitation.

As time goes on, the internal connections begin to play an increasing role in determining the state of the system. Once word nodes become active they provide a strong source of top-down excitation for their token nodes and also compete with one another via inhibitory connections. Early in the input there may be many words which match the input and are activated. These will compete with one another but none will be able to dominate; however, they will drive down the activations of other words. Those words which fail to continue to receive bottom-up excitation will fall away, both through their own decay and through inhibition from more successful candidates. Eventually only a single word will remain active and will push down the activation levels of unsuccessful word nodes.

One can monitor these events by examining the activation levels of the various types of nodes in the system. In Figure 2, for example, we see a graph of the activation levels of word nodes, given input appropriate to the word *slender*. At time t_0 the word nodes' activation levels rest just below threshold. During the first 15 or so time cycles the activation levels remain constant, since it takes a while for the feature, phoneme, and token nodes to become active and excite the word nodes. After this happens a large number of words become active. These are all the words which begin with the phoneme /s/. Shortly after the 25th cycle features for the phoneme /l/ are detected and words such as send fall away, but other words such as slim remain active. When the /e/ is detected slim and similar words are inhibited. At the end only slender remains active.

This simulation reveals two interesting properties of COHORT. First, we note that occasionally new words such as *lend* and *endless* join the cohort of active words. Even though they do not begin with /s/ they resemble the input enough to reach threshold. We regard this as desirable because it is clear that human listeners are able to recover from initial errors. One problem we have found in other simulations is that COHORT does not display this behavior consistently enough.

Secondly, we see that the word node for *slender* begins to dominate surprisingly early in time. In fact, it begins to dominate at just the point where it provides a unique match to the input. This agrees with Marslen-Wilson's (1980) claim that words are recognized at the point where they become uniquely identifiable.

We can also monitor the activation levels of the tokens within the word schema for *slender*, as shown in Figure 3. At time t_0 all tokens are below threshold, although /s/ is near threshold and the /l/ is also slightly higher than the remaining tokens. (Recall that the initial tokens have higher resting levels, reflecting perceiver's expectations for hearing first sounds first.) The /s/ token

Elman & McClelland 23

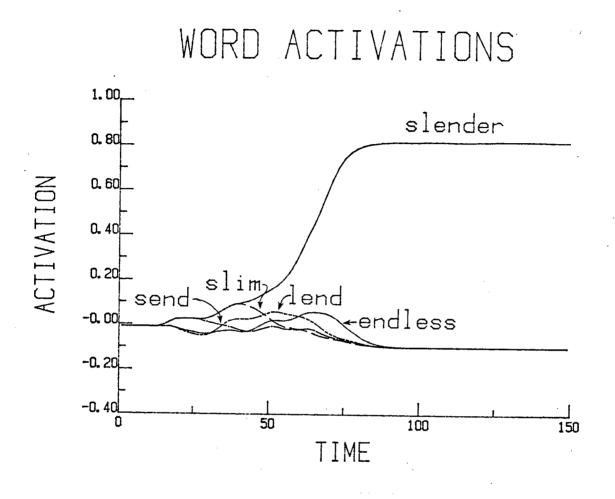


Figure 2. Activation levels of selected word nodes, given feature inputs appropriate for the word *slender*. At the start all words which begin with s are activated. As time goes on only those words which more closely resemble the input remain active; other words are decay and are also inhibited by the active nodes. Finally only the node for *slender* dominates.

Elman & McClelland 24

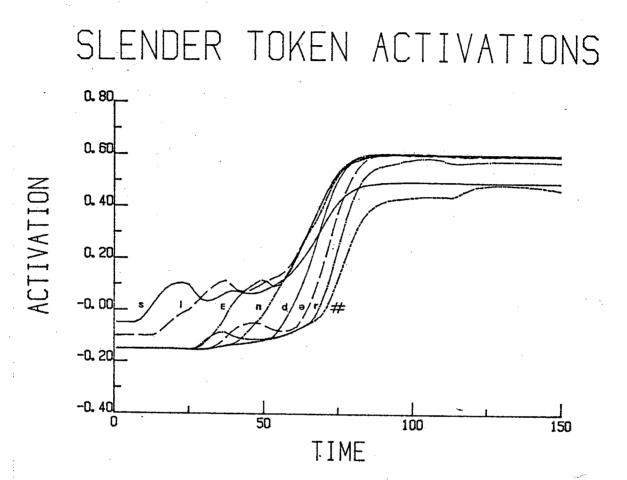


Figure 3. Activations of the token nodes associated with *slender*, given input appropriate for this word.

passes threshold fairly quickly. When it becomes active it excites both the *slender* word node and also the next token in the word, /I/. After more cycles, the /I/ token begins to receive bottom-up input from the feature nodes, and the /s/s feature input decreases.

The same basic pattern continues throughout the rest of the word, with some differences. The level of nodes rises slowly even before they receive bottom-up input and become active. This occurs because the nodes are receiving lateral priming from earlier tokens in the word, and because once the word node becomes active it primes all its constituent token nodes. This lateral and top-down excitation is also responsible for the tendency of token nodes to increase again after decaying once bottom-up input has ceased (for example, /s/'s level starts to decay at cycle 25, then begins to increase at cycle 30). By the end of the word, all the tokens are very active, despite the absence of any bottom-up excitation.

This example demonstrates how COHORT deals with two of the problems we noted in the first section. One of these problems, it will be recalled, is the spreading of features which occurs as a result of coarticulation. At any single moment in time, the signal may contain features not only of the "current" phoneme but also neighboring phonemes. In the current version of COHORT we provide the simulation with hand-constructed input in which this feature spreading is artificially mimicked. Because COHORT is able to activate many features and phonemes at the same time, this coarticulation helps the model anticipate phonemes which may not, properly speaking, be fully present. In this way coarticulation is treated as an aid to perception, rather than as a source of noise. While the sort of artificial input we provide obviously does not provide the same level of difficulty which is present in real speech, we believe that COHORT's approach to dealing with these rudimentary aspects of coarticulation is on the right track.

A second problem faced by many speech recognition systems is that of segmentation: How do you locate units in a signal which contains few obvious unit boundaries? For COHORT this problem simply never arises. As the evidence for different phonemes waxes and wanes, the activation levels of phonemes and tokens rises and falls in continuous fashion. Tokens which are activated in the right sequence (i.e., belong to real words) activate word nodes, which are then able to provide an additional source of excitation for the tokens. At the end of the process, all the phoneme tokens of the word that has been heard are active, but there is no stage during which explicit segmentation occurs.

In addition to these two characteristics, COHORT can be made to simulate two phenomena which have been observed experimentally in human speech perception. The first of these phenomena is phonemic restoration.

The human speech processing system is capable of perceiving speech in the face of considerable noise. This ability was studied in an experiment by Warren (1970). Warren asked subjects to listen to tapes containing naturally produced words in which portions of the words had been replaced by noise. Warren found

that, although subjects were aware of the presence of noise, they were unaware that any part of the original word had been deleted (in fact, they were usually unable to say where in the word the noise occurred). Samuel (in press) has replicated and extended these using a signal detection paradigm. (In Samuel's experiments, some stimuli have phonemes *replaced* by noise and other stimuli have noise added *in*. The subjects' task is to determine whether the phoneme is present or absent.) One of Samuel's important findings is that this phenomenon, phonemic restoration, actually completes the percept so strongly that it makes subjects insensitive to the distinction between the replacement of a phoneme by noise and the mere addition of noise to an intact speech signal. Listeners actually perceive the missing phonemes as if they were present.

We were interested in seeing how COHORT would respond to stimuli in which phonemes were missing. To do this, we prepared input protocols in which we turned off feature input during those cycles which corresponded in time to a particular phoneme. In one of these simulations, we deleted all feature input for the /d/ of *slender*. (Note that this differs slightly from the standard phonemic restoration experiment, in which noise is added to the signal after a phoneme is deleted.)

In Figure 4 we observe the activations of the *slender* token nodes which result from this input. These levels may be compared with those in Figure 3. There are no obvious differences between the two conditions. The /d/ token succeeds in becoming active despite the absence of bottom-up input. This suggests that the token-token priming and the top-down excitation from word to token is a powerful force during perception.

Figure 5 compares the word node activation for *slender* with and without /d/ input. The two patterns are remarkably alike. COHORT appears to respond much as human perceivers do given similar input -- the distinction between the presence and the absence of the /d/ is lost in context.

A second phenomenon we attempted to replicate with COHORT was the lexical bias in phoneme identification first noted by Ganong (1980). As previously mentioned, Ganong discovered that if listeners are asked to identify the initial consonant in stimuli which range perceptually from a word to a nonword, the phoneme boundary is displaced toward the word end of the continuum, compared with its location on a non-word/word continuum. In short, lexical status affects perception at the level of phonetic categorization.

In order to simulate this experiment, we presented COHORT with input which corresponded to a word-initial bilabial stop, followed by features for the sequence __ar. The feature values for the bilabial stop were adjusted in such a way as to make it indeterminate for voicing; it sounded midway between *bar* and *par*. Although COHORT knows the word *bar*, it does not have *par* in its lexicon, so *par* is effectively a nonword for the purposes of the simulation.

. .

Elman & McClelland 27

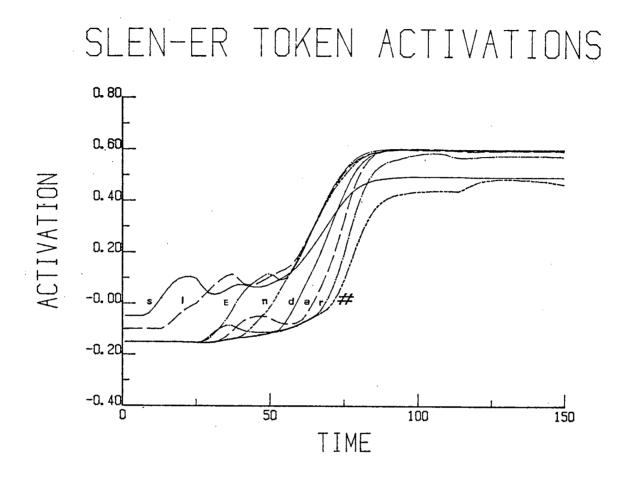


Figure 4. Activations of the token nodes associated with *slender*, given input appropriate for this word.

Elman & McClelland 28

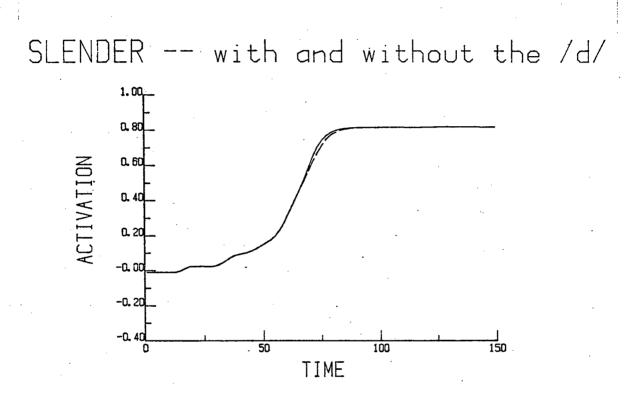


Figure 5. Activation levels of the *slender* word node for input in which the d is present (solid line), compared to when the d is absent (broken line).

The simulation differed from Ganong's experiment in that he measured the phoneme boundary shift by presenting a series of stimuli to subjects and then calculating the boundary as the location of the 50% labelling crossover. In our experiment we were able to present the model with a stimulus which should have been exactly at the phoneme boundary, assuming a neutral context (e.g., if the stimulus had been a nonsense syllable such as ba or pa rather than a potential word). The way we determined whether or not a lexical effect similar to Ganong's had occurred was to examine the activation levels of the /b/ and /p/ phoneme nodes.

Figure 6 shows the activation levels of these two nodes over the time course of processing the input stimulus. Both nodes become highly activated during the first part of the word. This is the time when bottom-up input is providing equal activation for both voiced and voiceless bilabial stops. Once the bottom-up input is gone, both levels decay. What is of interest is that the /b/ node remains with a higher level of activation. We assume that this higher level would be reflected in a boundary shift on an phoneme identification test toward the voiced end of the continuum.

When we think about why COHORT displays this behavior-behavior which is similar to those of Ganong's human subjects--we realize that the factors responsible for the greater activation of the /b/ node are essentially the same which cause phonemic restoration. Top-down excitation from the word level exerts a strong influence on perception at the phoneme level.

This realization leads to an interesting prediction. Because the lexical effect reflects the contribution of top-down information, it should be the case that when the target phoneme (i.e., the one to be identified) occurs later in the word, rather than at the beginning as is the case with the *bar/par* stimulus., the difference in activations of the two competing nodes should be magnified. This is because the word node has had longer to build up its own activation and is therefore able to provide greater support for the phoneme which is consistent with it.

Figure 7 demonstrates that COHORT does indeed perform in this manner. We presented the simulation with input appropriate to the sequence ro_{-} followed by a bilabial stop that was again intermediate with regard to voicing. *rob* is a word in COHORT's lexicon, but *rop* is not, so we would expect a greater level in activation for /b/ than for /p/, based on top-down excitation.

This indeed occurs. But what we also find is that the magnitude of the difference is slightly greater than when the target phoneme occurs at the beginning of the word. The finding has not yet been tested with human perceivers, but it is consistent with other findings mentioned above (Cole & Jakimik, 1978, 1980; Marslen-Wilson & Welsh, 1978) which point to greater top-down effects at word endings than at word-beginnings.

Elman & McClelland 30

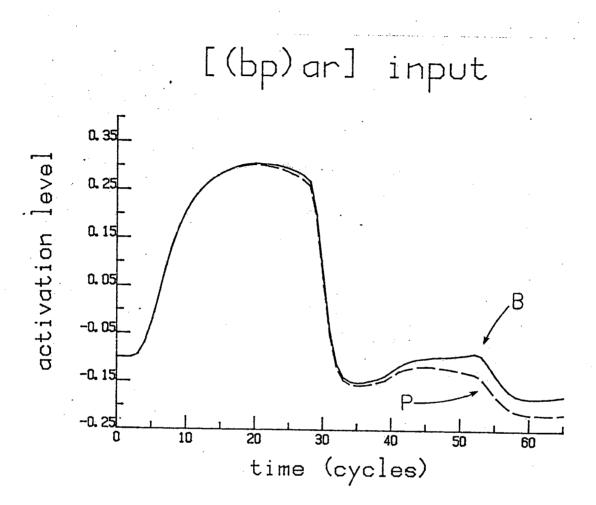


Figure 6. Activation of b and p phoneme nodes, given feature input for the sequence *bilabial stop+a+r*, in which the stop is indeterminate for voicing. Since the lexicon contains the word *bar* but not *par*, top-down excitation favors the perception of the stop as voiced.

Elman & McClelland 31

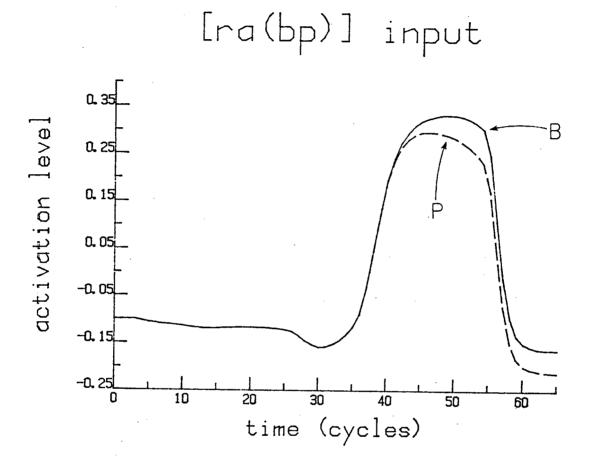


Figure 7. Activation of b and p phoneme nodes, given feature input for the sequence r+a+bilabial stop, in which the stop is indeterminate for voicing. The lexicon contains the word *rob*, but not *rop*, so the b node becomes more activated than the p node.

In simulating Ganong's lexical effect on the phoneme boundary, we added a provision to COHORT which was not provided for by Marslen-Wilson and Welsh (1978): Feedback from the word to the phoneme level. They, along with Morton (1979) have accounted for lexical and other contextual effects on phoneme identification in terms of a two step process, in which context affects word identification, and then the phonological structure of the word is unpacked to determine what phonemes it contains.

The alternative we prefer is to permit feedback from the words to actually influence activations at the phoneme level. In this way, partial activations of words can influence perception of nonwords.

The addition of feedback from the words to the phoneme level in cohort raises a serious problem, however. If the feedback is strong enough so that the phoneme nodes within a word are kept active as the perceptual process unfolds, then all words sharing the phonemes which have been presented continue to receive bottom-up support and the model begins to loose its ability to distinguish words having the same phonemes in them in different orders. This and other problems, to be reviewed below, have lead us to a different version of an interactive activation model of speech perception, called TRACE.

The TRACE Model

Given COHORT's successes, one might be tempted to suggest that it may be feedback to the phoneme level, and not the rest of the assumptions of COHORT which are in error. However, there are other problems as well with this version of the model. First, words containing multiple occurrances of the same phoneme present serious problems for the model. The first occurrance of the phoneme primes all the tokens of this phoneme in words containing this phoneme anywhere. Then the second occurrance pushes the activations of all of these tokens into the active range. The result is that words containing the repeated phoneme anywhere in the word become active. At the same time, all words containing multiple occurrances of the twice-active phoneme get so strongly activated that the model's ability to distinguish between them based on subsequent (or prior) input is diminished. A second difficulty is that the model is too sensitive to the durations of successive phonemes. When durations are too short they do not allow for sufficient priming. When they are too long too much priming occurs and the words being to "run away" independently of bottom-up activation.

In essence, both of these problems come down to the fact that **COHORT** uses a trick to handle the sequential structure of words: it uses lateral priming of one token by another to prepare to perceive the second phoneme in a word after the first and so on. The problems described above arise from the fact that this is a highly unreliable way of solving the problem of the sequential structure of speech. To handle this problem there needs to be some better way of directing

the input to the appropriate place in the word.

Sweeping the input across the tokens. One way to handle some of these problems is to assume that the input is sequentially directed to the successive tokens of each word. Instead of successive priming of one token by the next, we could imagine that when a token becomes active, it causes subsequent input to be gated to its successor rather than itself. All input, of course, could be directed initially toward the first token of each word. If this token becomes active, it could cause the input to be redirected toward the next token. This suggestion has the interesting property that it automatically avoids double activation of the same token on the second presentation of the corresponding phoneme. It may still be sensitive to rate variations, though this could be less of a problem than in the preceeding model. Within word filling in could still occur via the top-down feedback from the word node, and of course this would take a while to build up so would be more likely to occur for later phonemes than for earlier ones.

However, this scheme shares a serious problem with the previous one. In the absence of prior context, both versions depend critically on clear word beginnings to get the right word schemas started. We suspect that it is inferior to human perceivers in this respect. That is, we suspect that humans are able to recognize words correctly from their endings (in so far as these are unique) even when the beginnings are sufficiently noisy so that they would produce only very weak word-level activations at first and thus would not get the ball rolling through the word tokens.

Generalized sweeping. A potential solution to this problem would be to sweep the input through all tokens, not just those in which the input has already produced activations. However, it is not clear on what basis to proceed with the sweep. If it were possible to segment the input into phonemes then one could step along as each successive phoneme came in; but we have argued that there is no segmentation into phonemes. Another possibility is to step along to the next token as tokens become active at the current position in any words. Though this does not require explicit segmentation of the input, it has its drawbacks as well. For one thing it means that the model is somewhat rigidly committed to its position within a word. It would be difficult to handle cases where a nonsense beginning was followed by a real word (as in, say, unpticohort), since the model would be directing the ending toward the ends of longer words rather than toward beginnings.

The memory trace. A problem with all of the schemes considered thus far is that they have no memory, except within each word token. Patterns of activation at the phoneme level come and go very quickly -- if they do not, confusion sets in. The fact that the memory is all contained within the activations of the word tokens makes it hard to account for context effects in the perception of pseudowords (Samuel, 1979). Even when these stimuli are not recognized as words, missing phonemes which are predictable on the basis of regularities in patterns of phoneme co-occurrance are nevertheless filled in. Such phenomena suggest that

there is a way of retaining a sequence of phonemes -- and even filling in missing pleces of it -- when that sequence does not form a word. One possibility is to imagine that the activations at the phoneme level are read out into some sort of post-identification buffer as they become active at the phoneme level. While this may account for some of the pseudoword phenomena, retrospective filling in of missing segments would be difficult to arrange. What appears to be needed is a dynamic memory in which incomplete portions of past inputs can be filled in as the information which specifies them becomes available. The TRACE model attempts to incorporate such dynamic memory into an interactive activation system. We are only now in the process of implementing this model via a computer simulation, so we can only offer the following sketch of how it will work:

We propose that speech perception takes place within a system which possesses a dynamic representational space which serves much the same function as the Blackboard in HEARSAY. We might visualize this buffer as a large set of banks of detectors for phonetic features and phonemes, and imagine that the input sweeps out a pattern of activation through this buffer. That is, the input at some initial time to would be directed to the first bank of detectors, the input at the next time slice would be directed to the next bank, and so on. These banks are dynamic; that is, they contain nodes which interact with each other, so that processing will continue in them after bottom-up input has ceased. In addition to the interactions within a time slice, nodes would interact across slices. Detectors for mutually incompatible units would be mutually inhibitory, and detectors for the units representing an item spanning several slices would support each other across slices. We assume in this model that information written into a bank would tend to decay, but that the rate of decay would be determined by how strongly the incoming speech pattern set up mutually supportive patterns of activation within the trace.

Above the phoneme model, we presume that there would be detectors for words. These, of course, would span several slices of the buffer. It seems unreasonable to suppose that there is an existing node network present containing nodes for each word at each possible starting position in the buffer. It seems then, that the model requires the capability of creating such nodes when it needs them, as the input comes in. Such nodes, once created, would be interact with the phoneme buffers in such a way as to insure that only the correct sequence of phonemes will strongly activate them. Thus, the created node for the word cat starting in some slice will be activated when there is a /c/ in the starting slice and a few subsequent slices, an /a/ in the next few slices, and a /t/ in the next few, but will not be excited (except for the /a/) when these phonemes occur in the reverse order.

A simplified picture of the TRACE model is shown in Figure 8. Time is represented along the horizontal axis, with successive columns for individual memory traces. Within each trace there are nodes for features and phonemes, but only phoneme nodes are shown here. The activation level of each of these nodes (and of the word nodes above) is shown as a horizontal bar; thicker bars indicate greater levels of activation.

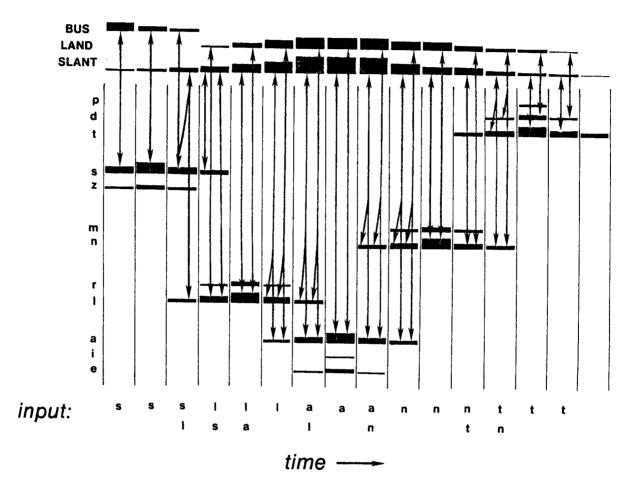


Figure 8. Partial view of the TRACE system. Time is represented along the horizontal axis, with columns for succeeding "traces." Each trace contains nodes for phoneme and feature nodes (only the phoneme nodes are shown). Input is shown along the bottom in phonemic form; in reality, input to the phoneme nodes would consist of excitation from the feature nodes within each trace. At the top are shown the word nodes and the activations they receive in each time slice. Because the input can be parsed in various ways, several word nodes are active simultaneously and overlap.

Along the bottom is shown sample input. The input is presented here in phonemic form for ease of representation; it would actually consist of the excitations from the (missing) feature nodes, which in turn would be excited by the speech input.

Because the input as shown could be parsed in different ways, the word nodes for *slant*, *land*, and *bus* all receive some activation. *slant* is most heavily activated since it most closely matches the input, but the sequence *bus land* is also entertained. Presumably context and higher-level information are used to provide the necessary input to disambiguate the situation.

In this model, we can account for filling-in effects in terms of top-down activations of phonemes at particular locations in the trace. One important advantage of the TRACE model is that a number of word tokens partially consistent with a stretch of the trace and each weakly activating a particular phoneme could conspire together to fill in a particular phoneme. Thus if the model heard *fluggy*, words which begin with *flu...* such as *fluster* and *flunk* would activate phoneme nodes for /f/, /l/, and /e/ in the first part of the trace, and words which end with *...uggy* such as *buggy* and *muggy* would activate nodes for $/^/$, /g/, and /i/ in the latter part of the trace. In this way the model could be made to account easily for filling in effects in pseudoword as well as word perception.

This mechanism for using the lexicon to perceive non-words is intriguing, because it suggests that some of the knowledge which linguists have assumed is represented by rules might located in the lexicon Instead. Consider, for example, phonotactic knowledge. Every language has certain sequences of sounds which are permissible and others which are not. English has no word *blik*, but it might, whereas most speakers of English would reject *bnik* as being unacceptable. One might choose to conclude, therefore, that speakers have rules of the form

#bn

(where the asterisk denotes ungrammaticality, and *#* indicates word beginning), or more generally

But in fact, TRACE points to an alternative account for this behavior. If perception of both words and nonwords is mediated by the lexicon, then to the extent that a sequence of phonemes in a nonword occurs in the real words, TRACE will be able to sustain the pattern in the phoneme traces. If a sequence does not exist, the pattern will still be present in the trace, but only by virtue of bottom-up input, and weakly. TRACE predicts that phonotactic knowledge may not be hardand-fast in the fashion that rule-governed behavior should be. Because there are some sequences which are uncommon, but which do occur in English (e.g., initial sf clusters) listeners should be able to judge certain nonwords as more acceptable than others; and this is in fact what happens (Greenberg & Jenkins, 1964).

Another advantage to TRACE is that early portions of words would still be present in the trace and so would remain available for consideration and modification. Ambiguous early portions of a word could be filled in retrospectively once subsequent portions correctly specified the word. This would explain listeners' tendencies to hear an [h] in the phrase __eel of the shoe (Warren & Sherman, 1974).

The TRACE model permits more ready extension of the interactive activation approach to the perception of multi-word input. One can imagine the difficulties which would be presented in COHORT given input which could be parsed either as a single word, or several smaller words. Consider, for example, what would happen if the system heard a string which could be interpreted either as *sell ya' light* or *cellulite*. Assume that later input will disambiguate the parsing, and that for the time being we wish to keep both possibilities active. Because words compete strongly with one another in COHORT, the nodes for *sell*, *your*, *light*, and *cellulite*, will all be in active competition with one another. The system will have no way of knowing that the competition is really only between the first three of these words--as a group--and the last. In TRACE, words still compete, but the competition can be directed toward the portion of the input they are attempting to account for.

CONCLUSIONS

That speech perception is a complex behavior is a claim which is hardly novel to us. What we hope to have accomplished here is to have shed some light about exactly what it is about speech perception which makes it such a difficult task to model, and to have shown why interactive activation models are such an appropriate framework for speech perception. Our basic premise is that attempts to model this area of human behavior have been seriously hampered by the lack of an adequate computational framework.

During the course of an utterance a large number of factors interact and shape the speech stream. While there may be some acoustic invariance in the signal, such invariance seems to be atypical and limited. It seems clear that attempting to untangle these interactions within human information processing frameworks which resemble von Neumann machines is a formidable task. Those computer-based systems which have had any success, such as HARPY, have achieved real-time performance at the expense of flexibility and extensibility, and within a tightly constrained syntactic and lexical domain. We do not wish to downplay the importance of such systems. There are certainly many applications where they are very useful, and by illustrating how far the so-called "engineering" approach can be pushed they provide an important theoretical function as well.

However, we do not believe that the approach inherent in such systems will ever lead to a speech understanding system which performs nearly as well as humans, at anywhere near the rates we are accustomed to perceiving speech. There is a fundamental flaw in the assumption that speech perception is carried out in a processor which looks at all like a digital computer. Instead, a more adequate model of speech perception assumes that perception is carried out over a large number of neuron-like processing elements in which there are extensive interactions. Such a model makes sense in terms of theoretical psychology; we would argue that it will ultimately prove to be superior in practical terms as well.

In this chapter we have described the computer simulation of one version (COHORT) of an interactive activation model of speech perception. This model reproduces several phenomena which we know occur in human speech perception. It provides an account for how knowledge can be accessed in parallel, and how a large number of knowledge elements in a system can interact. It suggests one method by which some aspects of the encoding due to coarticulation might be decoded. And it demonstrates the paradoxical feat of extracting segments from the speech stream without ever doing segmentation.

COHORT has a number defects. We have presented an outline of another model, TRACE, which attempts to correct some of these defects. TRACE shows that it is possible to integrate a dynamic working memory into an interactive activation model, and that this not only provides a means for perceiving nonwords

but also shows that certain type of knowledge can be stored in the lexicon which leads to what looks like rule-governed behavior.

What we have said so far about TRACE is only its beginning. For one thing, the process by which acoustic/phonetic features are extracted from the signal remains a challenging task for the future. And we have yet to specify how the knowledge above the word level should come into play. One can imagine schema which correspond to phrases, and which have complex structures somewhat like words, but there are doubtless many possibilities to explore.

It is clear that a working model of speech perception which functions anywhere nearly as well as humans do is a long way off. We do not claim that any of the versions we present here are the right ones, but we are encouraged by the limited success of COHORT and the potential we see in TRACE. The basic approach is promising.

ACKOWLEDGEMENTS

The research reported here was funded by a contract with the Office of Naval Research (M00014-82-C-0374), grants from the National Science Foundation to Jeffrey L. Elman (BNS 79-01670) and to James L. McClelland (BNS 79-24062), an N.I.H. Career Development Award to James L. McClelland (MH 00385-02), and a grant from the Systems Development Foundation to the Institute for Cognitive Sciences at U.C.S.D. This support is gratefully acknowledged.

REFERENCES

- Alfonso, P. J. Context effects on the perception of place of articulation. Paper presented to the meeting of the Acoustical Society of America, Ottowa, Canada, May 1981.
- Blumstein, S. E., & Stevens, K. N. Perceptual invariance and onset spectra for stop consonants in different vowel environments. *Journal of the Acoustical Society of America*, 1980, 67, 648-662.
- Bolt, Beranek, & Newman. Speech understanding systems: Final Technical Progress Report. BBN Report No. 3438, 1976.
- Carnegie-Mellon University, Speech understanding systems: Summary of the fiveyear research effort at Carnegie-Mellon University, Department of Computer Science, CMU, 1977.
- Chuang, C.-K., & Wang, W. S.-Y. Psychophysical pitch biases related to vowel quality, intensity difference, and sequential order. *Journal of the Acoustical Society of America*, 1978, 64, 1004-1014.
- Cole, R.A., & Jakimik, J. Understanding speech: How words are heard. In G. Underwood (Ed.), *Strategies of information processing*. London: Academic Press, 1978, pp. 149-211.
- Cole, R.A., & Jakimik, J. A model of speech perception. In Cole, R.A. (Ed.), Perception and production of fluent speech. Hillsdale, N.J.: Erlbaum, 1980, pp. 133-163.
- Cole, R., Jakimik, J., & Cooper, W. E., Perceptibility of phonetic features in fluent speech. *Journal of the Acoustical Society of America*. 1978, 64, 44-56.
- Cooper, W. E. Speech perception and production. Norwood, N.J.: Ablex, 1979.
- Cooper, W. E. Syntactic-to-phonetic coding. In B. Butterworth (Ed.), Language production. New York: Academic Press, 1980, pp. 211-298.
- Cooper, W. E., Paccia, J. M., & LaPointe, S. G. Hierarchical coding in speech timing. Cognitive Psychology, 1978, 10, 154-177.
- Cooper, W. E., & Paccia-Cooper, J. Syntax and speech. Cambridge, Mass.: Harvard University Press, 1980.
- Derr, M. A., & Massaro, D. W. The contribution of vowel duration, F₀ contour, and frication duration as cues to the /juz/-/jus/ distinction. *Perception & Psychophysics*, 1980, 51-59.

- Dorman, M. F., Raphaei, L. J., & Liberman, A. M. Further observations on the role of silence in the perception of stop consonants. *Journal of the Acoustical Society of America*, 1976, 59, S40.
- Elman, J.L., Diehl, R.L., & Buchwald, S.E. Perceptual switching in bilinguals. Journal of the Acoustical Society of America, 1977, 62, 971-974.
- Erman, L.D., & Lesser, U.R. The Hearsay-II speech understanding system: A tutorial. In W.A. Lea, *Trends in speech recognition*. Englewood Cliffs, N.J.: Prentice-Hall, 1980, pp. 361-381.
- Fujimura, O., & Lovins, J. B. Syllables as concatenative phonetic units. In A. Bell and J. B. Hooper (Eds.), Syllables and segments. Amsterdam: North-Holland, 1978, pp. 107-120.
- Ganong, W.F. Phonetic categorization in auditory word perception. Journal of Experimental Psychology: Human Perception and Performance, 1980, 6, 110-125.
- Greenberg, J.H., & Jenkins, J.J. Studies in the psychological correlates of the sound system of American English. Word, 1964, 20, 157-177.
- Halle, M., & Stevens, K. N. Speech recognition: A model and a program for research. In J. A. Fodor & J. J. Katz (Eds.), *The structure of language: Readings in the psychology of language*. Englewood Cliffs, N. J.: Prentice-Hall, 1964.
- Harris, K.S. Cues for the discrimination of American English fricatives in spoken syllables. Language and Speech, 1958, 1, 1-17.
- Hasegawa, A. Some perceptual consequences of fricative coarticulation. Unpublished doctoral dissertation. Purdue, 1976.
- Hinton, G. E., & Anderson, J. A. (Eds.) Parallel models of associative memory. Hillsdale, N. J.: Eribaum, 1981.
- Isenberg, D., Walker, E.C.T., Ryder, J.M., & Schweikerrt, J. A top-down effect on the Identification of function words. Paper presented at the Acoustical Society of America, Los Angeles, November 1980.
- Jakobson, R. Child language, aphasia, and phonological universals. The Hague: Mouton, 1968.
- Jakobson, R., Fant, G., & Halle, M. Preliminaries to Speech Analysis. Cambridge : MIT Press, 1952.
- Klatt, D.H. Review of the ARPA Speech Understanding Project. Journal of the Acoustical Society of America, 1977, 62, 1345-1366.

- Klatt, D.H. Speech perception: A model of acoustic-phonetic analysis and lexical access. In R. Cole (Ed.), *Perception and production of fluent speech*. Hills-dale, N.J.: Erlbaum, 1980, pp. 243-288.
- Kucera, H., & Francis, W. Computational analysis of present-day American English. Providence, R. I.: Brown University Press, 1967.
- Liberman, A. M., Cooper, F. S., Harris, K. S., & MacNeilage, P. F. A motor theory of speech perception. *Proc. Speech Communication Seminar*. Stockholm: Royal Institute of Technology, 1962.
- Liberman, A.M., Cooper, F.S., Shankweiler, D., & Studdert-Kennedy, M. Perception of the speech code. *Psychology Review*, 1967, *84*, 452-471.
- Liberman, A. M., Delattre, P. C., & Cooper, F. S. The role of selected stimulus variables in the perception of the unvoiced stop consonants. *American Journal* of *Psychology*, 1952, 65, 497-516.
- Liberman, A. M., Delattre, P. C., Gerstman, L. J., & Cooper, F. S. Tempo of frequency change as a cue for distinguishing classes of speech sounds. *Journal of Experimental Psychology*, 1956, *52*, 127-137.
- Lindblom, B.E.F. Spectrographic study of vowel reduction. Journal of the Acoustical Society of America, 1963, 35, 1773-1781.
- Lindblom, B.E.F., & Studdert-Kennedy, M. On the role of formant transitions in vowel recognition. *Journal of the Acoustical Society of America*, 1967, 42, 830-843.
- Lisker, L. Closure duration and the intervocalic voiced-voiceless distinction in English. *Language*, 1957, 33, 42-49.
- Lisker, L. *Rapid* vs. *rabid*: A catalogue of acoustic features that may cue the distinction, *Status Report of Speech Research SR-54*. New Haven, Conn.: Haskins Laboratories, 1978.
- Lowerre, B., and Reddy, R. The Harpy Speech Understanding System. In Wayne A. Lea (Ed.), *Trends in Speech Recognition*. Englewood Cliffs, N.J.: Prentice-Hall, 1980, pp. 340-360.
- MacNeilage, P. F., Rootes, T. P., & Chase, R. A. Speech production and perception in a patient with severe impairment of somesthetic perception and motor control. *Journal of Speech and Hearing Research*, 1967, *10*, 449-467.
- Mann, V. A. Influence of preceding liquid on stop-consonant perception. *Perception & Psychophysics*, 1980, 28, 407-412.

Mann, V. A., & Repp, B. H. Influence of vocalic context on perception of the [5]-

[s] distinction. Perception & Psychophysics, 1980, 28, 213-228.

- Marslen-Wilson, W. D. Sentence perception as an interactive parallel process. Science, 1975, 189, 226-228.
- Marslen-Wilson, W. D. Speech understanding as a psychological process. In Simon, J. C. (Ed.), Spoken Language Generation and Understanding, New York: Reidel, 1980, pp. 39-67.
- Marslen-Wilson, W. D., & Tyler, L. K. Processing structure of sentence perception. Nature, 1975, 257, 784-786.
- Marslen-Wilson, W. D., & Welsh, A. Processing interactions and lexical access during word recognition in continuous speech. *Cognitive Psychology*, 1978, 10, 29-63.
- Martin, J.G., & Bunnell, H.T. Perception of anticipatory coarticulation on effects. Journal of the Acoustical Society of America, 1981, 69, 559-567.
- Massaro, D. W., & Cohen, M. M. The contribution of fundamental frequency and voice onset time to the /zi/-/si/ distinction. *Journal of the Acoustical Society of America*, 1976, 60, 704-717.
- Massaro, D. W., & Cohen, M. M. The contribution of voice-onset time and fundamental frequency as cues to the /zi/-/si/ distinction. *Perception & Psychophysics*, 1977, 22, 373-382.
- Massaro, D. W., & Cohen, M. M. Phonological constraints in speech perception. Paper presented to the meeting of the Acoustical Society of America, Atlanta, Georgia, April 1980.
- Massaro, D. W., & Oden, G. C. Speech perception: A framework for research and theory. In N. Lass (Ed.), Speech and language: Advances in basic research and practice, Vol. 3. New York: Academic Press, 1980, pp. 129-165.
- Massaro, D. W., & Oden, G. C. Evaluation and integration of acoustic features in speech perception. *Journal of the Acoustical Society of America*, 1980, 67, 996-1013.
- McClelland, J. L., & Rumelhart, D. E. An interactive activation model of context effects in letter perception, Part I: An account of basic findings. *Psychological Review*, 1981, 375-407.
- Miller, J. L. Effects of speaking rate on segmental distinctions. In P. D. Eimas and J. L. Miller (Eds.), *Perspectives on the study of speech*. Hillsdale, N. J.: L. Erlbaum, 1981, pp. 39-74.

Miller, J. L., & Eimas, P. D. Studies on the perception of place and manner of

articulation: A comparison of the labial-alveolar and nasal-stop distinctions. *Journal of the Acoustical Society of America*, 1977, 61, 835-845.

- Miller, J.L., & Liberman, A.M. Some effects of late-occurring information on the perception of stop consonant and semivowel. *Perception & Psychophysics*, 1979, 25, 457-465.
- Minifie, F., Kuhl, P., & Stecher, B. Categorical perception of [b] and [w] during changes in rate of utterance. *Journal of the Acoustical Society of America*, 1976, 62, S79.
- Morton, J. Word recognition. In J. Morton and J. C. Marshall (Eds.), *Psycholinguis*tics 2: Structures and Processes. Cambridge, Mass.: M.I.T. Press, 1979, pp. 107-156.
- Newell, A. Harpy, production systems, and human cognition. In R. A. Cole (Ed.), Perception and production of fluent speech. Hillsdale, N.J.: L. Erlbaum, 1980, pp. 289-380.
- Norman, D.A. Copycat Science or Does the mind really work by table look-up? In R. A. Cole (Ed.), *Perception and production of fluent speech*. Hillsdale, N.J.: L. Erlbaum, 1980, pp. 381-395.
- Oden, G. C., & Massaro, D. W. Integration of featural information in speech perception. *Psychological Review*, 1978, 85, 172-191.
- Ohman, S. E. G. Coarticulation in VCV utterances. Journal of the Acoustical Society of America, 1966, 34, 151-168.
- Peterson, G. E., & Barney, H. L. Control methods used in a study of the vowels. Journal of the Acoustical Society of America, 1952, 24, 175-184.
- Pisoni, D. B. In defense of segmental representations in speech processing. Paper presented to the Acoustical Society of America, Ottowa, Canada, May 1981.
- Pisoni, D. B., & Sawusch, J. R. Some stages of processing in speech perception. In A. Cohen and S. G. Nooteboom (Eds.), *Structure and process in speech perception*. New York: Springer-Verlag, 1975, pp. 16-35.
- Repp, B. H. Phonetic trading relations and context effects: New experimental evidence for a speech mode of perception. Haskins Status Reports on Speech Research, 1981, SR-67/68, 1-40.
- Repp, B. H., Liberman, A. M., Eccardt, T., & Pesetsky, D. Perceptual integration of acoustic cues for stop, fricative and affricate manner. *Journal of Experimental Psychology: Human Perception and Performance*, 1978, 4, 621-637.

- Repp, B. H., & Mann, V. A. Perceptual assessment of fricative-stop coarticulation. Journal of the Acoustical Society of America, 1980, 69, 1154-1163.
- Repp, B. H., & Mann, V. A. Fricative-stop coarticulation: Acoustic and perceptual evidence. Haskins Laboratories Status Report on Speech Research, 1981, SR-67/68, 255-266.
- Rubin, P.E., Turvey, M.T., & VanGelder, P. Initial phonemes are deleted faster in spoken words than n spoken nonwords. *Perception & Psychophysics*, 1976, 19, 394–398.
- Rumelhart, D. E., & McClelland, J. L. An interactive activation model of context effects in letter perception, Part II: The contextual enhancement effect and some tests and extensions of the model. *Psychological Review*, 1981, in press.
- Samuel, A. G. Speech is specialized, not special. Unpublished Ph. D. Thesis, University of California, San Diego, 1979.
- Samuel, A. G. The effect of lexical uniqueness on phonemic restoration. Paper presented to the meeting of the Acoustical Society of America, Los Angeles, November 1980.
- Samuel, A. G. Phonemic restoration: Insights from a new methodoloy. *Journal of Experimental Psychology: General*, 1981, in press.
- Stevens, K., & Blumstein, S. The search for invariant acoustic correlates of phonetic features. In P.D. Eimas and J.L. Miller (Eds.), *Perspectives on the Study of Speech*. Hillsdale, N.J.: Erlbaum, 1981, pp. 1-38.
- Strange, W., Verbrugge, R. R., & Shankweiler, D. P. Consonant environment specifies vowel identity. *Journal of the Acoustical Society of America*, 1976, 60, 213-224.
- Strevens, P. Spectra of fricative noise. Language and Speech, 1960, 3, 32-49.
- Studdert-Kennedy, M. Speech perception. In N. J. Lass (Ed.), Contemporary issues in experimental phonetics. New York: Academic Press, 1976, pp. 243-293.
- Studdert-Kennedy, M. The emergence of phonetic structure. Haskins Laboratories Status Report on Speech Research, 1982, SR-69, 217-222.
- Summerfield, A. Q. Towards a detailed model for the perception of voicing contrasts. Speech Perception, No. 3., Department of Psychology, Queen's University of Belfast, 1974.

Verbrugge, R. R., & Shankweiler, D. Prosodic information for vowel identity.

Journal of the Acoustical Society of America, 1977, 61, S39.

- Verbrugge, R. R., Shankweiler, D., & Fowler, C. Context-coordinated specification of vowel identity. In J. J. Wolf and D. H. Klatt (Eds.), Speech communication papers. New York: Acoustical Society of America, 1976.
- Warren, R. M. Perceptual restoration of missing speech sounds. Science, 1970, 167, 393-395.
- Warren, R.M., & Sherman, G. Phonemic restorations based on subsequent context. Perception & Psychophysics, 1974, 16, 150-156.
- Whitefield, J.C., & Evans, E.F. Responses of auditory cortical neurons to stimuli of changing frequency. *Journal of Neurophysiology*, 1965, 28, 655-672.
- Wickelgren, W.A. Context-sensitive coding, associative memory and serial order in (speech) behavior. *Psychological Review*, 1969, 76, 1-15.
- Zadeh, L. A. A fuzzy-set-theoretic interpretation of linguistic hedges. Journal of Cybernetics, 1972, 2, 4-34.
- Zue, V. W. Acoustic characteristics of stop consonants: A controlled study. Technical Report No. 523, Lincoln Laboratory (M.I.T.), 1976.
- Zue, V.W., & Schwartz, R.M. Acoustic processing and phonetic analysis. In W.A. Lea (Ed.), *Trends in speech recognition*. Englewood Cliffs, N.J.: Prentice-Hall, 1980, pp. 101-124.

	-	UCSD/Elman & McClelland (NR 667-483) 18-Nov-82	
havy	Navy	. Navy	llavy
1 Robert Ahlers	1 Dr. Jude Franklin	1 Technical Director	The Control of the
	Code 7510	Navy Personnel RAD Center	
NUMPH FACTORS LADORATORY NAVERACONTECEN	Navy Research Laboratory	San Diego, CA 92152	Naval Air Test Center
Driando. FL 32812	Washington, DC 20375		Patuxent River, MD 20670
	1 LT Steven D Harris MSC 115N	h Commanding Officer	
1 Dr. Arthur Eachrach	,	Naval Acsearch Laboratory Code 2627	1 Dr. Robert G. Smith
Ervironmental Stress Program Center Vevel Vedical Baccouch Toristics	Riner, VA 24149	Washington, DC 20390	UTILCE OF Chief of Faval Operations OP-987H
Referent November of Anglinge Bathasda wi analu			Washington, DC 20350
	n Ur. JIM Hollan Code 200	1 Office of Naval Research	. ,
1 CD3 Robert J. Biersner	Navy Personnel R & D Center	code 433 800 v 2011-0 201 -	1 Dr. Alfred F. Smode, Director
Maval Medical RAD Command	San Diego. CA 92152	duu w. quincy SStreet	
National Naval Medical Center		LIZZ WA MINA SULT IN	Dept. of the Mavy
Bethesda, MD 20814	1 Dr. Ed Hutchins	1 Office of Naval Research	ULTENDO, FL 32813
	Navy Personnel R&D Center	Code 441NP	1 Dr Bichard Screnson
Vini Bioductic Liner	San Diego, CA 92152	800 N. Quincy Street	Nav Personne) 840 fenter
Never Biggramics Laboratory		Arlington, VA 22217	San Diezo, CA 02152
WER OF TERNS, LA (U.OY	1 Dr. Norman J. Kerr	_	
1 lisison Coitattat	Unlef of Naval Technical Training	6 Personnel & Training Research Group	1 Dr. Frederick Steinheiser
Gffre of Kaval Reserve	Naval Air Station Memphis (75)	Code 442PT	CNO - 0P115
Branch Office, fondon	ACUSE NI ROUGHTLIN	Office of Naval Research	Navy Annex
Box 39	1 Dr. Peter Kinceld	Arlington, VA 22217	Arlington, VA 20370
FPO New York, NY 09510	Training Analysis & Eveluation Crown		
	Dept. of the Navy	1 Psychologist	1 Dr. Edward Wegman
1 Dr. Richard Cantone	Orlando, FL 22813	UNN Branch Uffice	Office of Naval Research (Code 4115&P)
Havy Research Laboratory		Presdam, ranteer atreet	800 North Quincy Street
Code 7510	1 Dr. James Lester	reserves of Alini	Arlington, VA 22217
Washington, DC 20375	ONR Detachment	1 Office of the Chief of News) Oner-tions	
	495 Summer Street	Research Davelorment & Studios Bacart	i koger weissinger-Baylon
1 Dr. Stanley Collyer	Boston, MA 02210	DP 115 DP 115	Department of Administrative Sciences
Office of Naval Technology		Washington DC 20250	Naval Postgraduate School
800 N. Guincy Street	1 Dr. William L. Maloy		monterey, CA 93940
Arlington, VA 22217	Principal Civilian Advisor for	1 LT Frank C. Petho. MSC. USN (Ph.D)	1 Dr Bonold Wolfsman
	Education and Training	CNET (N-432)	Code 51 M2
I CDR Mike Curran	Naval Training Command, Code 00A	NAS	Department of Administrative Safara
UTICC OF NAVAL RESEARCH ROD V Chinov St	Pensacola, FL 32508	Pensacola, FL 32508	U. S. Maval Postgraduate School
Code 270			Monterey, CA 93940
Arlington VA 22217	1 UF. GEORGE MOEILEF	1 Dr. Gary Poock	
	Wirector, Behavioral Sciences Dept.	Operations Research Department	1 Dr. Douglas Wetzel
1 Dr. Carl F. Fuslund	Mound Submaring Medical Research Lab	Cade 55PK	Code 12
Naval Health Research Canter	Mayal Submarine Base	Naval Postgraduate School	Navy Personnel R&D Center
Code SCFO Environmental Physiology Dept	d 0 0 0 1 0 3 4 0 3	Monterey, CA 93940	San Diego, CA 92152
P.O. Pox 85122	1 Dr Willfam Montague	1 Dr Boundel Birl (2000)	
San Diego, CA 92138	NPRDC Code 13		1 Mr John H. Wolfe
•	San Diego. CA 92152	Navy Personnel R&D Center See Disease 2002120	Navy Personnel R&D Center
1 Dr. John Ford		PCIPK WY BATT HEC	San Diego, CA 92152
Navy Personnel RAD Center	1 Library, Code P201L	1 Dr. Worth Scanland	
San Diego, CA 92152	Navy Personnel R&D Center		
	San Diego, CA 92152	NAS, Pensacola, FL 32508	

UCSD/Elman & McClelland (NR 667-483) 18-Nov-82

Marine Corps

- Education Advisor (E031) Education Center, MCDEC Quantico, VA 22134 1 H. William Greenup
- 1 Special Assistant for Marine Corps Matters Office of Naval Research 800 N. Quincy St. Arlington, VA 22217 Code 100M

DR. A.L. SLAFKOSKY SCIENTIFIC ADVISOR (CODE RD-1) HQ. U.S. MARINE CORPS WASHINGTON, DC 20380

Army

- U. S. Army Research Institute for the Behavioral and Social Sciences 5001 Eisenhower Avenue Alexandria, VA 22333 **Technical Director**
- U. S. Army Research Institute 5001 Eisenhower Avenue Dr. Beatrice J. Farr Alexandria, VA 22333
- Dr. Marshall Narva US Army Research Institute for the Behavioral & Social Sciences 5001 Eisenhower Avenue Alexandria, VA 22333
- Director, Training Research Lab Dr. Harold F. O'Neil, Jr. Army Research Institute 5001 Elsenhower Avenue Alexandria, VA 22333
- Army Research Institute 5001 Elsenhower Avenue Alexandria, VA 22333 Dr. Joseph Psotka
- U. S. Army Research Institute for the Behavioral and Social Sciences 5001 Elsenhower Avenue Alexandria, VA 22333 Dr. Robert Sasmor
- Army Research Institute 5001 Eisenhower Avenue Alexandria, VA 22333 Dr. Robert Wisher

18-Nov-82 UCSD/Elman & McClelland (NR 667-483)

Air Force

Attn: Susan Ewing WPAFB, OH 45433 AFHRL/LRS WPAFB

U.S. Air Force Office of Scientific

Life Sciences Directorate, NL Bolling Air Force Base Washington, DC 20332 Research

Air University Library AUL/LSE 76/443

H Dr. Earl A. Alluisi HQ, AfHRL (AFSC) Brooks AFB, TX 78235 Maxwell AFB, AL 36112

Mr. Raymond E. Christal Brooks AFB, TX 78235 AFHRL/MOE

Dr. Alfred R. Fregly AFOSR/NL

Bolling AFB, DC 20332 Dr. Genevieve Haddad

Program Manager Life Sciences Directorate AFOSR

Bolling AFB, DC 20332

Brooks AFB, TX 78235 Dr. David R. Hunter AFHRL/MO

Williams AFB, AZ 85224 Dr. T. M. Longridge **NFHRL/OTGT**

Dr. Joseph Yasatuke

Williams AFB, AZ 58224 AFHRL/OT

Department of Defense

- 12 Defense Technical Information Center Cameron Station, Bidg 5 Alexandria, VA 22314
 - Attn: TC
- Office of the Under Secretary of Defens for Research & Engineering Room 3D129, The Pentagon Washington, DC 20301 I Military Assistant for Training and Personnel Technology

Major Jack Thorpe

Arlington, VA 22209 1400 Milson Blvd. DARPA

	Private Sector	1 Mr. Wallace Feurzeig Department of Educational Technology Bolt Beranek & Newman 10 Moulton St. Cambridge, MA 02238	1 Dr. Dexter Fletcher WICAT Research Institute 1875 S. State St.	orem. UI 22333 1 Dr. John R. Frederiksen Bolt Beranek A Newmän 50 Moulton Street	Cambridge, MA 02138 1 Dr. Alinda Friedmén Department of Psychology University of Alberta Edmonton, Alberta CANADA T6G 2E9	1 Dr. Robert Glaser Learning Research & Development Center University of Pittsburgh 3939 O'Hara Street PITTSBURGH, PA 15260	1 Dr. Josph Goguen SRI International 333 Ravenswood Avenue Menlo Park, CA 94025	1 Dr. Daniel Gopher Department of Psychology University of Illinois Champaign, IL 61820	1 DR. JAYES G. GREENO LRDC UNIVERSITY OF PITTSBURGH 3939 O'HARA STREET PITTSBURGH, PA 15213	 Dr. Harold Hawkins Department of Psychology University of Oregon Eugene. OR 97403 Dr. Barbara Hayes-Roth Department of Computer Science Stanford University Stanford, CA 95305
UCSD/Elman & Mcclelland (NR 667-483) 18-Nov-82	Private Sector	1 Dr. Robert Buhr Hubbs/Seaworld Research Institute University of California 1700 South Shores Road, Mission Bay San Diego, CA 92109	1 Bundministerium der Verteidigung -Referat P II 4⊥ Psychological Service Postfach 1728	D-5300 Bonn 1 F. R. of Germany 1 Dr. Pat Carpenter	Department of rsychology Carnegie-Mellon University Pittsburgh, PA 15213 1 Dr. William Chase Department of Psychology Carnegie Mellon University Pittshurch DA 1501	1 Dr. Lynn A. Cooper LRDC University of Pittsburgh 3939 O'Hara Street Pittsburgh, PA 15213	1 Dr. Diane Damos Arizona State University Department of Psychology Tempe, AZ 85287	1 Dr. Emmanuel Donchin Department of Psychology University of Illinois Champaign, IL 61820	1 LCOL J. C. Eggenberger DIRECTORATE OF PERSONNEL APPLIED RESEAR NATIONAL DEFENCE HQ 101 COLOHEL BY DRIVE OTTAMA, CANADA KIA	 1 ERIC Facility-Acquisitions 4633 Rugby Avenue Bethesda, MD 20014 1 Professor Reuven Feuerstein INCRI Rehov Karmon 6 Bet Hakerem Jerusalem Israel
2	Private Sector	<pre>1 Dr. John R. Anderson Department of Psychology Carnegie-Hellon University Pittsburgh, PA 15213 1 Dr. Nancv S. Anderson</pre>	Department of Psychology University of Maryland College Park, MD 20742	1 Dr. John Annett Department of Psychology University of Warwick Coventry CV4 7AJ	Encland 1 Psychological Research Unit Dept. of Defense (Army Office) Campbell Park Offices Canberra ACT 2600 AUSTRALIA	1 Dr. Alán Baddeley Medical Research Council Applied Psychology Unit 15 Chaucer Road Cambridge CB2 2EF ENGLAND	1 Dr. Patricia Baggett Department of Psychology University of Colorado Boulder, CO 80309	1 Dr. Jonathan Baron 80 Glenn Avenue Berwyn, PA 19312	1 Dr. Jackson Beatty Department of Psychology University of California Los Angeles, CA 90024 1 Dr. John Black	Yale University Box 11A. Yale Station New Haven, CT 06520 I DR. JOHN F. BROCK Honeywoll Systems & Research Center (MN 17-2318) 2600 Ridgeway Parkuay Minneapolis, MN 55413
UCSD/Elman & McClelland (NR 667-483) 18-Nov-82	Civilian Agencies	1 Dr. Susan Chipman Learning and Development National Institute of Education 1200 19th Street NM Washington, DC 20208	1 Chief, Paychological Reserch Branch U. S. Coast Guard (G-P-1/2/TP42) Mashington, DC 20593	1 Dr. Frank Withrow U. S. Office of Education 400 Maryland Ave. SW Weshington, DC 20202	1 Dr. Joseph L. Young, Director Menory & Cognitive Processes National Science Foundation Washington, DC 20550	·				

· .

1 Pr. Ann Langold Learning MD Center UNIVERSITY OF FULLOWIN UNIVERSITY OF CUCKAN UNIVERSITY OF CUCKAN UNI		Private Sector	Private Sector	Private Sector
1 Pr. Ann Lesson 1 Pr. Ann Lesson 1 Preming model 1 Pr. Steven E. Politoch 1 Streaming model 1 Pr. Steven E. Politoch 1 Pr. Mark mills 1 Pr. Steven E. Politoch 1 Pr. Mark mills 1 Pr. Steven E. Politoch 1 Pr. Mark mills 1 Pr. Steven E. Politoch 1 Pr. Mark mills 1 Pr. Steven E. Politoch 1 Pr. Mark mills 1 Pr. Steven E. Politoch 1 Pr. Mark mills 1 Pr. Steven E. Politoch 1 Pr. Mark mills 1 Pr. Mark mills 1 Pr. Mark mills 1 Pr. Mark model 1 Pr. Mark mills 1 Pr. Mark model 1 Pr. Mark model 1 Pr. Mark model 1 Pr. Mark mills 1 Pr. Mark mode				
University of Thisburgh Der Mitcherth Der Mitcherth Der Mitcherth Der Mitcherth Jiggo Untersity of Thisburgh The Processional Psychology Der Mitcherth Der Mitcherth Jiggo Untersity of Thisburgh Der Mitcherth Der Mitcherth Der Mitcherth Jiggo Untersity of Thisburgh Der Mitcherth Der Mitcherth Der Mitcherth Jiggo Untersity of Thisburgh Der Mitcherth Der Mitcherth Der Mitcherth Jiggo Totalestical Psychology Der Mitcherth Der Mitcherth Der Mitcherth Jiggo Totalestical Der Mitcherth Der Mitcherth Der Mitcherhold Jiggo Totalestical Der Mitcherth Der Mitcherhold Der Mitcherhold Jiggo Totalestical Der Mitcherhold Der Mitcherhold Der Mitcherhold Jiggo Totalestical Der Mitcherhold Der Mitcherhold Der Mitcherhold Jiggo Totalestical Der Mitcherhold Der Mitcherhold Der Mitcherhold <	Lear Univ 2020	Alan Lesgold	1 DR. PETER POLSON	1 Dr. David Shucard
 Brittenungt, N. 1250 F. Kuthel Lavine Bepartment Lavine Department Lavine Department	0608 0100	ning R&D Center	DEPT. OF PSYCHOLOGY	Brain Sciences Labs
Pittaburgi, M. 15260 Pritaburgi, M. 15260 Department of Expensional Paynology Department of Faynology Department of Faynology Inversity of Department of Faynology Inversity of Cregon Big Department of Faynology Department of Faynology D		ersity of ricesourgn) O'Hara Street	UNIVERSII OF COLORADO BOULDER, CO 80309	National Jewish Hospital Research Cente National Asthma Center
1 Pr. Michael Levine Pr. Michael Levine 1 Performent of Educational Paychology 201 Guartino Market Department of Educational Paychology 201 Guartino Market Department of Educational Paychology 201 Market Market Department of Educational Paychology 202 Market Market Department of Educational Paychology 203 Market Market Department of Educational Paychology 204 Market Market Department of Educational Paychology 205 Elem Area, Fourth Floor Department of Egucan St. Market 206 Market Market Department of Egucan St. Market 201 Societ Market Market 201	Pitt	sburgh, PA 15260		Denver, CO 80206
 Permento of Rivertinal Paychology Derivation Bilds. Permento of Riversity of Derever Derivation Bilds. Permento of Riversition Bilds. Permento of Derever Bilds. Permento of Bilds. Permento of Derever Bilds. Permento of		Michael louine	1 Dr. Steven E. Poltrock Decontment of Bevokalany	the second states and the second s
Dr. Market yor Illitois Dr. Market yor Illitois Dr. Market Muller Dr. Market Muller Comparation Dr. Market Muller Drampargin, IL (1801) Dr. Market Muller Depresendent of the Poarter Dr. Market Muller Dr. Market Muller Dr. Market Muller Depresendent of the Poarter Dr. Market Muller Dr. Market Muller Dr. Market Muller Dr. Market Muller Dr. Market Muller Dr. Alter Munro Dr. Market Teamset Dr. Alter Muro Dr. Market Teamset Dr. Alter Muro Dr. Market Teamset Dr. Alter Muro Dr. Market Teamset Dr. Loasid A Norman Her. Earst 2. Nothoopf Benaviore, Coopie Dr. Market Market Dr. Loasid A Norman Her. Earst 2. Nothoopf Dr. Loasid A Norman Her. Earst 2. Nothoopf Dr. Loasid A Norman Her. Earst 2. Nothoopf Dr. Loasid A Norman Her. Market A Norman Dr. Loasid A Norman Hernet A Norman Dr. Loasid A Norman Dr. Market A Norman Dr. Jesse Chansy Dr. Market A Norman Dr. Jostia, Changet A Norman Dr. Market A Norman Dr. Jostia, Changet A Norman Dr. Market A Norman Dr. Jostia, Changet A Norman Dr. Market A Norman Dr.	Denar	ational	Intversity of Denver	Program Director
University of Illinois Dr. Mile Poare Ommunic Tronght Corporation Dr. Mile Poare 1 pr. Mark Illie Dr. Mile Poare 1 pr. Alten Murco Dr. Alten Murco 1 pr. Donal A Morman Dr. Morea Jefferson St. Mm 1 pr. Donal A Morman Donation (11 alone for Poerea 1 pr. Donal A Morman Donation (11 alone for Poerea 1 pr. Donal A Morman Dr. Milin B. Murca 1 pr. Donal A Morman Dr. Milin B. Murca 1 pr. Donal A Morman Dr. Milin B. Murca 1 pr. Internation Dr. Milin B. Murca 1 pr. Internation Dr. Milin B. Murca 1 pr. Marka Poila Dr. Marka 1 pr. Marka Dr. Marka 1 p	210 5	Education Bldg.	Denver, CO 80208	Manpower Research and Advisory Services
Generation (Department of Psychology (Department of P	Unive	ersity of Illinois		Smithsonian Institution
1 Dr. Hark Miller Enducer Thought Graphoration Trip Near Mills Trip Near Mills Trip Near Mills Fano, 17 75075 Fano, 18 75075 Fano, 16 90277 Fano, 16 9027 Fano, 16 90277 Fano, 16 9027 Fano, 16 9027 Fano, 16 9027 Fano, 16 9027 Fano, 16 9037 Fano, 16 9039 Fano, 16 9039 Fano, 17 9270103 Fano, 17 9270103 Fano, 17 9270103 Fano, 17 92701 Fano, 17 9207 Fano, 17 9203 Fano, 17 9200 Fano, 17 9200 Fano, 17 9200 Fano, 17 9203 Fano, 17 9203 Fano, 17 9203 Fano, 17 9203 Fano, 17 9203 Fano, 17 9203 Fano, 18 90 9039 Fano, 18 90 9039	Champ	paign, IL 61801	1 Dr. Mike Posner	801 North Pitt Street
Gamputer Thruster Computer Thruster The state spread Pr. Addrew M. Rose Pr. Addrew M. Rose Pano. 7X 753 Thensis of frees of spread Pr. Addrew M. Rose Pr. Addrew M. Rose Pr. Addrew M. Rose Environit Tendonesy Laboratorias Bis Steme Area. Consid A Norman Bis Steme Area. Dr. Addrew M. Rose Dr. Addrew M. Rose Pr. Mathugton. DC 20007 Second Resch. CA 9003 San Diego Dr. Manan Dr. William B. Rouse Dr. Josta, CA 9003 San Diego Dr. Manan Norry W. Dr. Manan Norry W. Distribute Science, C-015 Dr. William B. Rouse Dr. Manan Norry W. Distribute Science, C-015 Dr. William B. Rouse Distribute Science, C-016 Dr. William B. Rouse Distribute Science, C-018 Dr. William B. Rouse Distribute Science, C-018 Dr. William B. Rouse Distribute Science, C-018 Dr. Will Barbart <t< td=""><td>1</td><td>Nark Willer</td><td>ucper when u raycholds University of Oregon</td><td>ALCOD VA PETINIEVATU</td></t<>	1	Nark Willer	ucper when u raycholds University of Oregon	ALCOD VA PETINIEVATU
17.1 West Plane, T YGUS Notrew M. Rose 12.1 Yinori Technic Statuce for Research 19 Allen Wurd Briviorial Technics (Notrew M. Rose 19 Allen Wurd Briviorial Technics (Notrew M. Rose 10 Allen Wurd Briviorial Technics 10 Allen Wurd Dr. Konald A Wormen 10 Allen Wurd Nashington, DC 20007 10 Torial A Wormen Dr. Konald A Wormen 10 Found A Wormen Nashington, DC 20007 10 Found A Wormen Dr. Multiam B. Mouse 10 Found A Wormen Murray Hill, NU 10774 10 Found A Wormen Dr. Multiam B. Mouse 10 Jor California, San Diego Constitution for Admistrial & Systems 11. Mater Allor Dr. Multiam B. Mouse 11. Subregation Constitution Area 11. Babregation Dr. Multiam B. Mouse 11. Babregation Constitution Area 11. Babregation Dr. Multiam B. Mouse 12. Mass W. Pallegrino Dr. Multiam Information Processing 13. Bill Dr. Janes W. Pallegrino 13. Bill Dr. Janes W. Pallegrino 14. Massadria, W. 2231 Dr. Arthur Samed 15. District <t< td=""><td>Compu</td><td>uter Thought Corporation</td><td>Eugene, OR 97403</td><td>1 Dr. Edward E. Smith</td></t<>	Compu	uter Thought Corporation	Eugene, OR 97403	1 Dr. Edward E. Smith
Trano, 1.M. 70/3 Trano, 1.M. 70/3 Trano, 1.M. 70/3 The Allin Murro Behavioral Technology laboratories Behaviory Laboratories Behavioral Technology Laboratories Behavioral Technology Laboratories Behavioral Technology Laboratories Behavioral Technology Laboratories Behavioral Technology Laboratories Behavioral Technology Laboratories Behavioral Technology Laboratories Dr. Bouth Morran Dr. Daniel A Norman Dr. Normal A Norman Dr. Daniel A Norman Dr. Normal A Norman Dr. Dati A Norman Dr. Normal A Norman Dr. Dati A Norman Benaviology Laboratories Dr. Jusco California, San Diego Dr. David Rumelhart Dr. Jesse Orlansky Dr. Jesse Orlansky Dr. Jesse Orlansky Dr. Jesse Orlansky Dr. Jesse Orlansky Dr. Jesse Orlansky Dr. Janes V. Poliegrino Dr. Jesse Orlansky Dir. Janes V. Poliegrino Dr. Jesse Orlansky Dir. Janes V. Poliegrino Dr. Jesse Orlansky Dir. Jesse Orlansky Dr. Povid Rum	1721	West Plane Parkway	- Dec 1 Decc	BOID BEFANEK & Newman, Inc.
Dr. Allen Muro Dr. Allen Muro Benavical Technology Laboratories Benavicy Laboratories Bestondo Beach. CA 90277 Br. Erst 2. Botkopf Bestondo Beach. CA 90277 Br. Laboratories Brit Laboratories Br. Laboratories Dr. Donatitute of california, San Diego Dr. William B. Russe Cosnitive Science. C-015 Br. William B. Russe Dr. Donatitution Ave. NM Dr. William B. Russe Constitute on human Factors Britlanet. GA 3032 Jajis Comstitute of Technology Gomolo Resch Dr. William B. Russe Domatitution Ave. NM Dr. William B. Russe Mashington, DC 20418 Dr. William B. Russe Joila, GA 2007 Datation Processing Jain Domatitution Ave. NM Mashington, DC 20418 Dr. William B. Russe Joila, GA 2033 Datation Processing Joila, GA 2031 Dr. Munan Information Processing Jaintuctor Dr. Processing La Joila, GA 3032 Joila (Gamperisty of Columna, Russe Dr. Arthur Sauel Joila (Jointa, Wasse Dr. Alexenter of Postology Joila (Jointa, Wasse Dr. Arthu	DUBTA	CINCL VI "O	a ur, wourdwin, nose American Institutes for Research	Cambridge MA 02138
Behavioral Technology Laboratories Washington, DC 2007 Behavioral Technology Laboratories Nor. Fourth Floor Badroid beach, C. 00277 Berl Laboratories Badroid beach, C. 00277 Brit Laboratories Badroid beach, C. 00277 Brit Laboratories Badroid beach, C. 0013 San Diego Dr. Donald A Horman Murray HIL, MJ 0794 Badroid Science, Corifs Brit Laboratories Badroid Science, Corifs Brit Laboratories Badroid Science, Corifs Brit Horteories Badroid Science, Corifs Brit Horteories Badroid Science, Corifs Brit Horteories Bashington, DC 20418 Dr. Jesse Orlansty Committee on Human Factors Atlanta, Gi 3032 2101 Constitution Are, MM Dr. Jesse Orlansty Bashington, DC 20418 Dr. Jesse Orlansty Bastilic For Derese Orlansty Dr. Anthur Samuellar Dr. Jesse Orlansty Dr.		Allen Munro	1055 Thomas Jefferson St. NW	
1845 Elema Ave., Fourth Floor 1845 Elema Ave., Fourth Floor 10r. bonald A Norman 10r. bonald A Norman 10r. bonald A Norman 50001 Constitution A Norman 10r. bonald A Norman 50001 Constitution A Norman 10r. bonald A Norman 50001 Constitute of Fechnology 10r. bonal Factors 111, NJ 07974 10r. castors 1014. of Castors 10r. test on human Factors 10001 of Industrial & Systems 118 Bin Eleme Analyses 10001 of Industrial & Systems 118 Bin Eleme Analyses 10001 of Industrial & Systems 118 Bin Eleme Analyses 1001 of Castor Perencilogy 118 Bin Eleme Analyses 1001 of Castor Perencilogy 118 Bin Eleme Analyses 1011 of Systems 118 Bin Eleme Analyses 1011 of Systems 118 Bin Eleme Analyses 1011 of Castor Perencilogy 118 Bin Eleme Analyses 1011 of Systems 118 Bin Eleme Analyses 1011 of Systems 118 Bin Eleme Analyses 111 Niele Station 118 Bin Eleme Analyses 111 Niele Station <td>Behav</td> <td>nology La</td> <td>Washington, DC 20007</td> <td>1 Dr. Richard Snow</td>	Behav	nology La	Washington, DC 20007	1 Dr. Richard Snow
Redondo Reach, CA 90277 1 Pr. Ensi 2. Rohkopf Pr. Donald A Norman Prens 2. Rohkopf Pr. Donald A Norman Reil Laboratories Priv. of California, San Diego Engineering Institute of Technology Univ. of California, San Diego School of Industrial & Systems La Jolia, CA 9203 San Diego La Jolia, CA 9203 San Diego Committee on Human Factors School of Industrial & Systems Committee on Human Factors Atlanta, GA 30332 2101 Constitution Nee NN New Humelhart 2101 Constitution Nee NN Intraviol Mumelhart 2101 Constitution Nee NN Intraviol Mumelhart 1 Pr. Jesse Orlansky Intraviol Mumelhart 1 Pr. Jesse Orlansky Intraviol Mumelhart 1 Pr. James W. Fellegrino Intraviol Munelhart 1 Pr. James W. Fellegrino Intraviol Munelhart 1 Dr. James W. Fellegrino Intraviol Munersity 1 Dr. James W. Fellegrino Intraviol Munersity 1 Dr. James W. Fellegrino Intraviol C Forlinia, Santia Burbers 2 Dr. James W. Fellegrino Intraviol C Forlinia, Santia Burbers 2 Dr. James W. Fellegrino Intraviol C Forlinia, Santia Burbers 3 Dr. James W. Fellegrino Intravisty 3 Dr. James W. Fellegrino Intraviol C Forlinia, Santia Burbers	1845		- -	School of Education
1Dr. bonald A NormanBell Laboratories1Dr. bonald A NormanCognitive Science, C-015Univ. of California, San DiegoLaboratora Hill, N 07974Lajvia, Ca 92093Sonol of Industrial & SystemsLajvia, Ca 92093Sonol of Industrial & SystemsLajvia, Ca 92093Dr. bark Muncheria, San DiegoLajvia, Ca 92093Dr. bark MuncheriaLajvia, Ca 92093Dr. bark MuncheriaSonol of Industrial, San DiegoDr. bark MuncheriaJashington, DC 20418Dr. bark MuncheriaSonol of School of Industrial & SystemsJashington, DC 20418Dr. hark actorsJashington, DC 20418Dr. hark actorsJashington, DC 20418Dr. hark actorsJashington, DC 20418Dr. hark actorJashington, DC 20418Dr. hark information ProcessingJastitue for Defense AnalysesJonla, CA 92093Joli N. Beauregard St.Dr. hark information ProcessingJastitue for DefenseAllanta, CA 92093Joli N. Beauregard St.Dr. hark informationJastitue for DefenseDilla, CA 92093Joli N. Beauregard St.Dr. hark informationJastitue for DefenseDilla, CA 92093Joli N. Beauregard St.Dr. hark flaven, CT 06520Santa BarbaraDr. Martha PolsonSanta BarbaraDr. Martha PolsonMr. L. FertulloPr. hark flaven, CT 06520Mr. Marent of PsychologyDr. Martha PolsonDr. Martha PolsonDr. Martha PolsonDr. Martha PolsonDr. Martha PolsonDr. Martha Pol	Redon		1 Dr. Ernst Z. Rothkopf	Stanford University
Dr. Dor. Jonald A MormanMurray Hill, MJ 07974Dr. Ordald A MormanNo. Science. CondDr. William B. PouseLa Jolla, Ch 9203Senolo of Industrial & SystemsLa Jolla, Ch 9203Senolo of Industrial & SystemsCommittee on Human FactorsDr. William B. PouseCommittee on Human FactorsEngineeringTornistitution Ave. NWDr. Natustrial & SystemsCommittee on Human FactorsSenolo of Industrial & SystemsCommittee on Human FactorsDr. Natustrial & SystemsConstitution Ave. NWDr. Pavid Rumein Information ProcessingDr. James V. PalegoDr. James Malyses101 Kaandria, VA 22311Dr. Agree of SocialDr. James V. PellegrinoDr. James V. PellegrinoSanta BarbaraCalifornia, San DiegoSanta BarbaraCanter for Human InformationSanta BarbaraCanter for Human InformationDr. James V. PellegrinoDr. Nature SanelSanta BarbaraCanter for Huwen, CT 06520Ph. Harbi V. 2207Dr. Nature SolneiderP. Martin FolsonDr. Watter SolneiderP. Martin FolsonDr. Watter SolneiderP. MartingTow, W. 2203Dr. Watter SolneiderProvensity of ColoradoDr. Watter SolneiderProvensity of ColoradoDr. Watter SolneiderP. Martin FolsonDr. Watter SolneiderP. Martin FolsonDr. Watter SolneiderP. MartingTow, W. 2003Dr. Watter SolneiderProvensity of ColoradoDr. Watter SolneiderProvensity of ColoradoDr. Watter Solneider <td< td=""><td></td><td></td><td>Bell Laboratories</td><td>Stanford, CA 94305</td></td<>			Bell Laboratories	Stanford, CA 94305
Univ. of California, San Diego 1 Pr. William B. Rouse Univ. of California, San Diego 1 Pr. Mattian B. Rouse Univ. of California, San Diego 1 Pr. Mattiants, GA 30332 1 Solia 1 Solia, CA 92093 1 Solia Committee on Human Factors 1 Solia Committee on Human Factors 1 Solia Committee of Numerian 1 Solia Committee of Numerian 1 Solia Conter of Numerian 2 Solia Dr. Jasse Orlansky 2 Solia Dr. Jasse Orlansky 1 Dr. Jasse Orlansky Dr. Arthur Samuel 1 Dr. Jasse V. Pollegrino Dr. Arthur Samuel 1 Dr. Jasse V. Pollegrino Dr. Arthur Samuel 1 Dr. Jasse V. Pollegrino Dr. Arthur Samuel 2 Solia Dr. Arthur Samuel 2 Sont Barbara Dr. Arthur Samuel <		Donald A Norman	Murray Hill, NJ 07974	
La Jolis, Ci 9203 Constitute of 10005 La Jolis, Ci 9203 Constitute on Human Factors H 811 1 Commattee on Human Factors H 811 Constitution Weins 1 Boils, Ci 9203 Constitution Weins 1 Boils, Ci 9203 Constitution Weins 1 Boils Constitution Weins 1 Boils Constitution Weins 1 Boils Dr. Jesse Orlansky 1 Dr. Jesse Orlansky Dr. Jesse Orlansky 1 Dr. Jesse Orlansky Dr. Jesse Orlansky 1 Dr. Jesse Orlansky Di Arthur Samuel 1 Dr. Jesse Orlansky Lavandria, Wa 22311 1 Dr. Jesse Orlansky Di Arthur Samuel 1 Dr. Jesse Orlansky Lavandria, Wa 22311 1 Dr. Jesse Orlansky Di Arthur Samuel Alexandria, Wa 22311 Tate University 1 Dr. Jesse Orlansky Di Arthur Samuel Alexandria, Wa 22311 Di Arthur Samuel 1 Dr. Jesse Orlansky Di Arthur Samuel 2 Mitersity of California, San Diego Di Arthur Samuel 2 Mitersity of California, San Diego Di Arthur Samuel 2 Mitersity of California, San Diego Di Arthur Samuel 2 Miteresty of California, San Diego <td< td=""><td></td><td></td><td>1 Dr bfillfom B Rouse</td><td>r Ur. Katuryn I. Spoent Devokology Denertment</td></td<>			1 Dr bfillfom B Rouse	r Ur. Katuryn I. Spoent Devokology Denertment
1 Committee on Human Factors School of Industrial & Systems 34 811 JE 81 34 811 School of Industrial & Systems 34 811 Engineering 34 811 For thuman Information Processing 36 811 net to Refer on Human Information Processing Industrial & Systems 2101 Constitution Ave. NW Ibr. Jesse Orlansky 1 Dr. Jesse Orlansky Ibr. Act Nuc School of Numer Information Processing 1 Br. James W. Pelgerino, Dila versity of California, San Diego 1 Dr. James W. Pelgerino, Dila versity 2 Brita Barbara, Ch 93106 New Haven, CT 06520 1 Mr. L. Petrullo New Haven, CT 06520 2 Pr. Martha Polson New Haven, CT 06520 1 Mr. L. Petrullo New Haven, CT 06520 2 Pr. Martha Polson New Haven, CT 06520 1 Dr. Martha Polson New Haven, CT 06520 1 Dr. Martha Polson Dr. Kalter Schneider	La Jo		Georgia Institute of Technology	Brown University
1 Committee on Human FactorsEngineering Engineering 318 g11Connettee on Human Factors 3101 Constitution Area 2101 Constitution Area 2101 Constitution Area ashington, DC 20418Engineering Atlanta, GA 30332 Center for Human Information Processing Univ. of California, San Diego La Jolla, G 209311 Dr. Jesse Orlansky Institute for Detense Analyses Institute for Detense Analyses 101 N. Beauregard St.1 Dr. David Rumelhart Center for Human Information Processing Univ. of California, San Diego La Jolla, G 2093 101 N. Beauregard St.1 Dr. Authur Samuel Yale University Dept. of Psychology Dept. of Psychology Dept. of Psychology Santa Barabara, CA 93106 Santa Barabara, CA 931061 Dr. Arthur Samuel Yale University Dept. of Psychology Dept. of Psychology Dept. of Psychology Dept. of Psychology Dept. of Psychology1 Dr. Authur Samuel Yale University Dept. of Psychology Dept. of Dsychology Dept. of Dsychology Dept. of Dsychology Dept. of Dsychology Duder, CO 803091 Dr. Walter Sohneider Dsychology Daniel			School of Industrial & Systems	Providence, RI 02912
JUN GUI Constitution Ave. NM Hashington, DC 20418 Atlanta, GA 30332 ZIOT Constitution Ave. NM Hashington, DC 20418 Dr. Javid Rumelhart That Lute for befenes Analyses Tastitute for befenes Analyses Dr. Javid Rumelhart That Lute for befenes Analyses La Jolla, GA 32093 Tor. James W. Pellegrino La Jolla, GA 92093 Tor. James W. Pellegrino Dr. Arthur Samuel Dr. James W. Pellegrino New Haven, CT 06520 Dr. James W. Pellegrino New Haven, CT 06520 Trabara, CA 93106 New Haven, CT 06520 Thr. L. Petrulio New Haven, CT 06520 Pept. of Psychology New Haven, CT 06520 Thr. L. Petrulio New Haven, CT 06520 Partment of Sonak New Haven, CT 06520 Thr. L. Petrulio New Haven, CT 06520 Pept. of Psychology New Haven, CT 06520 Dept. of Psychology Department of Computer Solence Pept. of Psychology Department of Solenter MLINGTON, W. 22207 New Haven, CT 06520 Dept. of Psychology Department of Solenter Pept. of Psychology Department of Solenter Pept. of Psychology New Haven, CT 06520 Pept. of Psychology New Haven, CT 06520 Pept. of Psychology New Haven, CT 06520 Pept. Mether New Haven, C	1 Commi	ittee on Human Factors		
Washington, DC 204181 Pr. David RumeLhart Center for Human Information Processing Univ. of California, San Diego Institute for Defense Analyses 1801 N. Beauregard St. Alexandria, VA 223111 Pr. Arthur Samuel Univ. of California, San Diego La Jolla, GA 920931 Dr. James W. Pellegrino University of California, Santa Barbara1 Dr. Arthur Samuel Tale University Dept. of Psychology Santa Barbara, CA 931061 Dr. Arthur Samuel Tale University Box 11A, Yale Station New Haven, CT 0652011 Mr. L. Petrullo Santa Barbara1 Dr. Noger Schank Tale University Dept. of Psychology Santa Barbara, CA 931061 Dr. Noger Schank Tale University Dept. of Psychology Box 11A, Yale Station New Haven, CT 0652011 Dr. Martha Polson Butuer soft Campus Box 3461 Dr. Walter Schenet Popartment of Psychology Dept. of 003091 Dr. Walter Schenet Popartment of Schenet Psychology Department Campus Box 3461 Dr. Walter Schenet Psychology Department Partment of Schenet Psychology Department Campus Por 3461 Dr. Walter Schenet Psychology Department Psychology Department Psychology Department Psychology Department Psychology Department Psychology Department1 Dr. Walter Schenet Psychology Department Psychology Department Psychology Department Psychology Department1 Dr. Walter Schenet Psychology Department Psychology Department Psychology Department		ri Prometitution Aus Mu	ALLANTA, GA 30332	I UT, KODETT STEFNDERG Dant of Devokalary
1 Dr. Jasse Orlansky 1 Dr. Jasse Orlansky 10 Dr. Jasse Orlansky 10 Dr. Jasse Orlansky 10 Dr. Jasse Orlansky 10 Dr. Jasse V. Pellegrino 100 Dr. Jasse W. Pellegrino 101 Dr. Jasse W. Pellegrino 101 Dr. Jasse W. Pellegrino 11 Dr. Jasse W. Pellegrino 11 Nersity of California, Sanuel 11 Yale University 11 New Haven, CT 06520 11 New Haven, CT 06520 </td <td>i da ela</td> <td>CONSTITUTION AVE. NN Enston DC 20418</td> <td>1 Dr David Rimalbart</td> <td>Velv. VI Fayenology Vale Intversity</td>	i da ela	CONSTITUTION AVE. NN Enston DC 20418	1 Dr David Rimalbart	Velv. VI Fayenology Vale Intversity
1 Dr. Jesse Orlansky Institute for Defense Analyses Institute for Defense Analyses Institute for Defense Analyses Institute for Defense Analyses Institute for Defense Analyses Istandria, VA 22311Univ. of California, San Diego La Jolla, CA 92093 Int. Athur Samuel Yale University Department of Psychology Santa Barabara, CA 93106Dr. Arthur Samuel Yale University Department of Sochology New Haven, CT 065201 Dr. James W. Pellegrino University of California, Santa Barabara, CA 93106111 Dr. James W. Pellegrino University of California, Santa Barabara, CA 93106111 Dr. Natha Polson Depr. of Psychology Santa Barabara, CA 93106111 Mr. L. Petrullo Santa Barabara111 Mr. L. Petrullo Santa Barabara111 Mr. Mater Santa <br< td=""><td></td><td></td><td>Conter for Numer Information Processing</td><td>Box 114 Yale Station</td></br<>			Conter for Numer Information Processing	Box 114 Yale Station
Institute for Defense AnalysesLa Jolla, CA 920931801 N. Beauregard St.101. Arthur Samuel1801 N. Bearragard St.101. Arthur Samuel1801 N. Barbara101. Yale University1802 Dept. of California,101. Role Schoology1803 Dept. of Sychology101. Role School1804 Haven, CT 0652011804 Haven, CT 0652011914 Haven	1 Dr. J	Jesse Orlansky	Univ. of California, San Diego	New Haven, CT 06520
1801 N. Beauregard St.1 Dr. Arthur SamuelAlexandria, VA 22311Tor. Arthur SamuelAlexandria, VA 22311Yale UniversityDr. James W. PellegrinoPepartment of PsychologyUniversity of California,Yale UniversitySanta BarbaraCA 93106Santa Barbara, CA 93106New Haven, CT 06520Dept. of PsychologyNew Haven, CT 06520Th. L. PetrulloPepartment of Computer SciencePM. L. PetrulloPepartment of Computer SciencePM. L. PetrulloPopartment of Computer SciencePM. L. Partabara, CA 93106New Haven, CT 06520Th. Martha PolsonPopartment of Computer SciencePartment of PsychologyNew Haven, CT 06520Th. Martha PolsonPr. Waiter SchneiderDr. Martha PolsonPr. Waiter SchneiderDapartment of PsychologyFantelUniversity of ColoradoChampaign, IL 61820Boulder, CO 80309Champaign, IL 61820	Insti	nse Ar	La Jolla, CA 92093	-
Alexandria, WA 22311Dr. Arthur SamuelAlexandria, WA 22311Tare University1Dr. James W. PellegrinoUniversity of California,Department of PsychologySanta BarbaraSanta BarbaraSanta Barbara, CA 93106New Haven, CT 06520Santa Barbara, CA 93106Nr. Roger SchankMr. L. PetrulloNr. Roger SchankMr. L. PetrulloPapartment of Computer Science2431 N. Edgewood StreetNew Haven, CT 06520AlkLINGTON, VA 22207New Haven, CT 06520Nr L. PetrulloP. Nather Polson293105New Haven, CT 06520Nr Martha PolsonNew Haven, CT 06520Dr. Martha PolsonNew Haven, CT 06520Dr. Watter ScienceNew Haven, CT 06520Boulder, CO 80309ColoradoBoulder, CO 80309Champaign, IL 61820	1801			1 Dr. Albert Stevens
1Dr. James W. Pellegrino University of California, Santa BarberaTale University Department of Psychology Box 114, Yale Station Box 114, Yale Station Santa Barbara1Santa Barbera Santa BarbaraCalifornia, Box 114, Yale Station Box 114, Yale Station Box 114, Yale Station Box 116, Yale Station Santa Barbara, CA 93106Department of Psychology Box 116, Yale Station Bor 114, Yale Station Bor 116, Yale Station F.O. 6052011Mr. L. Petrullo Santa Barbara, CA 931061Dr. Roger Schank Yale University Department of Computer Science P.O. Box 215811Mr. L. Petrullo Santa Barbara, CA 931061Dr. Matha Polson Polson12431 M. Edgewood Street Saltin KIINGTON, VA 222071Dr. Walter Schank Proven, CT 0652011Dr. Martha Polson Department of Psychology Campus Box 3461Dr. Walter Schneider Forstei Forstein CT 0652011Dr. Martha Polson Department of Psychology Campus Box 3461Dr. Malter Schneider Forstein CT 0652011Dr. Martha Polson Department of Psychology Campus Box 3461Dr. Malter Schneider Forstein CT 065201		andria, VA 22311	1 Dr. Arthur Samuel	Bolt Beranek & Newman, Inc.
Dr. Lames W. PellegrinoDepartment of Fsychology Butiversity of California, Santa Barabara, CA 93106Department of Fsychology But Haven, CT 065201Santa Barabara, CA 93106But Haven, CT 065201Santa Barabara, CA 93106Dept. of Fsychology Santa Barabara, CA 931061Dept. of Fsychology Santa Barabara, CA 93106New Haven, CT 065201Mr. L. PetrulloPepartment of Computer Solence P.O. Box 21581Nr. L. PetrulloPepartment of Computer Solence P.O. Box 21581Nr. L. PetrulloP. Mattha Polson1Dr. Martha PolsonDr. Walter Schneider Pepartment of Psychology Gampus Box 3461Dr. Martity of ColoradoDr. Malter Schneider Fordology Department Gampaign, IL 618201			Yale University	10 Moulton St.
Santa Barbara Dept. of Psychology Santa Barbara, CA 93106 Mr. L. Petrullo Santa Barabara, CA 93106 Mr. L. Petrullo 1 Mr. L. Petrullo 2431 M. Edgewood Street ARLINGTON, VA 22207 1 Dr. Martha Polson Department of Psychology Campus Box 346 Miversity of Colorado Boulder, CO 80309 Boulder, CO 80309 1 Mr. L. Pathan May Marken Mersity of Colorado Boulder, CO 80309 1 Mr. L. Pathan Marken Martha Polson Provention Marthan Marken Martha Polson Provention Marken Martha Polson Provention Marke	ur. u Univer	sames w. Peilegrino ersity of California	uepartment of Fsychology Box 114 Yale Station	Cambridge, MA 02238
Dept. of Fsychology Santa Barabara, CA 93106Dr. Roger Schank Tale University Department of Computer Science P.0. Bost 2431 N. Edgewood Street ARLINGTON, VA 22207Dr. Roger Schank Tale University Department of Computer Science P.0. Bost 3461Dr. Martha Polson Department of Psychology Campus Box 34611Dr. Waiter Schneider Psychology Boulder, CO 8030911Dr. Waiter Schneider Psychology Boulder, CO 803091		Barbara	New Haven CT D6520	1 DR DATRICK SUDDES
Santa Barabara, CA 931061 Dr. Roger SchankSanta Barabara, CA 931061 Dr. Roger SchankMr. L. PetrulloYale University1 Mr. L. Petrullo0 Department of Computer Science2431 N. Edgewood StreetP.o. Box 2158ARLINGTON, VA 22207New Haven, CT 065201 Dr. Martha Polson1 Dr. Waiter SchneiderDepartment of Psychology1 Dr. Waiter SchneiderCampus Box 346Gampus Box 346University of ColoradoChampaign, IL 61820Boulder, CO 80309Champaign, IL 61820		of Psychology		INSTITUTE FOR MATHFWATICAL STUDIES IN
Image: Marking of the second street Yale University STANFORD UNIVERSITY 1 Mr. L. Petrullo Partendent of Computer Science STANFORD, CA 94305 2431 M. Edgewood Street P.O. Box 2158 STANFORD, CA 94305 ARLINGTON, VA 22207 P.O. Box 2158 Inc. Perry W. Thorndyke ARLINGTON, VA 22207 Inc. Perry W. Thorndyke Perceptronics, Inc. 1 Dr. Martha Polson Inc. Walter Schneider 1 Dr. Perry W. Thorndyke Pepartment of Psychology Partment of Science 1 Dr. Walter Schneider Campartment of Psychology Fortantent Menio Park, CA 94025 University of Colorado Champalgn, IL 61820 1 Dr. Benton J. Underwood Dept. C 80309 Champalgn, IL 61820 1 Dr. Benton J. Underwood		Darabara, CA 93106	1 Dr. Roger Schank	THE SOCIAL SCIENCES
1 Mr. L. Petrullo Department of Computer Science STANFORD, CA 943C5 2431 N. Edgewood Street P.O. Box 2158 1 Dr. Perry W. Thorndyke ARLINGTON, VA 22207 New Haven, CT 06520 1 Dr. Perry W. Thorndyke ARLINGTON VA 22207 1 Dr. Perry W. Thorndyke Perceptronics. Inc. Perceptronics. Inc. 545 Middlefield Road. Department of Psychology Psychology Department Menlo Park, CA 94025 Campus Box 346 603 E. Daniel 1 Dr. Benton J. Underwood Duiversity of Colorado Dorado 1 Dr. Benton J. Underwood Boulder, CO 80309 Department of Psychology Department of Psychology			Yale University	STANFORD UNIVERSITY
2431 N. Edgewood StreetP.O. Box 2158ARLINGTON, VA 22207New Haven, CT 065201 Dr. Perry W. ThorndykeARLINGTON, VA 22207New Haven, CT 065201 Dr. Perry W. ThorndykePerceptronics, Inc.545 Middlefield Road,Perceptronics, Inc.545 Middlefield Road,Perceptronics, Inc.545 Middlefield Road,Department of PsychologyPsychology DepartmentCampus Box 346603 E. DanielUniversity of ColoradoChampaign, IL 61820Boulder, CO 80309Dotter of Psychology	1 Mr • L	. Petrullo	Department of Computer Science	STANFORD; CA 94305
AKLINGTON, VA 22207 ID. Perry M. Thoradyke Aven, CT 06520 D. Perry M. Thoradyke Perceptronics, Inc. Perceptronics, Inc. 1 Dr. Walter Schneider 545 Middlefield Road, Peychology Department Menlo Park, CA 94025 Campus Box 346 Model Park, CA 94025 For Son Sunder, CO 80309 Department Diversity of Colorado Champaign, IL 61820 Dept. of Park, CA 94025 Dept. of Park, CA 94025 Dept. of 94	2431 h	N. Edgewood Street	P.O. Box 2158	
1 Dr. Martha Polson 1 Dr. Walter Schneider 545 Middlefield Road, Department of Psychology Psychology Department 645 Middlefield Road, Campus Box 346 603 E. Daniel University of Colorado 1 Dr. Benton J. Underwor Boulder, CO 80309 Champaign, IL 61820 1 Dr. Benton J. Underwor	ARLINC	GTON, VA 22207	New Haven, CT 06520	1 Dr. Perry W. Thorndyke
Department of Paychology Paychology Pepartment Menio Park, CA 94025 Campus Box 346 University of Colorado Champaign, IL 61820 1 Dr. Benton J. Underwor Boulder, CO 80309	1 Dr M	artha Doleon	1 Dr Voltar Schneiden	
Campus Box 346 University of Colorado Boulder, CO 80309	-	thent of Psychology	Psychology Department	
orado Champaign, IL 61820		s Box 346	603 E. Daniel	
	Univer Decision	rsity of Colorado	Champaign, IL 61820	1 Dr. Benton J. Underwood
	apTnog	er, CO 80309		Dept. of Psychology
				Northwestern University

•

Private Sector

- 1 DR. GERSHON WELTMAN PERCEPTRONICS INC. 6271 VARTEL AVE. WOODLAND HILLS, CA 91367
- 1 Dr. Keith T. Wescourt Perceptronics, inc. 545 Middlefield Road, Suite 140 Menlo Park, CA 94025
- 1 William E. Whitten Bell Laboratories 2D-610 Holmdel, NJ 07733
- 1 Dr. Christopher Wickens Department of Psychology University of Illinois Champaign, IL 61820

UCSD/Elman & McClelland (NR 667-483) 18-Nov-82