# Optimization and Operations Research in Mitigation of a Pandemic

### Yinyu Ye

Department of Management Science and Engineering Institute of Computational and Mathematical Engineering Stanford University Stanford, CA 94305, U.S.A

> Frontiers in AI and Robotics 2020 July 19

Thanks to Cottle, Glynn, Iglehart, Luenberger, and Saunders for their helps in preparing the presentation

## Contents

Operations Research: An interdisciplinary-science-based and datadriven strategy/policy/decision making process/system under complex/uncertain/dynamic environments.

- Inventory and Risk Pooling of Medical Equipment/Resources in a Pandemic
- New Norm: Operation/Optimization helps to maintain Social Distancing
- Indoor GPS and Tracking by Sensor Network for Contact-Tracing
- Dynamic and Equitable Region Partitioning for Hospital/Health-Care Services
- Efficient Public Good Allocating under Tight Capacity Restriction via Market Equilibrium Mechanisms/Platforms

# Inventory and Risk Pooling of Medical Equipment/Resources in a Pandemic Managing Uncertainty

### The War of Ventilators: Inventory Management in Uncertain Environments – Decentralization vs. Centralization



I want 30,000

You ask too much!

# Governors Fight Back Against Coronavirus Chaos: 'It's Like Betting on eBay With 50 Other States' (New York Times, March 31, 2020)

There is a "bizarre situation" in which every state buys its own ventilators, pitting them against each other in bidding war. The federal government, Fema, should have been the purchasing agent: buy everything and then allocate by need to the states. However, Fema gets involved and starts bidding and even drives up the price.

### Beat Uncertainty Through Safety Stock: How Many to Order

The order quantity  $q^*$  satisfies:

 $\operatorname{Prob}(D \le q^*) = 0.99$ 

$$\Rightarrow F(q^*) = 0.99$$

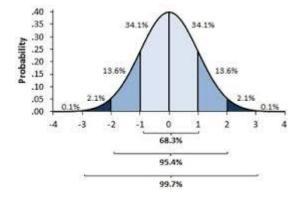
Consider  $D \sim N(10000,9000^2)$ 

The needed quantity of ventilators is

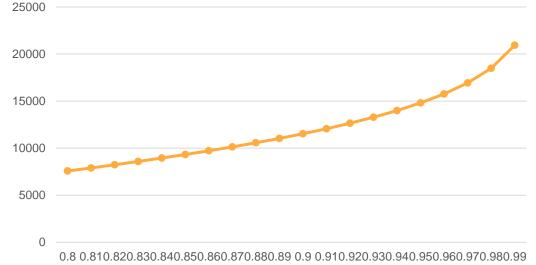
$$q^* = \mu + F_{norm}^{-1}(0.99) * \sigma$$

$$= 10000 + 2.3263 * 9000$$

$$= 30937$$
Safety Stock 1500
1000
500





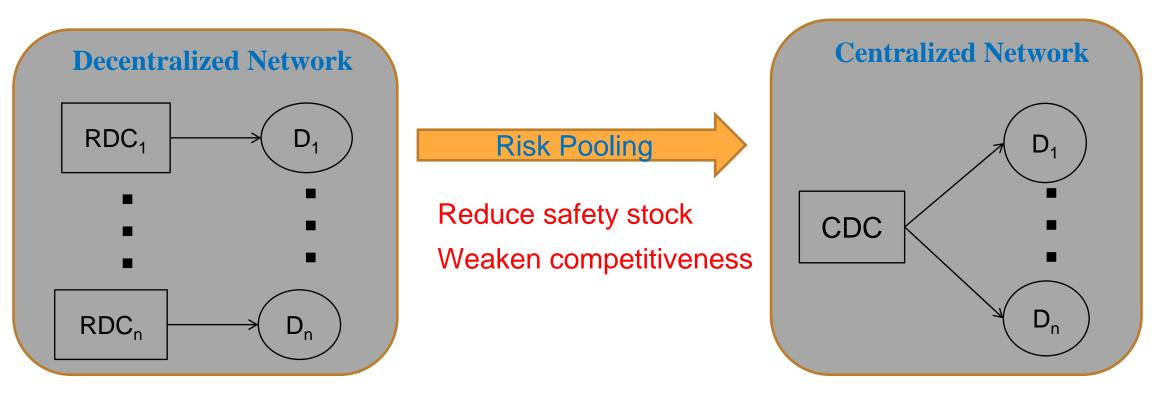


Guarantee Level

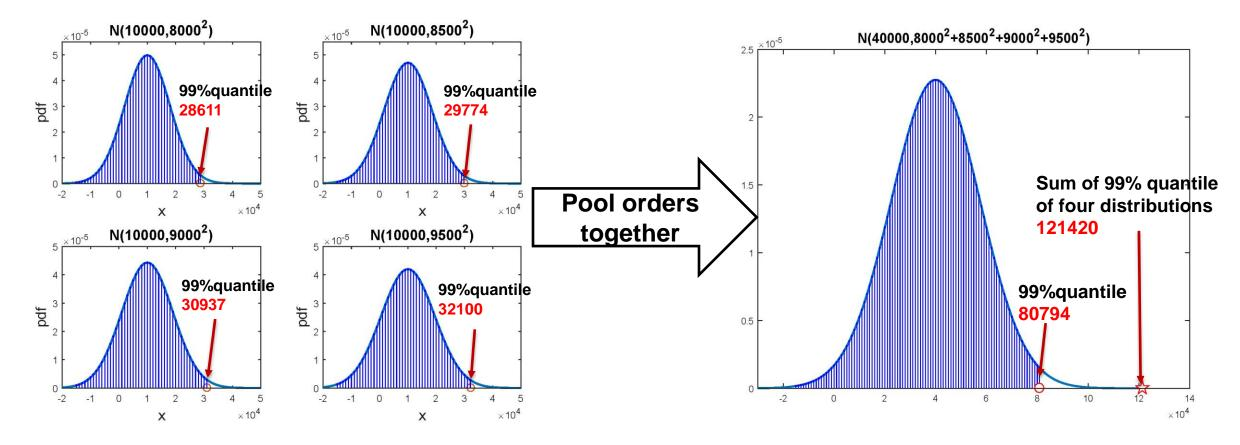
## **Inventory Network Management: Risk Pooling via Centralization**

### How many ventilators to order for COVID-19?

- The number of patients is random and follows a certain distribution  $F(\cdot)$
- Desired guarantee level : 99%



### **Inventory Network Management:** Centralization vs. Decentralization

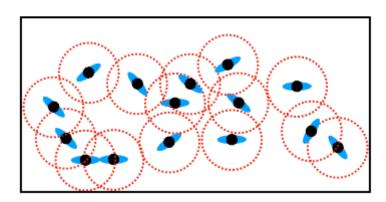


\*Even though they may be correlated, the variance can still be reduced due to time delays... New York and 6 Other States Form Consortium to Buy Vital COVID-19 Supplies to Fight 'Totally Inefficient' Process (*Time, MAY 3, 2020*)

# New Norm: Operation/Optimization helps to maintain Social Distancing Discrete Optimization Solution

## **Social Distancing: Mathematical Implication and Solution**





Accommodate max# of people in finite space with sufficient distance from each other

> Math Representation of SD  $||x_i - x_j||_2 \ge 6$ nonconvex in position variables x.

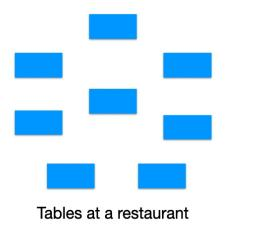
### **Two Scenarios**

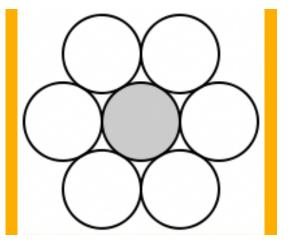
### People accommodated **Discretely**

- Indoors: theater, restaurant, school, etc.
- Combinatorial/discrete optimization
- The Max-Independent Set Model

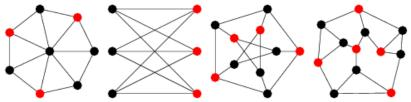
### People accommodated Continuously

- Outdoors: beach, square, etc.
- Non-convex continuous optimization
- The Kissing Problem





### **Max-Independent Set Problem**



Given seats in a theater, find an arrangement of maximum seats such that no two seats are within the unsafe distance Given a graph G, find a subset of vertices of maximum cardinality

such that no two vertices in the subset are directly connected

**IP** Formulation of Max-independent Set Problem

$$\begin{array}{ll} \max_{x} & \sum_{i} x_{i} \\ \text{s.t.} & x_{i} + x_{j} \leq 1 \quad (i, j) \in E \\ & x_{i} \in \{0, 1\} \quad \forall i \end{array}$$

Whether a vertex appears in the

Max-independent set problem is NP Hard, but approximation is possible on planar graphs

(Chiba, Norishige, T. Nishizeki, and N. Saito, 1982)

**Convex relaxation can be applied to find upper bound** (Lovasz, and L, 1979)

# New Extension: Humanized Arrangement?

What if we allow families/friends to sit together?

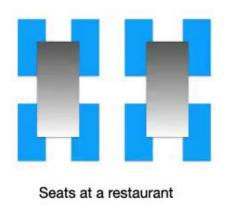
- Potentially more people accommodated
- Independent Set fails to capture the extension
- Max-Independent Set Problem with Clusters
- Can be formulated as 0-1 integer programming



#### **IP** Formulation for Seat Assignment

р

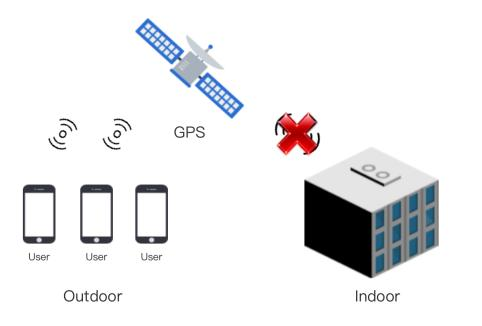
$\max_{\mathbf{x}}$ subject to	$\sum_{i=1}^{m} \sum_{p=1}^{n} x_{ip}$	
Subjectio	$\sum m$	
	$\sum_{i=1}^{m} x_{ip} \leq 1$	orall p
	$\sum_{p=1}^{n} x_{ip} \leqslant 1$	$\forall i$
	$x_{ip} + x_{jq} \leqslant 1$	$\forall \; \mathrm{strangers}  i, j, \mathrm{close} \; \mathrm{seats}  p, q$
	$x_{ip} \in \{0, 1\}$	orall i, p
		· -
	Whether person <i>i</i> is assigned to seat	

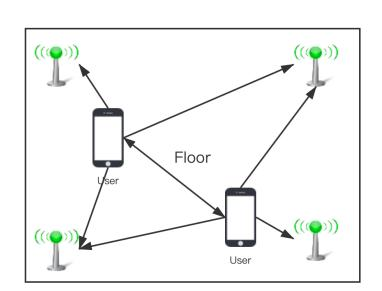


# Indoor GPS and Tracking of Sensor Network for Contact-Tracing Semidefinite Optimization Solution

## **Indoor Trajectory Tracking Sensor Localization Problem**

### **Identify trajectory during pandemic**







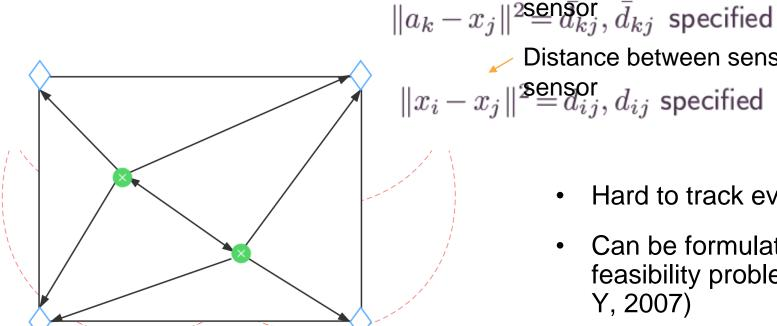
#### **Outdoors: Using GPS**

### **Indoors: Using Indoor Signal Anchors**

### **Sensor Network Localization (SNL)**

Given m anchor points  $a_1, \ldots, a_m \in \mathbb{R}^d$  whose locations are known and n sensors points  $x_1, \ldots, x_n \in \mathbb{R}^d$  $x_n \in \mathbb{R}^d$  whoses locations we wish to determine. Furthermore, we are given the Euclidean distance  $d_{ij}$  between  $a_k$  and  $x_j$  for some k, j and  $d_{ij}$  between  $x_i$  and  $x_j$  for some i, j. The Sensor Localization Problem is to find a realization of  $x_1, \ldots, x_n$  such that

Distance between anchor and



Distance between sensor and

$$|-x_j|| \stackrel{sensor}{=} \stackrel{a_{ij}}{d_{ij}}, d_{ij}$$
 specified

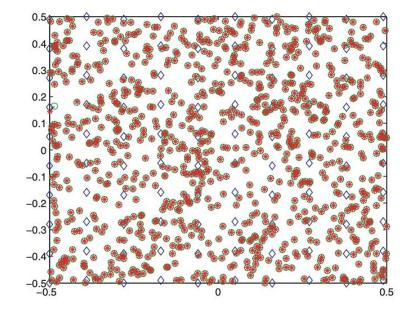
- Hard to track even for d = 1
- Can be formulated and relaxed as SDP feasibility problem (Biswas and Y 2004; So and Y, 2007)

## **SNL Solution by Semidefinite Programming**

Let 
$$X = [x_1, \ldots, x_n] \in \mathbb{R}^{d \times n}$$

$$\begin{split} \min_{X,Y} & 0 \\ \text{s.t.} & e_{ij}^{\top}Ye_{ij} = d_{ij}^{2} , \bar{d}_{kj} \text{ specified} \\ & (a_{k};e_{j})^{\top} \begin{pmatrix} I_{d} & X \\ X^{\top} & Y \end{pmatrix} (a_{k};e_{j}) = \bar{d}_{kj}^{2} , d_{ij} \text{ specified} \\ & Y = X^{\top}X \end{split}$$

$$\begin{aligned} \text{Relax } Y \succeq X^{\top}X \text{ and let } Z = \begin{pmatrix} I_{d} & X \\ X^{\top} & Y \end{pmatrix} \succeq 0 \\ & \min_{Z} & 0 \\ \text{s.t.} & Z_{1:d,1:d} = I_{d} \\ & (\mathbf{0};e_{ij})(\mathbf{0};e_{ij})^{\top} \bullet Z = d_{kj}^{2} , d_{ij} \text{ specified} \\ & (a_{k};e_{j})(a_{k};e_{j})^{\top} \bullet Z = \bar{d}_{kj}^{2} , \bar{d}_{kj} \text{ specified} \\ & Z \succeq 0 \end{aligned}$$

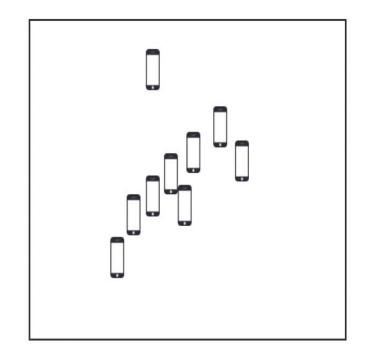


- Relaxation is tight for uniquely localizable graph
- Solution could be slow
- But can be acceleration by edge-based SDP (Wang et al. 2008)

### Real-Time Sensor Network Tracking (SNT)

(Naber & Ye 2020, Wang & Ding 2008)

- Work under milder conditions
- A real-time version of sensor localization problem
- Retrieve moving trajectory and predict
- A combination of ESDP for tracking and Gradient Method for error minimization



#### Edge-based Relaxation

Objects move subject to linear differential equation  $\frac{dX(t)}{dt} = AX(t) + Zt + C$ 

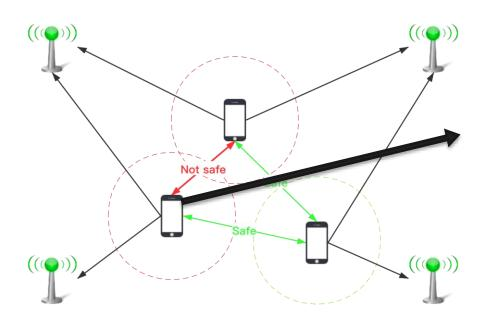
$$\begin{split} \min_{\gamma} & \sum_{i=1}^{n} \eta_i \gamma_i^2 \\ \text{s.t.} & \gamma_i \geq \frac{X(t_i) - X(t_{i-1})}{t_i - t_{i-1}} - AX(t_i) - Zt_i - C \quad , \forall i \\ & \gamma_i \geq -\frac{X(t_i) - X(t_{i-1})}{t_i - t_{i-1}} + AX(t_i) + Zt_i + C \quad , \forall i \\ & A, C, Z \in \Lambda \end{split}$$
  
A least-squares problem

## Simple Distance Checking and Enforcing I

#### Primitive distancing enforcement



#### High-tech Solution for Distancing Alarming

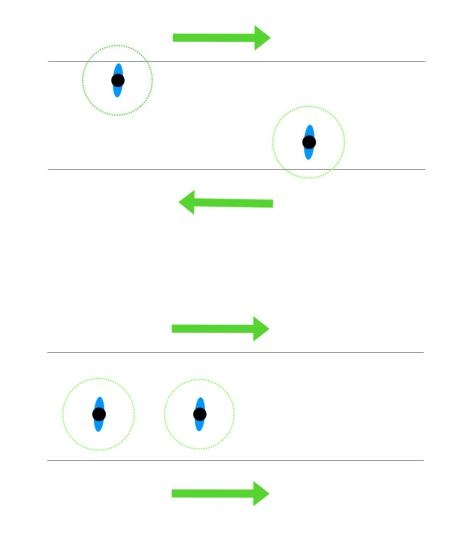




## Simple Distance Checking and Enforcing II

# One-Way or Two-Way for pedestrian environments?

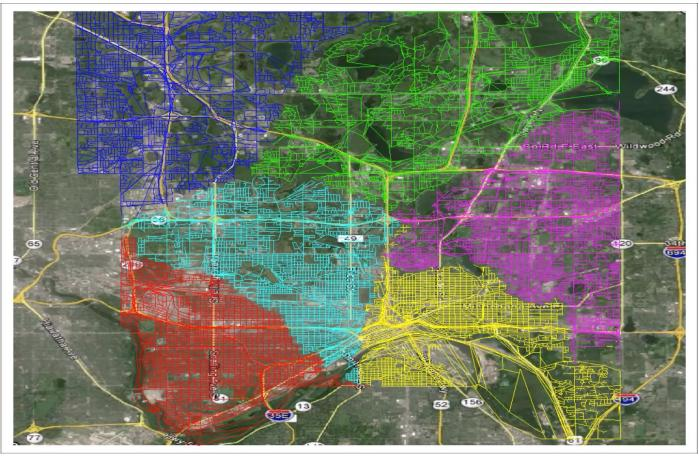




# Dynamic and Equitable Region Partitioning for Hospital/Health-Care Services Computational Geometry Solution

## **Dynamic Hospital Service Region Partitioning**

### **Computational Geometry Theory/Algorithm**



### **Input Data:**

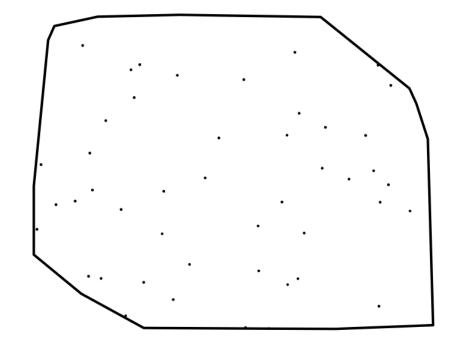
- Hospital location and capacity
- Pandemic density distribution prediction

### Planning:

Partition the city into multiple regions such that

- Each region has a hospital nearby
- Each hospital will not be overrun
- Can be easily adjusted by input data change

### **Plane-Geometry Problem Statement and Theorem**



*n* points are scattered inside a convex polygon *P* (in 2D) with *m* vertices. Does there exist a partition of *P* into *n* sub-regions satisfying the following:

Each sub-region is a convex polygon

- Travel convenience

Each sub-region contains one point

- Service center for the region

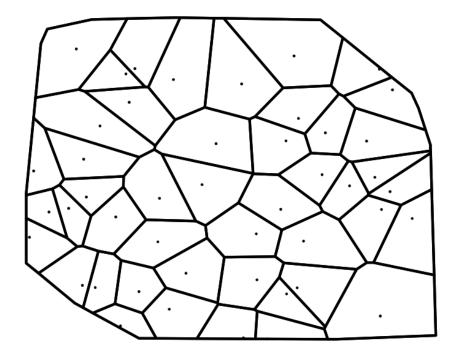
All sub-regions have equal area

- Load balance

**Theorem** Not only does such an equitable partition always exist, but also we can find it exactly in running time  $O(Nn \log N)$ , where N = m + n.

Armbruster, Carlsson and Y, 2012

### **Related Problem: Voronoi Diagram**

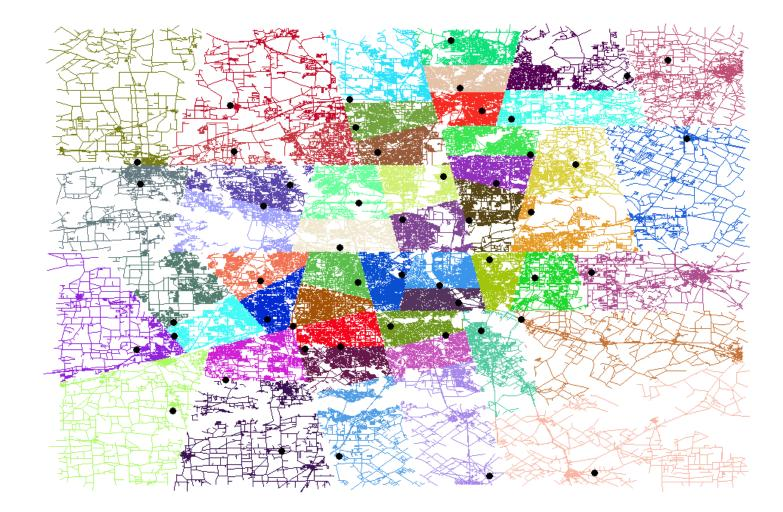


Voronoi Diagram: draw a middle perpendicular line between every two points.

The partition satisfies the first two properties (each sub-region is convex and contains one point), but the sub-regions have different areas.


In practice one can adjust the boundary to achieve the third property

### **Equitable Partition with Nonuniform Density Partition**



# Efficient Public Good Allocating under Tight Capacity Restriction via Market Equilibrium Mechanisms/Platforms

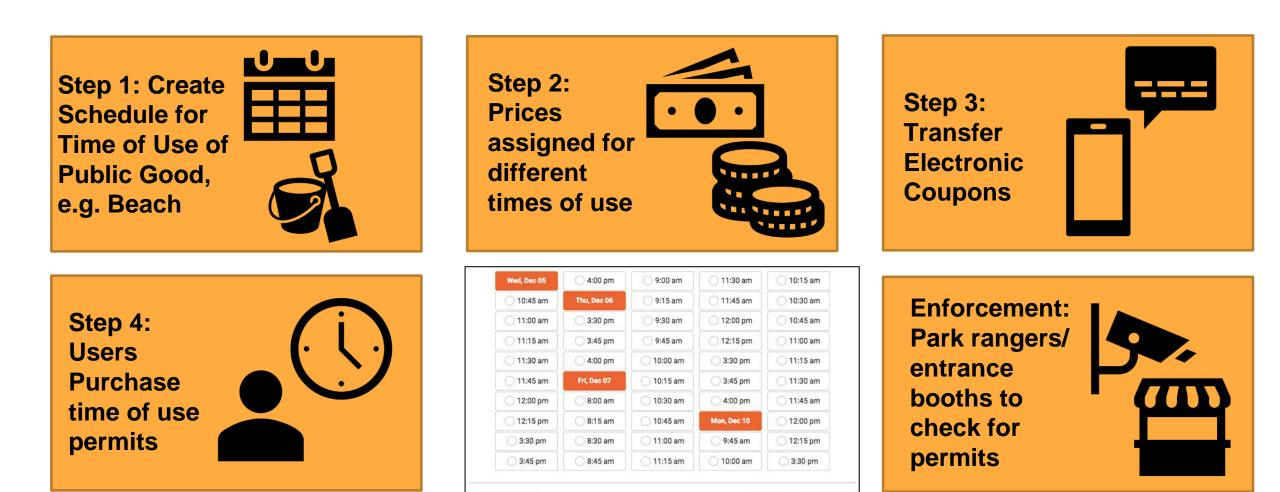
### The Need for Efficient Public Good Allocation-Market Equilibrium Model



Either open: An overcrowded open beach

Or closed: a completely empty beach generating no value to society

### An overview of our Solution



SKIP

BACK

### **Pathway to Setting Fisher Prices**

 Addressing Step 2: How can we set appropriate prices for different times of use given that the mechanism does not have complete information on everyone's utilities or constraints?

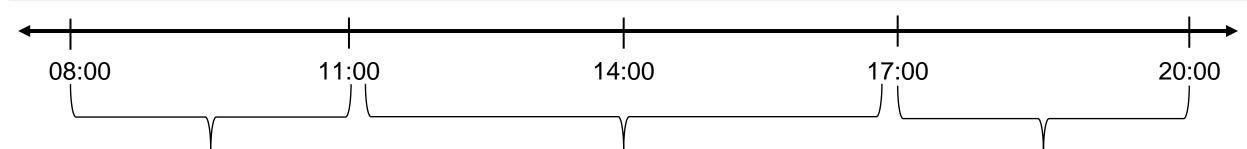


Through our proposed pricing scheme that generalizes the Fisher Market framework, customers will purchase permits in a "controlled" manner resulting in neither overcrowded or underused public resources

### **Ideal Outcome**

To achieve an Intermediate between the two extreme scenarios, open or closed, through "Time of Use" goods

Create different time zones and people purchase permits to use the beach at one time-zone so that the population density on beach can be upper limited





## The Fisher-Market with Budget and Physical Constraints Centralized vs Decentralized Decision Making

- In the social optimization problem Choose:  $\lambda_i = \sum_t r_{it}$ • Main Result 1: KKT Equivalence of
- Main Result 1: KKT Equivalence of Social and Individual Optimization Problems

The dual of capacity constraints is the equilibrium price vector

• How do we obtain the perturbation parameter

**Fixed-Point Iterations** 

Jalota, Qi, Pavone and Y, 2020

Individual Optimization Problem:

## Grouping and "Time of Use" for School/Class?

- Create pods/clusters. Children/students form groups/pools of about 12 and stay together all day, avoiding contact with other pods. Test every group as ONE example for possible infection (if positive then test individuals in the group) before schools open.
- Partial days. Keep classed smaller by splitting the children into groups. For example, one group comes to school one day and the other group the next day. The rest of the work is done at home. The split could also be morning/afternoon.



• Split classes into either Zoom or In-Person. Also create pods for university in-person classes for course discussions and team projects.

### **Summaries for Mitigation of a Pandemic and Economy Reopening**

- Strategies: The goal is not to eradicate virus but to reduce the ultimate fatality rate by frequent sample testing...
- Policies: Differentiate high and low risk groups...
- Operations: Centralized and mobilized task-force, inventory management of materials/equipment, Efficient public spaces/goods allocation for social distancing...
- Methodologies: Based on Sciences/Technologies such as Mathematical Optimization, Computer Monte Carlo Simulation, Statistical and Machine Learning, Mechanism Designs ...
- Reopen Economy: Low-risk groups return to work, Lean and agile supplychain, Algorithm-based machine decisioning and robotics...