**RESEARCH ARTICLE** 



# Convex optimization over risk-neutral probabilities

Shane Barratt<sup>1</sup> · Jonathan Tuck<sup>1</sup> · Stephen Boyd<sup>1</sup>

Received: 18 August 2022 / Revised: 8 April 2023 / Accepted: 8 April 2023 / Published online: 26 April 2023 © The Author(s), under exclusive licence to Springer Science+Business Media, LLC, part of Springer Nature 2023

## Abstract

We consider a collection of derivatives that depend on the price of an underlying asset at expiration or maturity. The absence of arbitrage is equivalent to the existence of a risk-neutral probability distribution on the price; in particular, any risk neutral distribution can be interpreted as a certificate establishing that no arbitrage exists. We are interested in the case when there are multiple risk-neutral probabilities. We describe a number of convex optimization problems over the convex set of risk neutral price probabilities. These include computation of bounds on the cumulative distribution, VaR, CVaR, and other quantities, over the set of risk-neutral probabilities. After discretizing the underlying price, these problems become finite dimensional convex or quasiconvex optimization problems, and therefore are tractable. We illustrate our approach using real options and futures pricing data for the S&P 500 index and Bitcoin.

# **1 Introduction**

The arbitrage theorem is a central result in finance originally proposed by Ross (1973). For a market with a finite number of investments and possible outcomes, the arbitrage theorem states that there either exists a probability distribution (called a *risk-neutral probability*) over the outcomes such that the expected return of all possible investments is nonpositive (i.e., arbitrage does not exist), or there exists a linear combination of the investments that guarantees positive expected return (i.e., arbitrage exists). The *no-arbitrage assumption* is that financial markets are arbitrage-free. For the most part, this holds, since if the markets were not arbitrage-free, someone would take advantage of the arbitrage, changing the price until it no longer exists. Under the no-arbitrage assumption, a notable implication of the arbitrage theorem is that a risk-neutral probability serves both as a conceivable distribution over the outcomes and as a certificate ensuring that arbitrage is impossible.

Stephen Boyd boyd@stanford.edu

<sup>&</sup>lt;sup>1</sup> Stanford University, 254 Packard EE Building, Stanford, CA 94305, USA

For a given market, the set of risk-neutral probabilities is a polyhedron, and arbitrage is impossible if the set is nonempty. We can verify that the market is arbitrage-free by finding a point in the feasible set of a particular system of linear equalities. Apart from verifying the no-arbitrage assumption, this set has many other uses. For example, it has been used for projecting onto the set of risk-neutral probabilities using various distance measures (e.g.,  $\ell_2$  norm,  $\ell_1$  norm, and KL-divergence) (Rubenstein 1994; Jackwerth and Rubinstein 1996; Stutzer 1996; Buchen and Kelly 1996; Jackwerth 1999; Branger 2004), as well as for computing bounds on option prices given moments or other information (Bertsimas and Tsitsiklis 1997; Bertsimas and Popescu 2002; Jackwerth 2004). These methods have been applied to various derivative markets, including equity indices (Bates 2000; Äijö 2008), currencies (Castrén 2004), and commodities (Melick and Thomas 1997). We consider nonparametric models of riskneutral probabilities in this paper; another viable option is to consider parametric models, i.e., choose a distribution and fit its parameters to observed pricing data (see, e.g., (Bahra 1997; Jackwerth 1999) and the references therein). We note that once a risk-neutral distribution is found, it is often used to construct stochastic processes of the price of the underlying asset, e.g., as a binomial tree (Rubenstein 1994; Jackwerth 1996). Risk-neutral probabilities have also been used to infer properties of investor's utility functions (Att-Sahalia and Lo 2000; Jackwerth 2000).

In this paper we consider the general problem of minimizing a convex or quasiconvex function over the (convex) set of risk-neutral probabilities. By considering convex optimization problems, finding a solution is tractable, and indeed has linear complexity in the number of outcomes, which lets us scale the number of outcomes to the tens of thousands. Moreover, the advent of domain-specific languages (DSLs) for convex optimization, e.g., CVXPY (Diamond and Boyd 2016; Agrawal et al. 2018), make not just solving, but also formulating these problems straightforward; they require just a few lines of a high-level language such as Python. We show that there are many useful applications of convex optimization problems over risk-neutral probabilities, which encompass a lot of prior work, including computation of bounds on expected values of arbitrary functions of the expiration price, estimation of the risk-neutral probability using other information, computation of bounds on the cost of existing or new investments, and sensitivities of various quantities to the cost of each investment. We illustrate a number of these applications using real derivatives pricing data for the S&P 500 index and Bitcoin.

There are a number of notable limitations to our approach. First, we require the number of outcomes to be finite and reasonably small. Suppose, e.g., that we tried to apply our approach to American-style options, which can be exercised at any time up until expiration. Even if we discretized the price of the underlying asset and time, the number of outcomes would be exponentially large, since we would need to consider the price of the asset at each time point until expiration. (We note however that precise valuation and optimal exercise of American options is still mostly an unsolved problem.) Second, we consider static investments, i.e., the investment is fixed until expiration. This precludes multi-period investment models (Duffie 2010), dynamic hedging strategies that are at the core of derivative pricing models like the Black-Scholes model (Black and Scholes 1973; Merton 1973), as well as treatment of American options, since we need to decide whether to exercise an option or not based

on the current price. Despite these limitations, we find that our approach can be very useful in practice and is also very interpretable, as demonstrated by our examples in Sect. 4.

**Outline** The remainder of the paper is organized as follows. In Sect. 2 we describe the setting of the paper, define risk-neutral probabilities, and give a characterization of the set of risk-neutral probabilities. In Sect. 3 we present the problem of convex optimization over risk-neutral probabilities and give a number of applications of this problem. Finally, in Sect. 4, we illustrate our approach on real derivatives pricing data for the S&P 500 Index and Bitcoin.

# 2 Risk-neutral probabilities

**Setting** We consider a market for an asset, referred to as the *underlying*, with a number of derivatives that provide payoffs at the same future date or time, referred to as expiration or maturity. We assume that there are *n* possible investments that include, e.g., buying or (short) selling the underlying, as well as buying or selling (writing) derivatives. We let p > 0 denote the price of the underlying at expiration.

**Payoff** The payoff function  $f_i : \mathbf{R}_+ \to \mathbf{R}$  denotes the dollar amount received (or paid, if negative) per unit held of the *i*th investment; we give some examples of payoff functions below. If we own a quantity  $w_i \ge 0$  of the *i*th investment, then at expiration, we would receive  $f_i(p)w_i$  dollars. (We note that we do not discount payoffs at the risk-free rate, but we could easily do this in our formulation.)

**Cost** We let  $c \in \mathbb{R}^n$  denote the cost in dollars to acquire one unit of each investment  $(c_i < 0 \text{ means that we are paid to acquire the investment})$ . The cost is the ask price if we are purchasing and the negative bid price if we are selling, adjusted for fees and rebates. If we acquired a quantity  $w_i \ge 0$  of the *i*th investment, it would cost us  $c_i w_i$  dollars, and the return of our investment, at expiration, would be  $(f_i(p) - c_i)w_i$  dollars.

### 2.1 Examples of payoff functions

In this section we give some examples of payoff functions (see, e.g., Hull (2006) for an overview of various derivatives).

**Underlying** In many cases we can directly invest in the underlying. We allow both going long (buying), and going short (selling borrowed shares). Going long in the underlying has a payoff function

$$f(p) = p,$$

and going short in the underlying has the payoff function

$$f(p) = -p.$$

**European options** A European option is a contract that gives one party the right to buy or sell an underlying asset at an agreed upon strike price. If the right is to buy the underlying asset (a call option), the option will only be exercised if the underlying asset (a put option), the option will only be exercised if the underlying asset (a put option), the option will only be exercised if the underlying price is less than the strike price. Under this logic, the payoff functions for buying European options with a strike price *s* are

$$f^{\text{call}}(p) = (p-s)_+, \quad f^{\text{put}}(p) = (p-s)_-,$$

where  $x_+ = \max(x, 0)$  and  $x_- = (-x)_+$ . The payoff function for selling (writing) a European option is

$$f^{\text{w,call}}(p) = -f^{\text{call}}(p), \quad f^{\text{w,put}}(p) = -f^{\text{put}}(p).$$

**Futures** Futures are contracts that obligate the buyer of the contract to buy or sell the underlying asset at an agreed upon strike price. A long futures contract means the party must buy the underlying asset at that strike price. Denoting the strike price of the future by *s*, the payoff for buying a long futures contract is

$$f(p) = p - s.$$

A short futures contract means the party must sell the underlying asset at that strike price. The return function for buying a short futures contract is

$$f(p) = s - p.$$

**Binary options** A binary option is a contract that pays either a fixed monetary amount or nothing depending on the underlying's price. For example, a binary option that pays the buyer one dollar if the underlying asset is above a strike price *s* has a payoff function

$$f(p) = \begin{cases} 1 & p \ge s, \\ 0 & \text{otherwise.} \end{cases}$$

If we sell that same binary option, the payoff function is

$$f(p) = \begin{cases} -1 & p \ge s, \\ 0 & \text{otherwise.} \end{cases}$$

#### 2.2 Discretized outcomes

For the remainder of the paper we will work with a discretized version of the price p, meaning it can only take one of m values  $p_1, \ldots, p_m$ , where we assume  $p_1 < p_2 < \cdots < p_m$ . (We note that the discretization can be unequally spaced.) Since

the methods that we describe involve convex optimization, they scale well (and often linearly) with m (Boyd and Vandenberghe 2004); this implies that m can be chosen to be large enough that the discretization error is negligible.

We can define a probability distribution over p as a vector  $\pi \in \mathbf{R}^m$ , with  $\operatorname{Prob}(p = p_i) = \pi_i$ . Such a vector is in the set

$$\Delta = \{ \pi \in \mathbf{R}^m \mid \pi \ge 0, \ \mathbf{1}^T \pi = 1 \},\$$

i.e., the probability simplex in  $\mathbf{R}^m$ .

#### 2.3 The set of risk-neutral probabilities

**Payoff matrix** We can summarize the payoffs of each investment for each possible outcome with the payoff matrix  $P \in \mathbf{R}^{m \times n}$ , with entries given by

$$P_{ij} = f_j(p_i), \quad i = 1, \dots, m, \quad j = 1, \dots, n$$

Here  $P_{ij}$  is the payoff in dollars per unit invested in investment *j*, if outcome *i* occurs. **Arbitrage** Let  $w \in \mathbb{R}^n_+$  denote an investment vector, meaning we invest in a quantity  $w_i$  of the *i*th investment, and hold these investments until expiration. The overall investment will cost us  $c^T w$  now, and our expected payoff at expiration will be  $\pi^T P w$ , meaning our expected return is  $(P^T \pi - c)^T w$ . Arbitrage is said to exist if there exists an investment vector that guarantees positive expected return, i.e., there exists  $w \ge 0$  with  $(P^T \pi - c)^T w > 0$ . Equivalently, arbitrage is said to exist if the homogeneous linear program (LP)

maximize 
$$(P^T \pi - c)^T w$$
  
subject to  $w \ge 0$ , (1)

with variable w, is unbounded above.

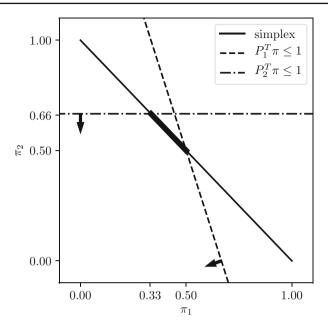
The set of risk-neutral probabilities We say that  $\pi$  is a *risk-neutral probability* (or *no-arbitrage distribution*) if arbitrage is impossible, that is, if the optimal value of problem (1) is bounded. By LP duality (von Neumann 1947; Dantzig 1963) or the Farkas lemma (Farkas 1902), (1) is bounded if and only if  $P^T \pi \leq c$ . This means that the *set of risk-neutral probabilities* is the (convex) polyhedron

$$\Pi = \{ \pi \in \Delta \mid P^T \pi \le c \}.$$

We note that if  $\Pi$  is empty, then arbitrage exists. We can interpret  $\pi \in \Pi$  as a distribution over the outcomes for which it is impossible to invest and receive positive expected return.

Another interpretation Consider the problem

maximize t  
subject to 
$$Pw - (c^Tw)\mathbf{1} \ge t\mathbf{1},$$
 (2)  
 $w \ge 0,$ 



**Fig. 1** An example of the set of risk-neutral probabilities  $\Pi$ , denoted by the thick line segment. Here  $P_i$  denotes the *i*th column of *P* 

with variable w. (This problem is equivalent to problem 1.) If it is unbounded above, then for every R > 0, there exists an investment vector w that guarantees our return will be at least R, no matter what the outcome is. The dual is

maximize 0  
subject to 
$$\pi \in \Pi$$
, (3)

with variable  $\pi$ . Therefore, another interpretation of  $\pi \in \Pi$  is as a *certificate* guaranteeing that it is impossible to always have positive return regardless of the outcome. **Example** Suppose there are n = 2 investments, m = 2 outcomes, the prices are c = (1, 1), and the payoff matrix is

$$P = \begin{bmatrix} 3/2 & 0\\ 1/2 & 3/2 \end{bmatrix}.$$

Then the set of risk-neutral probability distributions is

$$\Pi = \{ (x, 1 - x) \mid 1/3 \le x \le 1/2 \}.$$

We visualize the construction of this set in Fig. 1.

🖄 Springer

#### 3 Convex optimization over risk-neutral probabilities

The general problem of convex optimization over risk-neutral probabilities is

minimize 
$$L(\pi)$$
  
subject to  $\pi \in \Pi$ , (4)

with variable  $\pi$ , where  $L : \mathbb{R}^m \to \mathbb{R} \cup \{+\infty\}$  is convex (or quasiconvex). We use infinite values of L to encode constraints.  $\Pi$  is a polyhedron, so (4) is a convex optimization problem (Boyd and Vandenberghe 2004). In general problem (4) does not have an analytical solution, but we can numerically find the global optimum efficiently using modern convex optimization solvers (Boyd and Vandenberghe 2004). All of the problems we describe below (and many others) are readily expressed in a few lines of code using domain specific languages for convex optimization, such as CVX (Grant and Boyd 2008, 2014), CVXPY (Diamond and Boyd 2016; Agrawal et al. 2018), Convex.jl (Udell et al. 2014), or CVXR (Fu et al. 2019).

#### 3.1 Functions of the price

Suppose  $g : \mathbf{R} \to \mathbf{R}$  is some function of the underlying's price at expiration; the expectation of g is

$$\mathbf{E}g(p) = \sum_{i=1}^{m} \pi_i g(p_i),$$

which is a linear function of  $\pi$ . Some examples of functions of the price include:

- *The price* Here g(p) = p. The expected value is the expected price.
- The return on an investment. Here  $g(p) = \sum_{i=1}^{n} (f_i(p) c_i) w_i$  for an investment  $w \in \mathbf{R}^n_+$ . The expected value is the expected return of the investment.
- Indicator functions of arbitrary sets Here g(p) = 1 if p ∈ C and 0 otherwise, for some set C ⊆ R. The expected value is Prob(p ∈ C).

**Bounds on expected values** We can compute lower and upper bounds on expected values of functions of the price by respectively letting  $L(\pi) = \mathbf{E}g(p)$  and  $L(\pi) = -\mathbf{E}g(p)$  and solving problem (4). For example, we could compute bounds on the expected price or the return on a given investment.

**Bounds on ratios of expected values** If we have another function f of the price, and g(p) > 0, then the function

$$\frac{\mathbf{E}f(p)}{\mathbf{E}g(p)} = \frac{\sum_{i} \pi_{i} f(p_{i})}{\sum_{i} \pi_{i} g(p_{i})},$$

is quasilinear. We can find bounds on this ratio by minimizing and maximizing this quantity, both of which are quasiconvex optimization problems. For example, we can

compute bounds on **Prob** $(p \in A | p \in B)$  for two sets  $A \subseteq \mathbf{R}$  and  $B \subseteq \mathbf{R}$ , since it is equal to

$$\frac{\operatorname{Prob}(p \in A \cap B)}{\operatorname{Prob}(p \in B)}.$$

**CDF** The cumulative distribution function (CDF) of g is the function

$$F(x) = \operatorname{Prob}(g(p) \le x) = \sum_{g(p_i) \le x} \pi_i,$$

which, for each x, is linear in  $\pi$ . For example, if g(p) = p, then F(x) is just the CDF of the price. We can compute lower and upper bounds on the CDF at  $x = p_1, \ldots, p_m$ , by minimizing and maximizing F(x) subject to  $\pi \in \Pi$ .

**VaR** The value-at-risk of g(p) at probability  $\epsilon \in [0, 1]$  is defined as

$$\operatorname{VaR}(g(p); \epsilon) = \inf\{\alpha \mid \operatorname{Prob}(g(p) \le \alpha) \ge \epsilon\} = F^{-1}(\epsilon),$$

where  $F^{-1}(\epsilon) = \inf\{x \mid F(x) \ge \epsilon\}$  (Duffie and Pan 1997). From the bounds on the CDF, we can compute bounds on the value at risk as

$$F_{\max}^{-1}(\epsilon) \le \mathbf{VaR}(g(p); \epsilon) \le F_{\min}^{-1}(\epsilon).$$

**CVaR** The conditional value-at-risk of g(p) at probability  $\epsilon$  is defined as (see, e.g., Rockafellar and Uryasev (2000))

$$\mathbf{CVaR}(g(p);\epsilon) = \inf_{\beta} \left(\beta + \frac{\mathbf{E}(g(p) - \beta)_{+}}{1 - \epsilon}\right) = \min_{i} \left(p_{i} + \sum_{j=1}^{m} \pi_{j} \frac{(g(p_{j}) - p_{i})_{+}}{1 - \epsilon}\right),$$

which is a concave function of  $\pi$ . Therefore, we can find an upper bound on **CVaR** by letting  $L(\pi) = -$ **CVaR** $(g(p); \epsilon)$ . Since conditional value-at-risk is bounded below by value-at-risk,  $F_{\text{max}}^{-1}(\epsilon)$  is a (trivial) lower bound.

**Constraints** We can incorporate upper or lower bounds on the expected values of functions of the price as linear inequality constraints in the function *L*. These linear inequality constraints can be interpreted as adding another investment. For example, if we add the constraint  $a^T \pi \leq b$  for  $a \in \mathbf{R}^m$  and  $b \in \mathbf{R}$ , this is the same as if we had originally included an investment with a payoff function  $f(p_i) = a_i$  and cost *b*.

#### 3.2 Estimation

**Maximum entropy** We can find the maximum entropy risk-neutral probability by letting

$$L(\pi) = \sum_{i=1}^{m} \pi_i \log(\pi_i).$$

**Minimum KL-divergence** Given another distribution  $\eta \in \Delta$ , we can find the closest risk-neutral probability distribution to  $\eta$  as measured by Kullback–Leibler (KL) divergence by letting

$$L(\pi) = \sum_{i=1}^{m} \pi_i \log(\pi_i/\eta_i).$$

**Closest log-normal distribution** We can approximately find the closest log-normal distribution to  $\Pi$  by performing the following alternating projection procedure, starting with  $\pi_0 \in \Pi$ :

• Fit a log-normal distribution to  $\pi_k$  with mean and variance

$$\mu = \sum_{i=1}^{m} \pi_i \log(p_i), \quad \sigma^2 = \sum_{i=1}^{m} \pi_i (\log(p_i) - \mu)^2.$$

- Discretize this distribution, resulting in  $\eta_k \in \Delta$ .
- Set  $\pi_{k+1}$  equal to the closest risk-neutral probability distribution to  $\eta_k$ , in terms of KL-divergence. If  $\pi_{k+1}$  is close enough to  $\eta_k$ , then quit.

For better performance, this process may be repeated for various  $\pi_0 \in \Pi$ .

#### 3.3 Bounds on costs

Suppose that we want to add another investment, and would like to come up with lower and upper bounds on its cost subject to the constraint that arbitrage is impossible, i.e., there exists a risk-neutral probability distribution. Suppose the payoff function of the new investment is  $f(p_i) = (p_{\text{new}})_i$ , where  $p_{\text{new}} \in \mathbf{R}^m$ . We can find lower and upper bounds on the cost of this new investment by respectively letting  $L(\pi) = p_{\text{new}}^T \pi$  and  $L(\pi) = -p_{\text{new}}^T \pi$  and solving problem (4). (Bertsimas and Popescu 2002, Sect. 3) were among the first to propose computing bounds on option prices based on prices of other options.

**Validation** We can check whether our prediction is accurate by holding out each investment one at a time and comparing the lower and upper bounds that we find with the true price.

#### 3.4 Sensitivities

Suppose *L* is convex and let  $\lambda^* \in \mathbf{R}^n_+$  denote the optimal dual variable for the constraint  $P^T \pi \leq c$  in problem (4), and let  $L^*(c)$  denote the optimal value as a function of *c*.

A global inequality For  $\Delta c \in \mathbf{R}^n$ , the following global inequality holds (Boyd and Vandenberghe 2004, Sect. 5.6):

$$L^{\star}(c + \Delta c) \ge L^{\star}(c) - (\lambda^{\star})^T \Delta c.$$

**Local sensitivity** Suppose  $L^*(c)$  is differentiable at *c*. Then  $\nabla L^*(c) = -\lambda^*$  (Boyd and Vandenberghe 2004, Sect. 5.6). This means that changing the costs of the investments by  $\Delta c \in \mathbf{R}^n$  will decrease  $L^*$  by roughly  $(\lambda^*)^T \Delta c$ .

### 4 Numerical examples

We implemented all examples using CVXPY (Diamond and Boyd 2016; Agrawal et al. 2018), and each required just a few lines of code. The code and data for all of these examples have been made freely available online at www.github.com/cvxgrp/ cvx\_opt\_risk\_neutral

#### 4.1 Standard & poor's 500 index

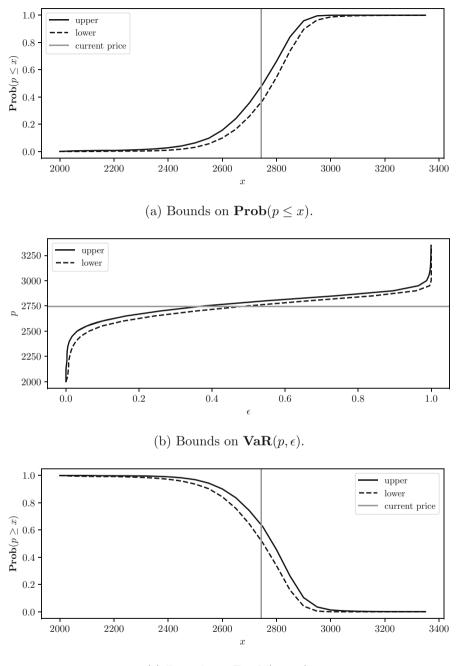
In our first example, we consider the Standard & Poor's 500 index (SPX) as the underlying, which is a market-capitalization-weighted index of 500 of the largest publicly traded U.S. companies, and excludes dividends. We gathered the end-of-day (EOD) best bid and ask price of all SPX options on June 3, 2019, as well as the price of the index, which was 2744.45 dollars, from the OptionMetrics Ivy database via the Wharton Research Data Services [1].

We discretized the expiration price from 1500 to 3999.50 dollars, in 50 cent increments, resulting in m = 5000 outcomes. We allowed six possible investments: buying or selling puts, buying or selling calls, and buying or selling the underlying. The payoffs for each of these investments are described in Sect. 2. The cost of each investment is the ask price if buying, the negative bid price if selling, plus a 65 cent fee for buying/selling each option (which at the time of writing are the fees for the TD Ameritrade brokerage), and a 0.3% fee for buying or selling the underlying.

We consider the options that expire 25 days into the future, on June 28, 2019. There were 112 puts and 81 calls expiring on June 28 that had non-empty order books, i.e., had at least one bid and ask quote. Therefore, we allow n = 2(112 + 81) + 2 = 388 investments.

**Functions of the price** We calculated bounds on the expected value of the expiration price. The lower bound was 2745.77 dollars and the upper bound was 2747.03 dollars. We then computed bounds on the probability that the expiration price is 20% below the current price, given that the expiration price is less than the current price; this probability was found to be between 0.4% and 2%. We also computed bounds on the CDF, complementary CDF (CCDF), and VaR of the expiration price, and plot these bounds in Fig. 2.

**Estimation** We computed the maximum entropy risk-neutral distribution, as well as the (approximately) closest log-normal distribution to the set of risk-neutral probabilities. The closest log-normal distribution was  $\log(p) \sim \mathcal{N}(7.917, 0.05)$ . Via Monte-Carlo simulation, we found that the annualized volatility of the index, assuming this log-normal distribution, was 19%, which is on par with SPX's historical volatility of 15%. The resulting distributions are visualized in Fig. 3, and appear to be heavy-tailed to



(c) Bounds on  $\operatorname{\mathbf{Prob}}(p \ge x)$ .

Fig. 2 SPX example. Bounds on CDF, VaR, and CCDF

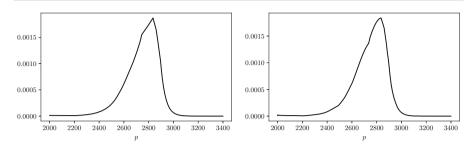


Fig. 3 SPX example. Left: maximum entropy risk-neutral distribution; Right: closest log-normal distribution

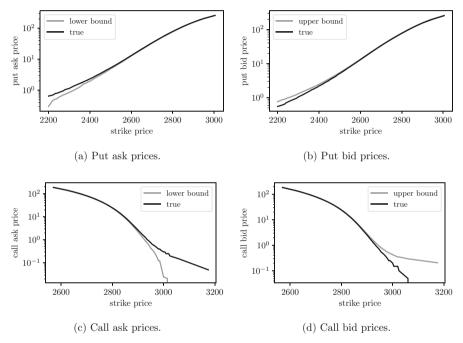


Fig. 4 SPX example. Bounds on costs

the left, meaning a large decrease in price is more probable than a large increase in price.

**Bounds on costs** We held out each put and call option one at a time and computed bounds on their bid and ask prices. In Fig. 4 we plot our computed lower and upper bounds along with the true prices. We observe that the bounds seem to be quite tight, and indeed bound the observed prices.

#### 4.2 Bitcoin

In our next example, we consider the crypto-currency Bitcoin as the underlying. As derivatives, we use Deribit European-style options and futures, whose underlying is

Table 1 Bitcoin example. Dual   variables for entropy maximization problem	Investment	c <sub>i</sub>	$\lambda_i^{\star}$
	Short underlying	-9847.65	0.001
	Buy 9000 call	1191.268	0.001
	Write 18000 call	-19.69	0.0004
	Buy 10000 call	659.63	0.0004
	Buy 8000 call	1973.96	0.0002

the Deribit BTC index, which is the average of six leading BTC-USD exchange prices: Bitstamp, Bittrex, Coinbase Pro, Gemini, Itbit, and Kraken. We gathered the prices of March 27, 2020 Bitcoin options and futures on February 20, 2020 using the Deribit API [15].

We discretized the expiration price from 5 to 29995 dollars, in 5 dollar increments, resulting in m = 6000 outcomes. We allow six possible investments: buying or selling puts, buying or selling calls, and buying or selling futures. The cost of each investment is the ask price if buying, the negative bid price if selling, plus a 0.04% fee for option transactions, a 0.075% fee for buying futures, and a 0.025% (market-maker) rebate for selling futures (which at the time of writing are the fees for the Deribit exchange).

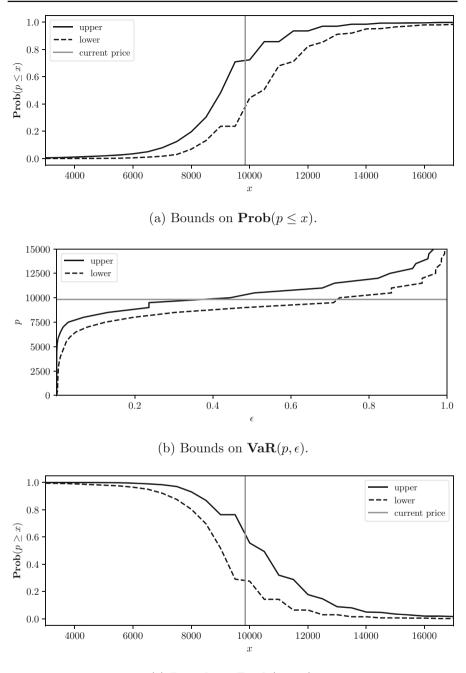
In total, there were 16 puts and 19 calls expiring on March 27, with strike prices ranging from 4000 to 18000. This means there were n = 2(16+19)+2 = 72 possible investments.

**Functions of the price** We calculated bounds on the expected value of the expiration price. The lower bound was 9847.7 dollars and the upper bound was 9852.57 dollars. We also computed bounds on the CDF, CCDF, and the value-at-risk of the expiration price. In Fig. 5 we plot these bounds.

**Estimation** We computed the maximum entropy risk-neutral distribution, as well as the (approximately) closest log-normal distribution to the set of risk-neutral probabilities. The closest log-normal distribution was  $log(p) \sim \mathcal{N}(9.174, 0.204)$ . Via Monte-Carlo simulation, we found that the annualized volatility of the index, assuming this log-normal distribution, was 71.8%. The resulting distributions are visualized in Fig. 6, and appear to be heavy-tailed to the right, which is the opposite of the S&P 500 example.

**Bounds on costs** We held out each put and call option one at a time and computed bounds on their bid and ask prices. In Fig. 7 we plot our computed lower and upper bounds along with the true prices. We observe that the bounds are quite tight, and indeed bound the observed prices.

**Sensitivities** We computed the optimal dual variable of the constraint  $P^T \pi \leq c$  for the entropy maximization problem. In Table 1 we list the five largest dual variables, along with their corresponding investments and costs. We observe that shorting the underlying, as well as buying/writing various calls have the most effect on the maximum entropy risk-neutral probability. For example, if we decrease the price of the 9000 call by ten dollars, then the entropy will decrease by at least 0.01.



(c) Bounds on  $\operatorname{\mathbf{Prob}}(p \ge x)$ .

Fig. 5 Bitcoin example. Bounds on CDF, VaR, and CCDF

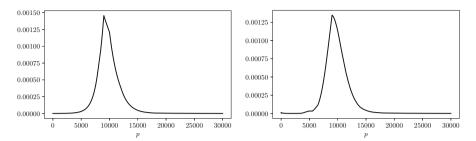


Fig. 6 Bitcoin example. Left: maximum entropy risk-neutral distribution; Right: closest log-normal distribution

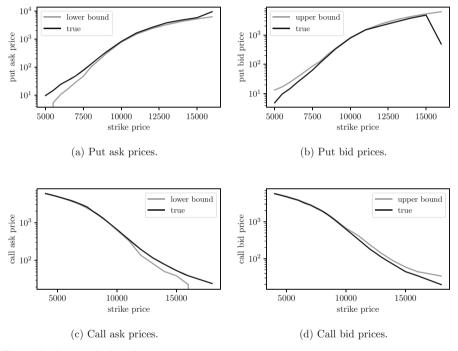


Fig. 7 Bitcoin example. Bounds on costs

# **5** Conclusion

In this paper we described applications of minimizing a convex or quasiconvex function over the set of convex risk-neutral probabilities. These include computation of bounds on the cumulative distribution, VaR, conditional probabilities, and prices of new derivatives, as well as estimation problems. We reiterate that all of the aforementioned problems can be tractably solved, and due to DSLs, are easy to implement. A potential avenue for future research is use the set of risk-neutral probabilities for multiple expiration dates to somehow connect the distribution of the underlying's price movements between those dates. **Acknowledgements** Data from Wharton Research Data Services was used in preparing this paper. S. Barratt is supported by the National Science Foundation Graduate Research Fellowship under Grant No. DGE-1656518. J. Tuck is supported by the Stanford Graduate Fellowship in Science & Engineering.

### References

- Agrawal A, Verschueren R, Diamond S, Boyd S (2018) A rewriting system for convex optimization problems. J Contr Decis 5(1):42–60
- Äijö J (2008) Impact of US and UK macroeconomic news announcements on the return distribution implied by FTSE-100 index options. Int Rev Financ Anal 17(2):242–258
- Art-Sahalia Y, Lo A (2000) Nonparametric risk management and implied risk aversion. J Econom 94(1– 2):9–51
- Bahra B (1997) Implied risk-neutral probability density functions from option prices: theory and application
- Bates D (2000) Post-'87 crash fears in the S&P 500 futures option market. J Econom 94(1–2):181–238 Bertsimas D, Popescu I (2002) On the relation between option and stock prices: a convex optimization approach. Operat Res 50(2):358–374
- Bertsimas D, Tsitsiklis J (1997) Introduction to linear optimization. Athena Scientific
- Black F, Scholes M (1973) The pricing of options and corporate liabilities. J Polit Econ 81(3):637-654
- Boyd S, Vandenberghe L (2004) Convex optimization. Cambridge University Press, Cambridge
- Branger N (2004) Pricing derivative securities using cross-entropy: an economic analysis. Int J Theoret Appl Finance 7(01):63–81
- Buchen P, Kelly M (1996) The maximum entropy distribution of an asset inferred from option prices. J Financ Quant Anal 31(1):143–159
- Castrén O (2004) Do options-implied RND functions on G3 currencies move around the times of interventions on the JPY/USD exchange rate?
- Dantzig G (1963) Linear programming and extensions. Princeton University Press,
- Deribit. Deribit API V2.0.0. https://docs.deribit.com/v2/#deribit-api-v2-0-0
- Diamond S, Boyd S (2016) CVXPY: a python-embedded modeling language for convex optimization. J Mach Learn Res 17(83):1–5
- Duffie D (2010) Dynamic asset pricing theory. Princeton University Press,
- Duffie D, Pan J (1997) An overview of value at risk. J Derivat 4(3):7-49
- Farkas J (1902) Theorie der einfachen ungleichungen. J Fur diereineund Angewandte Math 124:1-27
- Fu A, Narasimhan B, Boyd S (2019) CVXR: an r package for disciplined convex optimization. J Statist Softw 1:371
- Fu A, Narasimhan B, Boyd S (2019) CVXR: An R package for disciplined convex optimization. In *Journal of Statistical Software*, Fu A, Narasimhan B, Boyd S (2019) CVXR: An R package for disciplined convex optimization. In *Journal of Statistical Software*
- Grant M, Boyd S (2008) Graph implementations for nonsmooth convex programs. In: recent advances in learning and control lecture notes in control and information sciences. Springer-Verlag Limited, p 95–110
- Grant M, Boyd S (2014) CVX: Matlab software for disciplined convex programming, version 2.1,
- Hull J (2006) Options, futures, and other derivatives. Pearson Prentice Hall,
- Jackwerth J (1996) Generalized binomial trees. J Derivat 5(2):7-17
- Jackwerth J (1999) Option-implied risk-neutral distributions and implied binomial trees: a literature review. J Derivat 7(2):66–82
- Jackwerth J (2000) Recovering risk aversion from option prices and realized returns. Rev Financ Stud 13(2):433–451
- Jackwerth J, Rubinstein M (1996) Recovering probability distributions from option prices. J Finance 51(5):1611–1631
- Melick W, Thomas C (1997) Recovering an asset's implied PDF from option prices: an application to crude oil during the gulf crisis. J Financ Quant Anal 32(1):91–115
- Merton R (1973) Theory of rational option pricing. Bell J Econom Manag Sci 65:141-183
- Rockafellar T, Uryasev S (2000) Optimization of conditional value-at-risk. J Risk 2:21-42
- Ross S (1973) Return, risk and arbitrage. In: Rodney L White (ed) Center for Financial Research, The Wharton School

Rubenstein M (1994) Implied binomial trees. J Finan 49(3):771-818

- Stutzer M (1996) A simple nonparametric approach to derivative security valuation. J Finan 51(5):1633– 1652
- Udell M, Mohan K, Zeng D, Hong J, Diamond S, Boyd S (2014) Convex optimization in Julia. Works High Perform Tech Comput Dynamic Lang,
- von Neumann J (1947) On a maximization problem. Manuscript, institute for advanced studies, Princeton University, Princeton, NJ, 8544,
- Wharton research data services: Option Metrics. https://wrds-www.wharton.upenn.edu/pages/about/datavendors/optionmetrics/

Publisher's Note Springer Nature remains neutral with regard to jurisdictional claims in published maps and institutional affiliations.

Springer Nature or its licensor (e.g. a society or other partner) holds exclusive rights to this article under a publishing agreement with the author(s) or other rightsholder(s); author self-archiving of the accepted manuscript version of this article is solely governed by the terms of such publishing agreement and applicable law.