
# February 19, 2019 Designing Beyond the Norm to Meet the Needs of All People



#### ENGR110/210 Perspectives in Assistive Technology



David L. Jaffe, MS Instructor



# Questions, Comments, Suggestions, or Concerns?







Please notify me of your comments, suggestions, and concerns so I can explain / address / correct them before the end-of-term course evaluation.


# Attendance Sheet, Evaluation Form, and Meet with Dave Signup

#### For all students:


- Attendance Sheet
- Meet with Dave signup

#### For everyone:

Class Session Evaluation Form



	Meet with Dave
After cla	outside Thornton 110 as in Thornton 120 sterson Building, Room 113
Date & Time	Enter Town Rame: & Specify 13 minute Sets Mon
Wednesday - Innuscy 18 <sup>th</sup>	
Merning - Bridden - III Mary	
Witereson - 1.00pm - 4.83pm	
Trunskey - January 19 <sup>th</sup>	
Marring - 8 3tlem - 11 30em	
Afferteen – Lare – J. Jöpes	
Before this - 3: Open - publish times	riegels
After class fore.	
Fridge Jonatry 25 <sup>th</sup>	











#### Upcoming class sessions

- ► Field Trip to the Magical Bridge Playground -Thu, Feb 21st
- Designing Exoskeletons and Prosthetic Limbs that Enhance Human Performance -Steven H. Collins, PhD - Tue, Feb 26<sup>th</sup>
- Assistive Technology Faire Thu, Feb 28<sup>th</sup>
- Film Screening Tue, Mar 5<sup>th</sup> Peterson Building
- Wheelchair Fabrication in Developing Countries
  - Ralf Hotchkiss Thu, Mar 7<sup>th</sup>




#### Week 10 class sessions

Student Team Project Final Presentations -Tue, Mar 12<sup>th</sup>

► Student team Project Demonstrations, Course Evaluations, and Celebration - Thu, Mar 14<sup>th</sup>







# Reminder - Work with Diligence

- ▶ Time is your team's most precious resource
- ▶ 3 weeks of class left to work on your projects





#### Mid-term Evaluation Comments



- Good comments, bad comments, how to evaluate?
- Conflicting comments on content and/or presentation
- There may be just one comment on an issue, either positive or negative
- Everyone has a different perspective, opinion, and level of understanding
- Not everyone is "right" due to emphasis, misunderstandings, and subjectivity
- Some evaluators may pick up on a detail, not on your major point, so emphasize major points on a separate slide
- Make you own honest judgment on comments that could be helpful
- Same goes for your mid-term report markup
- What do the scores mean with respect to your grade?



#### Pre-Lecture Discussion Topics



- 22 Ethical / Moral Dilemmas Related to Disability
- 22 In the News New Assistive Technology products and research
- 20 Assistive Robotics Robotic technology benefitting people with disabilities and older adults
- 15 Overview of Accessibility How this design feature relates to products, with many examples
- 15 Ten Commandments of Making Adam Savage's Maker Faire video
- 15 Video Theatre Watch and discuss videos of new products and prototypes
- 12 Vintage Assistive Technology Products and devices from the past
- 12 The Upside of Failure Learning from prototypes that didn't work
- 12 Who is Disabled? Making a determination with limited information
- 12 Innovative Marketing Metrics How we use words to measure and advertise
- 9 Famous people with disabilities Focus on TV characters

#### Thursday, February 21st

### Where Everyone Can Play!





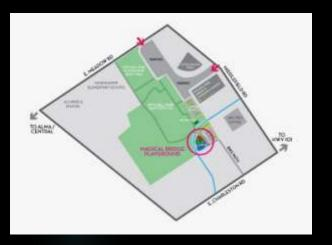


Field trip to Magical Bridge Playground

Olenka Villarreal & Jay Gluckman

















Field Trip to the Magical Bridge Playground

## Field Trip to Magical Bridge Playground



#### Passenger Signup Sheet Magical Bridge Playground Thursday, February 21st Departure Point and Time to be determined by Driver and Passengers 1. Dover's name, cell & email:

2. Driver's name, cell & email: Car make, model, color: Passengers:

Car make, model, color.

Passengers.

- Driver's name, cell & email: Car make, model, color: Passengers:
- Driver's name, cell & email: Car make, model, color: Passengers:
- 5. Driver's name, cell & email: Car make, model, color. Passengers:
- 5. Driver's name, cell & email: Car make, model, color:
- 7. Driver's name, cell & email: Car make, model, color, Passengers:

- 650/892-4464 davejaffe@stanford.edu Dave Jaffe Black Honda Civic Si 650/283-1721 1. Matteo Zallio
- Healey Montague-Alamin 650/245-8776 healeyma@stanford.edu Blue Subaru 408/300-3145 wilao18@stanford.edu 1. Winston Liao 657/267-1046 lizbethg@stanford.edu 2. Lizbeth Gomez
- 562/882-1001 meidesign.net@gmail.com Säver Mini-Cooper (back seat has minimal leg room) stellatu@stanford.edu
- 847/477-6349 1: Stella Tu Tulsi Desail 281/782-5435
- 972/743-9018 ibarrav@stanford.edu Vanessa Ibarra Black Ford Flex 2011 714/718-5797 Jessica Rivera
- irivera2@stanford.edu 2. Sheetal Ramsurrun 650/739-9260 sramsur2@stanford.edu Cell:
- 510/585-7108 ichsueh@stanford.edu Jessica Haueh Silver Toyota Camry 520/223-7662 lindsiej@stanford.edu Lindsie Jeffries 949/244-0008 kimjenny@stanford.edu
- 2. Jenny Kim Cell:
- supakkui@stanford.edu Kevin Supakkul 1. Arkira Chantaratananond 380/259-8764 arkira@stanford.edu Cell: 3. Name:
- 415/370-7672 Chloe Evans Black Jaguar 2009
  - 703/826-1000 1. Marissa Luna 2. Annie Vesey 650/796-2621 Andrea Benuet 832/278-7338 4. Axelie Talma 650/250-6626

chicee@stanford.edu mmluna@stanford.edu avesey18@stanford.edu abanuet@stanford.edu axelle@stanford.edu

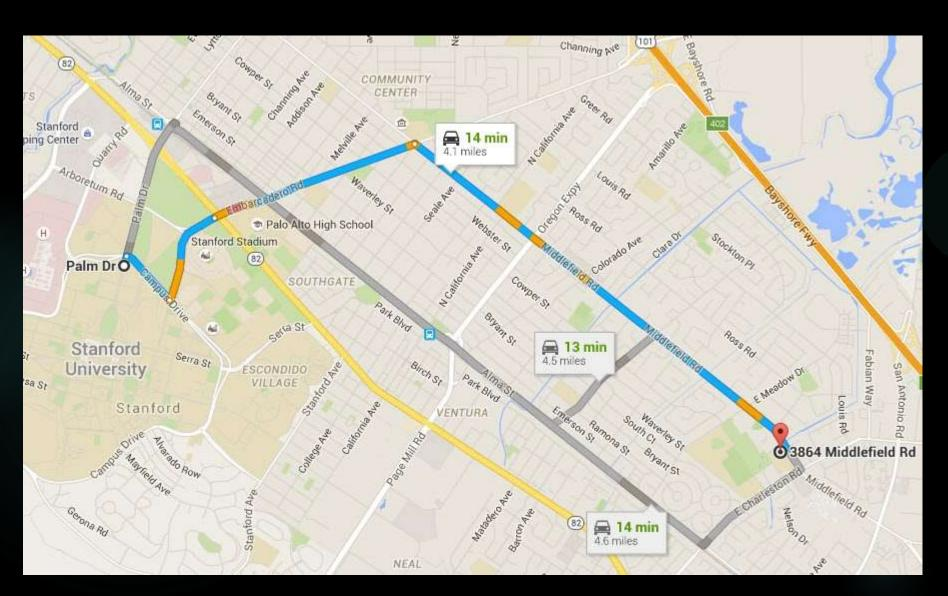
tuls@stanford.edu

Carpoolers: Use the same drivers and passengers as Field Trip to VA.

Drivers: Arrange your own pickup point time and location - coordinate with your passengers.

Passengers: Please connect with your driver to verify the pickup point time and location.

# Directions to Magical Bridge Playground



# Directions to Magical Bridge Playground

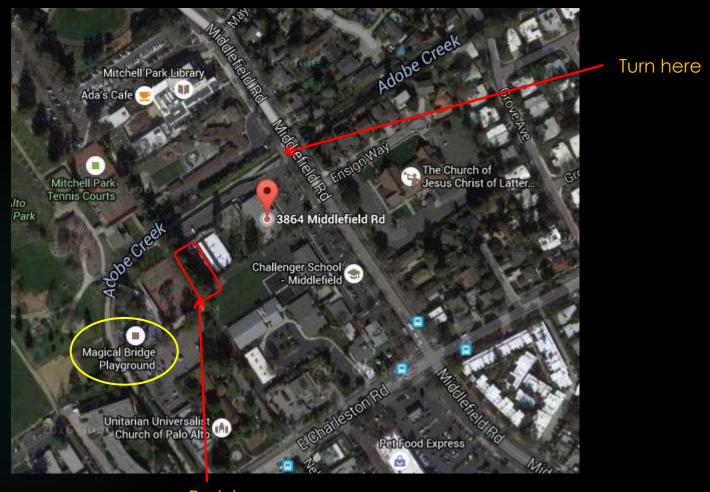


- Take Galvez St. toward El Camino Real
- 2. Cross El Camino Real becomes Embarcadero
- 3. Right turn onto Middlefield Rd.
- 4. Just <u>after</u> Mitchell Park Library and Adobe Creek and <u>before</u> Charleston, turn right into Abilities United at 3864 Middlefield. Park in the back by the tennis courts.
- 5. Proceed on foot around the tennis courts to the left to the Peery Circle Entry.



### Aerial Terrain View






Park here

#### Entrance off of Middlefield Rd





Notice change in pavement color

### Park near tennis courts

Park back here



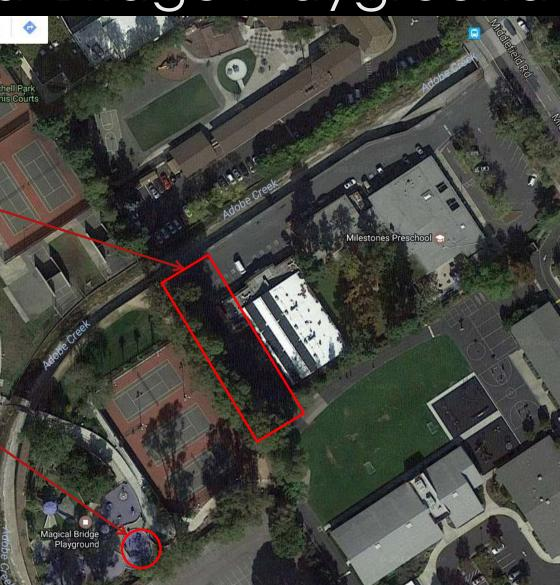


Turn here

Magical Bridge Playground

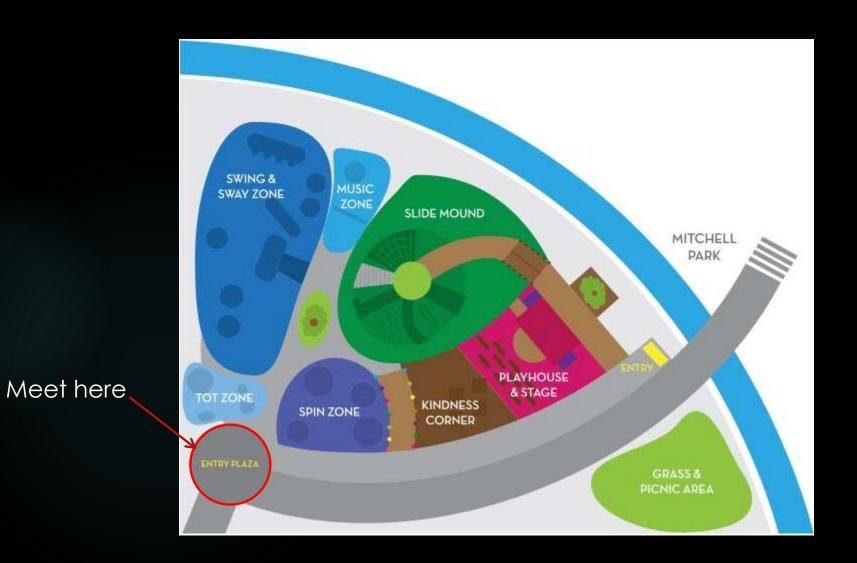
Park here

Meet here




# Meet at Entry Plaza





# Today





Designing Beyond the Norm to Meet the Needs of All People

Peter W. Axelson, MSME, ATP, RET

Beneficial Designs, Inc. - Director of Research & Development

#### After Class

Post-class dinner at Gott's Roadside in Town & Country Shopping Center - arrive around 6:30pm





#### Short Break







#### Break Activities






- Grab a cookie
- Stand up and stretch
- ▶ Take a bio-break
- ▶ Text message, web-surf, email
- ▶ Talk with classmates
- Reflect on what was presented in class









# Questions?





### Adjourn



class dismissed



# Laptops Galore





## Time for Questions?





# End the class



